2012 NEW STUDENT SURVEY



Troy University Office of Institutional Research, Planning, and Effectiveness

Table of Contents

Executive Summary	2
Student Satisfaction	4
Comparison	
A Culture of Reading	
Implications	8
Appendix 1: Satisfaction – Overall	10
Appendix 2: Satisfaction – Dothan	15
Appendix 3: Satisfaction – Montgomery	18
Appendix 4: Satisfaction – Phenix City	21
Appendix 5: Satisfaction – Troy	24
Appendix 6: Satisfaction – Global Campus	27
Appendix 7: Satisfaction – eTROY	30
Appendix 8: Satisfaction – Arts & Sciences	33
Appendix 9: Satisfaction – Business	36
Appendix 10: Satisfaction – Education	39
Appendix 11: Satisfaction – Communication & Fine Arts	42
Appendix 12: Satisfaction – Health & Human Service	45
Appendix 13: Satisfaction – Undergraduate Students	48
Appendix 14: Satisfaction – Graduate Students	51
Appendix 15: Satisfaction – Undergraduate First-Time Freshmen	54
Appendix 16: Satisfaction – Undergraduate Transfer Students	57
Appendix 17: Comparison – Campus Rankings	60
Appendix 18: Comparison – College Rankings	62
Appendix 19: Comparison – Male and Female	63
Appendix 20: Comparison – White, Black, and Other Minorities	65
Appendix 21: Comparison – Traditional and Non-Traditional	68
Appendix 22: Comparison – First Choice and Other Choices	70
Appendix 23: 2012 Overall Demographics and Frequencies	72
Appendix 24: 2012 New Student Survey Instrument	90

Troy University Fall 2012 Ne w Student Survey Report

Executive Summary

As an annual institutional effectiveness effort, the Office of Institutional Research, Planning, and Effectiveness (IRPE) conducted the New Student Survey in fall 2012. This was the eighth consecutive year that this survey has been conducted. The purpose of the survey was to identify the satisfaction of the fall 2012 new students with their experiences at Troy University and to determine how well the University served their needs as new students.

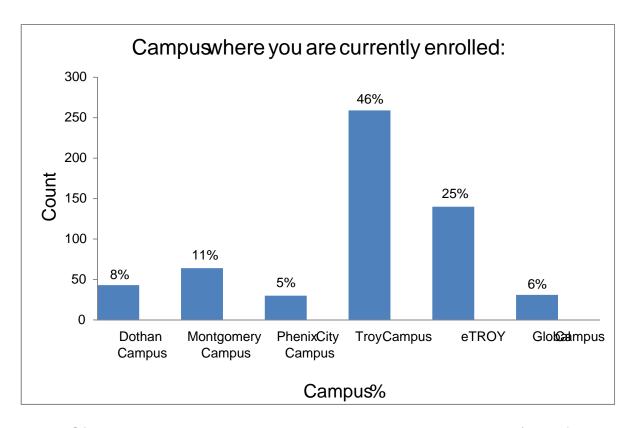
The New Student Survey was administered through an online survey program. The target population was the new students who enrolled at the University for the first time during the fall semester in 2012. On October 30, 2012 the online survey was distributed via email to the group of 3,520 students. After two follow up emails on November 15, 2012 and January 14, 2013, a total of 568 responses were received, representing a 16% response rate.

The descriptive method of data analysis was used to identify the areas with which students were most and least satisfied, based on campuses, colleges, and academic levels. Comparative analyses were also conducted to determine if significant differences existed in student satisfaction based on gender, ethnicity, age, and selection of Troy University as first choice. The major findings are reported in "Highlights of the Findings," and more detailed information, including frequencies of the responses, mean comparisons, demographic information and other related information can be found in the appendices.

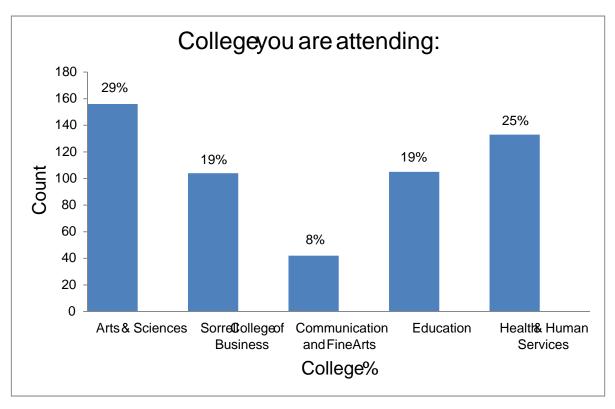
Highlights of the Findings

Demographic Information:

The majority of the respondents were female (76%), white (60%), and traditional students (24 years or younger) (56%). The 2012 Survey distribution is very similar to the 2011 distribution in that 46% of the respondents were from the Troy Campus, followed by eTROY students at 25%, then Montgomery Campus at 11%, Dothan Campus at 8%, Global Campus at 6%, and Phenix City Campus at 5%. Because the TROY campuses serve different types of students (Troy serves traditional students and other campuses serve predominantly non-traditional students), the generalization of survey findings should be made with caution.



Of all the respondents, 76% were undergraduate students (36% first-time freshmen, 38% transfer students, and 2% transient students) and 18% were graduate students (14% new graduate students, 3% transfer, and 1% transient). The remaining students selected "other." Overall, 29% were Arts & Sciences students, 25% were Health and Human Services students, 19% were business majors, 19% were College of Education students, and 8% were Communication and Fine Arts students.



College Choice and reason for choosing Troy University:

Of all the new students who responded to the survey, 65% selected Troy University as first choice when applying for college admission and 23% had Troy University as their second choice. The most common reasons why new students selected Troy University were Location (56%), Affordability (50%), and Academic Reputation (43%). Other common reasons included Flexibility of Schedule (41%) and Academic Programs (40%).

Four of the top five items were parallel in the order of their ranking from the prior year, except for "TROY personnel are knowledgeable and helpful." This item moved up in rank from number six

Furthermore, the agreeability/satisfaction means for students grouped by ethnicity of black, white, and other minorities were significantly different (See Appendix 20), for 6 of the 29 items (listed in order of largest differences):

- x The University offers a variety of majors at my location
- x Sufficient financial aid options are available.
- x On-campus bookstore hours are convenient for students.
- x I am receiving a quality education at Troy University.
- x The online registration pocess is user-friendly.
- x Class information provided prior to enrollment was helpful.

Additionally, the agreeability/satisfaction means for non-traditional students (aged 25 or older) and traditional students (under age 25) were significantly different (See Appendix 21) on two items with non-traditional students more satisfied with the bill received from the University being easily understood and traditional students more satisfied with student organizations available for participation.

The agreeability/satisfaction means for students who selected Troy University as their first choice were significantly different than the means of students who did not select Troy as their first choice (See Appendix 22) for 21 of the 29 items (listed below in order of largest differences):

- x I would recommend Troy University to afriend who is planning to go to college.
- x The classes I attend are well organized and well taught.
- x Students seldom get the "run around" when seeking information.
- x Faculty care about students as individuals.
- x Troy University has a good reputation in my community.
- x I feel I can talk to faculty about my academic concerns.
- x Academic advising is adequate.
- x Campus housing met my expectations upon arriving to campus.
- x Class information provided prior to enrollment was helpful.
- x I am receiving a quality education at Troy University.
- x The printed Schedule of Classes is informative and easy to follow.
- x Classes are offered at convenient times.
- x TROY personnel are knowledgeable and helpful.
- x The University offers a variety of majors at my location.
- x Purchasing textbooks through Troy Virtual BookStore is convenient.
- x I feel that the campus isa safe and secure environment.
- x On-campus bookstore hours are convenient for students.
- x Sufficient financial aid options are available.
- x The online Schedule of Classes is informative and easy to follow.
- x The bill that I received from the University was easily understood.
- x The semester/term formatat my location accommodates my learning.

<u>Learning about Troy University</u>: 40% of the new students indicated that they initially learned about Troy University through "Word of Mouth" (Question 13) and 59% learned about the registration dates and times via "Internet" (Question 14). (See Appendix 23)

<u>Best way to advertise Troy University</u>: 41% of the new students thought that "Word of Mouth" was the best way to advertise Troy University and 38% indicated that the best way was through "Internet" (Question 15). (See Appendix 23)

New Student Description of Troy University:

61% of the new students would describe Troy University to a friend as "Convenient," 49% considered the University to be "Friendly," 49% thought it was a "Good Value for the price," and 46% considered it to be "student-centered". (Question16). (See Appendix 23)

A Culture of Reading:

Troy University is committed to fostering a culture of reading among its students. The Quality Enhancement Plan (QEP) of Troy University focuses on strengthening student literacy and learning by setting high expectations for reading and by supporting new initiatives that will enable students to become better readers. Detailed results of these questions (18-25) are presented in Appendix 22.

Frequency of reading (Q18): When asked about their general frequency of reading, most students (52%) reported that "I don't have much time to read for pleasure, but I like to when I get the chance." However, 24% of students reported, "I read constantly for my own personal satisfaction, and I love it." 20% of new students reported that "I only read what I am supposed to for school." Only 3% of new students reported that "I basically don't read books much at all."

Reason for reading (Q19): The most frequently reported reason for reading (34.53%) was "because I have to for school," followed closely by (33.96%) "just for the pleasure of it." Reading for the sake of learning was important as 23% of survey respondents reported that they read "to learn new things on my own." Less than 9% reported that they read for the following reasons: "I don't really read much" (4.6%), "because I get bored and have nothing else to do" (3.4%), and "because my parents encourage me to read." (0.6%)

Reading ability (Q20): Almost all (98%) of new students reported that their reading level is Average (30%), Above Average (40%) or Advanced (28%). Less than two percent of new students reported that their reading ability is Below Average (1.9%) and 3 individual students rated their reading level as Poor.

Reading materials (Q21): New students were asked what types of reading materials they read. The five most common responses were: Books assigned for class (83%), Books I read outside of class for pleasure (63%), Online websites or webzines (54%), Newspapers (53%), and Cereal boxes, instructional pamphlets and

other product packaging (43%). The five types of resources which the lowest percentage of new students reported reading were: Magazines about video games (9%), Comic books or graphic novels (11%), Computer manuals or other electronic equipment manuals (16%), Sports magazines (17%), and Self-help literature (19%).

Volume of reading (Q22): New students were asked "Not including school assignments, how much do you read?" "Under one book per month" was reported by 33% and "one book per month" by 26%. Higher volumes of reading were reported by a select group of new students, with 20% reading "2-3 books per month" and 10% reading four or more books per month. A small minority of new students (11%) reported that outside of school assignments they do not read at all.

Preferred genre (Q23): New students were asked to report what types of books they like to read for pleasure. The five most common answers were: True stories (45%), Romance (44%), Adventure (42%), Mystery (40%), and Fantasy (32%). The five least favored types were: Sports (12%), Factual books, like a book about dinosaurs or space (13%), Books about hobbies or collecting (16%), Horror (17%), and How-to books (17%).

Characters (Q24):

Academic programs, services, and administration	2012	2011	2010	2009	2008	Agree*	Neutral	Disagree*	Ν
I am receiving a quality education at Troy University.	1	1	1	1	1	89.5%	6.2%	4.3%	515
The semester/term format accommodates my learning.	2	4	2	3	3	88.5%	8.2%	3.3%	515
TROY personnel are knowledgeable and helpful.	3	6	7	7	5	87.2%	5.1%	7.7%	530
I would recommend Troy University to a friend who is planning to go to college	4	3	3	2	2	87.2%	7.0%	5.8%	514
Troy University has a good reputation in my community.	5	2	4	4	8	85.8%	8.8%	5.4%	500

The University offers a variety of majors at my location.

Total respon	ndents	= 568
--------------	--------	-------

understood.

					Strongly				Strongly			
Academic programs, services, and administration	2012	2011	2010	2009	Agree	Agree	Neutral	Disagree	Disagree	N/A	Ν	
I would recommend Troy University to a friend who is	1	1	1	2	49.7%	35.0%	6.8%	2.3%	3.4%	2.8%	529	
planning to go to college.												
I am receiving a quality education at Troy University.	2	2	2	1	46.4%	40.9%	6.1%	1.7%	2.5%	2.5%	528	
I feel I can talk to faculty about my academic concerns.	3	6	8	10	44.4%	38.2%	9.2%	4.0%	3.8%	0.4%	531	
TROY personnel are knowledgeable and helpful.	4	5	7	7	42.2%	44.8%	5.1%	4.7%	3.0%	0.2%	531	
Troy University has a good reputation in my community.	5	3	4	4	41.7%	39.6%	8.3%	2.5%	2.7%	5.3%	528	
Faculty care about students as individuals.	6	7	13	8	40.9%	42.6%	9.6%	3.6%	3.0%	0.4%	531	
The University offers a variety of majors at my location.	7	10	12	14	40.7%	39.4%	8.0%	4.0%	3.0%	4.9%	528	
The semester/term format at my location accommodates	8	4	3	3	39.4%	47.8%	8.0%	1.0%	2.3%	1.5%	523	
my learning.												
Sufficient financial aid options are available.	9	8	6	16	39.1%	35.5%	11.2%	4.9%	3.8%	5.5%	529	
Registration dates, times, and procedures were made clear	10	13	9	6	37.7%	40.0%	10.4%	5.7%	5.1%	1.1%	530	
to me prior to enrollment.												
The classes I attend are well organized and well taught.	11	14	14	9	35.9%	39.5%	12.2%	6.8%	3.4%	2.1%	526	
Academic advising is adequate.	12	11	20	18	35.3%	39.6%	11.7%	5.5%	5.3%	2.6%	530	
The tuition payment plan is beneficial for students.	13	17	15	15	35.1%	32.6%	13.4%	2.8%	3.6%	12.5%	530	
Classes are offered at convenient times.	14	12	5	5	34.9%	42.3%	9.3%	5.9%	3.8%	3.8%	527	
The printed Schedule of Classes is informative and easy to	15	9	11	12	33.6%	41.4%	8.8%	3.6%	2.1%	10.5%	524	
follow.												
The online registration process is user-friendly.	16	18	21	19	32.4%	34.7%	14.6%	5.5%	4.0%	8.9%	528	
Class drop/add procedures are appropriate.	17	19	19	17	32.1%	41.2%	13.3%	1.5%	2.5%	9.5%	527	
The bill that I received from the University was easily												

Appendix 1A. 2012 New Student Perceptions about Troy University - Overall Ranked by Frequency of Strongly Agree

Total respondents = 568	Rankings										
					Strongly				Strongly		
Academic programs, services, and administration	2012	2011	2010	2009	Agree	Agree	Neutral	Disagree	Disagree	N/A	N
I feel that the campus is a safe and secure environment.	21	21	17	N/A	29.3%	32.3%	14.3%	2.5%	2.3%	19.4%	526
Purchasing textbooks through TROY Virtual	22	24	16	22	28.2%	31.4%	15.2%	2.7%	4.0%	18.6%	528
BookStore is convenient.											
Student organizations are available for my participation.	23	22	24	25	28.1%	33.7%	14.6%	3.4%	2.9%	17.3%	526
On-campus bookstore hours are convenient for students.	24	25	25	23	27.0%	34.8%	12.5%	4.0%	3.0%	18.6%	526
The on-site registration process is user-friendly.	25	23	22	20	26.6%	29.4%	17.5%	4.4%	2.7%	19.5%	527
Tutorial services are sufficient. Students seldom get the "run around" when seeking information.	26	27	26	24	25.2%	29.4%	20.1%	1.5%	3.0%	20.8%	528

Academic programs, services, and												
administration	FA12	FA11	FA10	FA09	FA08	Diff	FA12	FA11	FA10	FA09	FA08	Diff
I am receiving a quality education at Troy	89.5%	85.7%	84.3%	86.7%	82.5%	7.0%	4.3%	6.7%	7.2%	6.2%	5.0%	-0.7%
University.												
The semester/term format accommodates my	88.5%	80.8%	84.0%	83.9%	80.2%	8.3%	3.3%	7.8%	6.5%	6.6%	5.5%	-2.2%
learning.												
TROY personnel are knowledgeable and helpful.					76.9%				12.7%			-3.8%
I would recommend Troy University to a friend who	87.2%	82.6%	82.3%	85.3%	80.3%	6.9%	5.8%	9.1%	10.9%	8.2%	7.8%	-2.0%
is planning to go to college.												

Appendix 1.1. New Student Perceptions about Troy University - Overall Comparison Five Year Trend from Fall 2008 through Fall 2012

			Ag	ree			Disagree							
Academic programs, services, and														
administration	FA12	FA11	FA10	FA09	FA08	Diff	FA12	FA11	FA10	FA09	FA08	Diff		
On-campus bookstore hours are convenient for students.	75.9%	71.0%	69.1%	69.4%	42.0%	33.9%	8.6%	10.8%	10.5%	9.9%	6.0%	2.6%		
The online Schedule of Classes is informative and easy to follow.	74.7%	74.0%	76.4%	79.1%	70.7%	4.0%	9.1%	11.9%	9.8%	9.1%	8.3%	0.8%		
Student organizations are available for my participation.	74.7%	68.2%	66.3%	63.1%	37.7%	37.0%	7.6%	13.3%	10.5%	11.0%	7.0%	0.6%		
The online registration process is user-friendly.	73.6%	68.1%	70.9%	72.5%	61.8%	11.8%	10.4%	17.1%	14.7%	13.0%	10.9%	-0.5%		
Purchasing textbooks through Virtual BookStore is convenient.	73.3%	63.9%	70.3%	70.2%	56.9%	16.4%	8.1%	12.8%	9.7%	11.5%	8.5%	-0.4%		
Class information provided prior to enrollment was helpful.	70.6%	68.6%	68.6%	74.2%	67.6%	3.0%	11.5%	16.0%	15.1%	12.6%	16.0%	-4.5%		
The on-site registration process is user-friendly.	69.6%	67.5%	68.4%	74.4%	54.2%	15.4%	8.7%	14.1%	13.2%	10.2%	7.6%	1.1%		
Tutorial services are sufficient.	68.9%	63.2%	65.0%	64.1%	40.2%	28.7%	5.7%	12.7%	9.9%	9.3%	6.5%	-0.8%		
Student recreational opportunities and facilities have met my expectations.	65.9%	61.2%	58.7%	N/A	N/A	7.2%	8.3%	15.3%	10.2%	N/A	N/A	-1.9%		
Students seldom get the "run around" when seeking information.	57.0%	53.5%	56.9%	59.8%	53.4%	3.6%	22.7%	27.4%	27.7%	22.8%	24.9%	-2.2%		
Campus housing met my expectations upon arriving to campus.	52.7%	44.9%	41.5%	40.2%	N/A	12.5%	13.1%	22.3%	15.9%	16.6%	N/A	-3.5%		

^{*} Notes: Agree = Agree + Strongly Agree; Disagree = Disagree + Strongly Disagree (in 2009 Neutral values were handled differently.)

Data sorted descending by level of agreement.

N/A responses and missing values were not included in the analysis.

Appendix 2.1. New Student Perceptions about Troy University - Dothan Campus
Five Year Trend from Fall 2008 through Fall 2012

			Ag	ree			Disgaree							
Academic programs, services, and														
administration	FA12	FA11	FA10	FA09	FA08	Diff	FA12	FA11	FA10	FA09	FA08	Diff		
On-campus bookstore hours are convenient for students.	72.5%	67.6%	77.3%	86.2%	67.8%	4.7%	17.5%	5.9%	13.3%	3.3%	6.7%	10.8%		
The online Schedule of Classes is informative and easy to follow.	72.2%	70.6%	72.0%	77.1%	56.7%	15.5%	5.6%	14.7%	10.7%	5.5%	11.1%	-5.5%		
Classes are offered at convenient times.	70.7%	54.1%	65.4%	72.2%	66.7%	4.0%	14.6%	18.9%	21.8%	10.3%	13.3%	1.3%		
The on-site registration process is user-friendly.	68.4%	80.0%	75.9%	85.0%	54.4%	14.0%	7.9%	8.6%	15.2%	8.0%	14.4%	-6.5%		
Purchasing textbooks through TROY Virtual	63.6%	44.0%	62.3%	61.8%	41.1%	22.5%	6.1%	12.0%	11.5%	10.5%	6.7%	-0.6%		
BookStore is convenient.														
Student organizations are available for my participation.	63.4%	62.5%	69.1%	72.5%	45.6%	17.8%	4.9%	15.6%	8.8%	4.4%	8.9%	-4.0%		
Tutorial services are sufficient.	62.1%	57.7%	62.1%	65.4%	31.1%	31.0%	0.0%	7.7%	20.7%	6.4%	11.1%	-11.1%		
The online registration process is user-friendly.	61.3%	67.7%	64.8%	70.9%	43.3%	18.0%	3.2%	9.7%	18.3%	7.6%	11.1%	-7.9%		
Student recreational opportunities and facilities	58.1%	50.0%	65.3%	N/A	N/A	-7.2%	3.2%	25.0%	8.2%	N/A	N/A	-5.0%		
Students seldom get the "run around" when seeking information.	46.3%	65.8%	59.7%	70.4%	57.8%	-11.5%	26.8%	15.8%	29.9%	13.6%	23.3%	3.5%		
Campus housing met my expectations upon arriving to campus.	41.2%	36.4%	39.4%	35.5%	N/A	5.7%	0.0%	27.3%	12.1%	9.7%	N/A	-9.7%		

^{*} Notes: Agree = Agree + Strongly Agree; Disagree = Disagree + Strongly Disagree (in 2009 Neutral values were handled differently.)

Data sorted descending by level of agreement.

N/A responses and missing values were not included in the analysis.

Appendix 3. 2012 New Student Perceptions about Troy University - Montgomery Campu s
Ranked by Agreement Level

The second of th		R	anking	js		_			
Academic programs, services, and administration	2012 201	1 201	10 20	09 200	08	Agree*	Neutral	Disagree*	N
Troy University has a good reputation in my community.	1	1	1	1	1	96.6%	1.7%	1.7%	60
I would recommend Troy University to a friend who is planning to go to college.	. 2	3	4	2	4	93.1%	3.4%	3.4%	58
I am receiving a quality education at Troy University.	3	2	9	5	2	91.5%	5.1%	3.4%	57
The tuition payment plan is beneficial for students.	4	22	11	7	16	87.7%	12.3%	0.0%	59
The printed Schedule of Classes is informative and easy to follow.	5	7	2	3	5	87.5%	12.5%	0.0%	56
The bill that I received from the University was easily understood.	6	11	8	9	N/A	87.5%	8.9%	3.6%	57
Class information provided prior to enrollment was helpful.	7	17	18	21	18	86.7%	8.3%	5.0%	58
Sufficient financial aid options are available.	8	21	12	12	14	86.2%	10.3%	3.4%	58
Classes are offered at convenient times.	9	13	6	6	6	86.0%	1.8%	12.3%	57
The semester/term format at my location accommodates my learning.	10	9	3	4	3	86.0%	12.3%	1.8%	59
The University offers a variety of majors at my location.	11	6	13	10	8	85.7%	7.1%	7.1%	56
I feel that the campus is a safe and secure environment	12	5	7	N/A	N/A	85.7%	12.5%	1.8%	60
Faculty care about students as individuals.	13	14	14	18	10	85.0%	8.3%	6.7%	44
Reg. dates, times, and procedures were made clear to me prior to enrollment.	14	12	20	11	15	83.1%	11.9%	5.1%	57
The online Schedule of Classes is informative and easy to follow.	15	8	19	14	19	82.1%	14.3%	3.6%	50
TROY personnel are knowledgeable and helpful.	16	19	10	13	9	81.7%	11.7%	6.7%	56
I feel I can talk to faculty about my academic concerns.	17	15	5	17	11	81.7%	11.7%	6.7%	35
On-campus bookstore hours are convenient for students.	18	4	16	8	13	80.8%	19.2%	0.0%	57
The classes I attend are well organized and well taught.	19	18	21	15	7	80.7%	7.0%	12.3%	54
Class drop/add procedures are appropriate.	20	16	17	19		79.6%	18.5%	1.9%	57
The online registration process is user-friendly.	21	10	24	22	23	77.8%	13.0%	9.3%	51
Academic advising is adequate.	22	20	15	20	12	77.2%	12.3%	10.5%	56
The on-site registration process is user-friendly.	23	23	22	16	17	72.7%	18.2%	9.1%	50
Purchasing textbooks through TROY Virtual BookStore is convenient.	24	25	25	23	22	70.0%	26.0%	4.0%	55
Student organizations are available for my participation.	25	24	23	24	21	66.7%	25.5%	7.8%	54
Tutorial services are sufficient.	26	26	26	25	24	64.0%	32.0%	4.0%	56
Student recreational opportunities and facilities have met my expectations.	27	27	28	N/A	N/A	59.1%	36.4%	4.5%	60
Students seldom get the "run around" when seeking information.	28	28	27	26	20	57.9%	17.5%	24.6%	52
Campus housing met my expectations upon arriving to campus.	29	29	29	27	N/A	48.6%	51.4%	0.0%	60

^{*} Notes: Agree = Agree + Strongly Agree; Disagree = Disagree + Strongly Disagree N/A responses and missing values were not included in the analysis.

Appendix 3.1. New Student Perceptions about Troy University - Montgomery Campus Five Year Trend from Fall 2008 through Fall 2012

			Agı	ree					Disa	gree		
Academic programs, services, and												
administration	FA12	FA11		FA09	FA08	Diff	FA12	FA11	FA10	FA09	FA08	Diff
Troy University has a good reputation in my	96.6%	86.0%	82.6%	85.4%	81.8%	14.8%	1.7%	8.8%	11.3%	6.6%	8.4%	-6.7%
community.	00.40/	00.00/	70 7 0/	05.00/	77.0 0/	45 50/	0.40/	40.00/	44.00/	0.00/	0.00/	0.40/
I would recommend TROY to a friend				85.2%					11.9%	9.9%	9.8%	-6.4%
I am receiving a quality education at Troy University.	91.5%	84.5%	76.5%	83.6%	80.4%	11.1%	3.4%	8.6%	7.6%	8.2%	8.4%	-5.0%
The tuition payment plan is beneficial for students.	87.7%	70.9%	74.5%	80.0%	68.5%	19.2%	0.0%	14.5%	6.6%	8.8%	9.1%	-9.1%
The printed Schedule of Classes is informative and easy to follow.	87.5%	77.6%	82.1%	84.8%	75.5%	12.0%	0.0%	12.1%	6.8%	9.7%	9.1%	-9.1%
The bill that I received from the University was easily understood.	87.5%	75.4%	77.3%	78.5%	N/A	9.0%	3.6%	14.0%	10.9%	7.7%	N/A	-4.1%
Class information provided prior to enrollment was helpful.	86.7%	73.3%	70.0%	66.0%	65.0%	21.7%	5.0%	10.0%	13.3%	16.0%	18.9%	-13.9%
Sufficient financial aid options are available.	86.2%	72.4%	73.5%	76.5%	70.6%	15.6%	3.4%	17.2%	12.8%	11.0%	12.6%	-9.2%
Classes are offered at convenient times.	86.0%	75.4%	78.1%	81.4%	74.8%	11.2%	12.3%	17.5%	8.8%	10.7%	12.6%	-0.3%
The semester/term format accommodates my learning.	86.0%	76.8%	80.5%	84.6%	80.4%	5.6%	1.8%	8.9%	11.0%	6.3%	7.7%	-5.9%
The University offers a variety of majors at my location.	85.7%	79.3%	73.1%	78.1%	74.1%	11.6%	7.1%	8.6%	9.2%	11.6%	11.2%	-4.1%
I feel that the campus is a safe and secure environment.	85.7%	80.7%	78.0%	N/A	N/A	7.7%	1.8%	10.5%	10.1%	N/A	N/A	-8.3%
Faculty care about students as individuals.	85.0%	75.0%	72.8%	70.7%	76.2%	8.8%	6.7%	18.3%	11.2%	12.9%	9.8%	-3.1%
Reg. dates, times, and procedures were made clear to me.	83.1%	75.4%	67.8%	78.0%	69.2%	13.9%	5.1%	12.3%	18.2%	14.9%	21.7%	-16.6%
The online Schedule of Classes is informative and easy to follow.	82.1%	77.4%	69.6%	72.5%	57.3%	24.8%	3.6%	11.3%	10.7%	12.5%	7.7%	-4.1%
TROY personnel are knowledgeable and helpful.	81.7%	72.9%	75.0%	76.2%	74.1%	7.6%	6.7%	15.3%	12.9%	12.2%	16.1%	-9.4%
I feel I can talk to faculty about my academic concerns.				71.0%		8.3%		15.3%		11.7%		-8.7%
On-campus bookstore hours are convenient for students.	80.8%	82.5%	70.4%	79.3%	72.0%	8.8%	0.0%	10.5%	12.0%	11.1%	8.4%	-8.4%

Appendix 3.1. New Student Perceptions about Troy University - Montgomery Campus Five Year Trend from Fall 2008 through Fall 2012

·			Agı	ree					Disa	gree		
Academic programs, services, and												
administration	FA12	FA11	FA10	FA09	FA08	Diff	FA12	FA11	FA10	FA09	FA08	Diff
The classes I attend are well organized and well taught.	80.7%	73.2%	65.8%	72.0%	74.8%	5.9%	12.3%	17.9%	14.5%	12.6%	13.3%	-1.0%
Class drop/add procedures are appropriate.	79.6%	74.5%	70.1%	70.3%	64.3%	15.3%	1.9%	17.6%	8.4%	8.6%	9.1%	-7.2%
The online registration process is user-friendly.	77.8%	75.5%	62.7%	63.2%	49.7%	28.1%	9.3%	14.3%	17.3%	13.2%	9.8%	-0.5%
Academic advising is adequate.	77.2%	72.9%	72.1%	66.0%	72.7%	4.5%	10.5%	11.9%	14.8%	19.7%	12.6%	-2.1%

Appendix 4. 2012 New Student Perceptions about Troy University - Phenix City Campus Ranked by Agreement Level

		R	anking	ıs		_			
Academic programs, services, and administration	2012 201	11 201	10 20	09 200)8	Agree*	Neutral	Disagree*	N
The semester/term format at my location accommodates my learning.	1	7	3	3	6	96.0%	0.0%	4.0%	25
I am receiving a quality education at Troy University.	2	8	5	2	3	88.5%	7.7%	3.8%	26
I would recommend Troy to a friend who is planning to go to college.	3	4	4	6	2	88.5%	3.8%	7.7%	26
TROY personnel are knowledgeable and helpful.	4	2	18	4	5	85.2%	0.0%	14.8%	27
Faculty care about students as individuals.	5	3	9	9	7	85.2%	3.7%	11.1%	27
I feel I can talk to faculty about my academic concerns.	6	5	16	14	11	85.2%	0.0%	14.8%	27
Troy University has a good reputation in my community.	7	1	1	1	4	84.6%	11.5%	3.8%	26
Academic advising is adequate.	8	12	13	16	14	84.0%	4.0%	12.0%	25
The classes I attend are well organized and well taught.	9	10	11	13	8	84.0%	4.0%	12.0%	25
I feel that the campus is a safe and secure environment	10	6	10	N/A	N/A	83.3%	4.2%	12.5%	24
The bill that I received from the University was easily understood.	11	14	6	11	N/A	82.6%	8.7%	8.7%	23
The printed Schedule of Classes is informative and easy to follow.	12	16	8	7	9	80.0%	4.0%	16.0%	25
Class information provided prior to enrollment was helpful.	13	17	27	20	18	77.8%	7.4%	14.8%	27
Reg. dates, times, and procedures were made clear to me prior to enrollment.	14	11	20	15	10	77.8%	11.1%	11.1%	27
The University offers a variety of majors at my location.	15	15	19	21	15	76.0%	16.0%	8.0%	25
Class drop/add procedures are appropriate.	16	20	14	12	20	75.0%	12.5%	12.5%	24
Sufficient financial aid options are available.	17	18	17	17	17	74.1%	7.4%	18.5%	27
The tuition payment plan is beneficial for students.	18	21	12	5	12	73.9%	13.0%	13.0%	23
Purchasing textbooks through TROY Virtual BookStore is convenient.	19	24	22	24	23	73.3%	0.0%	26.7%	15
Classes are offered at convenient times.	20	9	2	8	1	73.1%	7.7%	19.2%	26
Tutorial services are sufficient.	21	27	24	25	24	71.4%	14.3%	14.3%	14
The on-site registration process is user-friendly.	22	19	21	10	13	70.8%	12.5%	16.7%	24
On-campus bookstore hours are convenient for students.	23	22	7	19	21	69.6%	17.4%	13.0%	23
Students seldom get the "run around" when seeking information.	24	13	26	22	19	65.4%	15.4%	19.2%	26
The online registration process is user-friendly.	25	29	23	23	22	64.0%	20.0%	16.0%	25
Campus housing met my expectations upon arriving to campus.	26	28	29	27	N/A	62.5%	25.0%	12.5%	8
Student organizations are available for my participation.	27	26	25	26	25	55.0%	20.0%	25.0%	20
Student recreational opportunities and facilities have met my expectations	28	23	28	N/A	N/A	54.5%	18.2%	27.3%	11
The online Schedule of Classes is informative and easy to follow.	29	25	15	18	16	54.2%	12.5%	33.3%	24

^{*} Notes: Agree = Agree + Strongly Agree; Disagree = Disagree + Strongly Disagree N/A responses and missing values were not included in the analysis.

Five Year Trend from Fall 2008 through Fall 2012

Academic programs, services, and												
administration	FA12	FA11	FA10	FA09	FA08	Diff	FA12	FA11	FA10	FA09	FA08	Diff
The semester/term format accommodates my learning.	96.0%	80.8%	83.3%	83.5%	81.8%	14.2%	4.0%	7.7%	7.6%	11.8%	5.2%	-1.2%
I am receiving a quality education at Troy University.	88.5%	77.8%	81.5%	84.7%	83.1%	5.4%	3.8%	3.7%	6.2%	8.2%	3.9%	-0.1%
I would recommend TROY to a friend	88.5%	85.2%	82.1%	81.9%	83.1%	5.4%	7.7%	3.7%	10.4%	10.8%	5.2%	2.5%
TROY personnel are knowledgeable and helpful.		88.9%				2.1%			13.2%			5.7%
Faculty care about students as individuals.		88.9%					11.1%		10.6%			2.0%
I feel I can talk to faculty about my academic concerns.	85.2%	85.2%	76.1%	73.5%	76.6%	8.6%	14.8%	11.1%	9.0%	14.5%	7.8%	7.0%
Troy University has a good reputation in my community.	84.6%	92.6%	86.6%	87.1%	83.1%	1.5%	3.8%	7.4%	6.0%	7.1%	3.9%	-0.1%
Academic advising is adequate.	84.0%	70.4%	77.3%	72.6%	70.1%	13.9%	12.0%	14.8%	15.2%	13.1%	10.4%	1.6%
The classes I attend are well organized and well	84.0%	77.8%	77.6%	75.9%	79.2%	4.8%	12.0%	7.4%	11.9%	11.5%	7.8%	4.2%
taught.												
I feel that the campus is a safe and secure environment	83.3%	84.6%	78.1%	N/A	N/A	5.2%	12.5%	3.8%	9.4%	N/A	N/A	3.1%
The bill that I received from the University was easily understood.	82.6%	69.6%	80.0%	76.5%	N/A	6.1%	8.7%	13.0%	11.7%	11.1%	N/A	-2.4%
I feel that the campus is a safe and secure environment.	80.0%	69.2%	79.4%	81.4%	77.9%	2.1%	16.0%	11.5%	7.4%	11.6%	5.2%	10.8%
Class information provided prior to enrollment was helpful.	77.8%	63.0%	58.8%	67.4%	61.0%	16.8%	14.8%	18.5%	23.5%	22.1%	13.0%	1.8%
Reg. dates, times, and procedures were made clear to me.	77.8%	74.1%	69.1%	73.3%	77.9%	-0.1%	11.1%	7.4%	19.1%	14.0%	11.7%	-0.6%
The University offers a variety of majors at my location.	76.0%	69.2%	71.6%	66.3%	37.5%	38.5%	8.0%	15.4%	17.9%	16.9%	10.4%	-2.4%
Class drop/add procedures are appropriate. Sufficient financial aid options are available. The tuition payment plan is beneficial for students.	74.1%	60.0% 63.0% 60.0%	75.4%	70.7%		13.1%	12.5% 18.5% 13.0%	4.0% 11.1% 8.0%			10.4% 11.7% 5.2%	2.1% 6.8% 7.8%
Sufficient financial aid options are available.	74.1%	63.0%	75.4%	70.7%	61.0%	13.1%	18.5%	11.1%	15.4%	15.9%	11.7%	6.

Appendix 4.1. New Student Perceptions about Troy University - Phenix City Campus Five Year Trend from Fall 2008 through Fall 2012

			Ag	ree					Disa	gree		
Academic programs, services, and												
administration	FA12	FA11	FA10	FA09	FA08	Diff	FA12	FA11	FA10	FA09	FA08	Diff
Purchasing textbooks through Virtual BookStore is convenient.	73.3%	57.1%	66.7%	56.9%	35.1%	38.2%	26.7%	19.0%	7.4%	21.5%	7.8%	18.9%
Classes are offered at convenient times.	73.1%	77.8%	85.3%	80.7%	87.0%	-13.9%	19.2%	7.4%	5.9%	10.2%	3.9%	15.3%
Tutorial services are sufficient.	71.4%	50.0%	64.4%	50.0%	29.9%	41.5%	14.3%	22.7%	0.0%	17.3%	6.5%	7.8%
The on-site registration process is user-friendly.	70.8%	60.9%	67.7%	78.0%	72.7%	-1.9%	16.7%	13.0%	21.0%	13.4%	3.9%	12.8%
On-campus bookstore hours are convenient for students.	69.6%	58.3%	79.7%	67.5%	49.4%	20.2%	13.0%	12.5%	5.1%	14.3%	11.7%	1.3%
Students seldom get the "run around" when seeking information.	65.4%	70.4%	60.3%	66.3%	61.0%	4.4%	19.2%	11.1%	27.9%	23.3%	22.1%	-2.9%
The online registration process is user-friendly.	64.0%	48.0%	66.1%	62.1%	39.0%	25.0%	16.0%	20.0%	12.5%	15.5%	9.1%	6.9%
Campus housing met my expectations upon arriving to campus.	62.5%	50.0%	48.0%	34.5%	N/A	28.0%	12.5%	8.3%	4.0%	13.8%	N/A	-1.3%
Student organizations are available for my participation.	55.0%	50.0%	63.6%	49.1%	29.9%	25.1%	25.0%	27.3%	9.1%	18.2%	5.2%	19.8%
Student recreational opportunities and facilities have met my expectations	54.5%	57.9%	55.0%	N/A	N/A	-0.5%	27.3%	15.8%	7.5%	N/A	N/A	19.8%
The online Schedule of Classes is informative and easy to follow.	54.2%	51.9%	77.0%	68.1%	62.3%	-8.1%	33.3%	37.0%	8.2%	13.9%	9.1%	24.2%

^{*} Notes: Agree = Agree + Strongly Agree; Disagree = Disagree + Strongly Disagree (in 2009 Neutral values were handled differently.)

Data sorted descending by level of agreement.

N/A responses and missing values were not included in the analysis.

Academic programs, services, and administration

2012 2011 2010 2009 2008 Agree* Neu/TID Disaree

Appendix 5.1. New Student Perceptions about Troy University - Troy Campus Five Year Trend from Fall 2008 through Fall 2012

			Agr	ee					Disa	gree		
Academic programs, services, and												
administration	FA12	FA11	FA10	FA09	FA08	Diff	FA12	FA11	FA10	FA09	FA08	Diff
I am receiving a quality education at Troy	90.0%	84.2%	87.4%	88.4%	87.9%	2.1%	4.4%	10.1%	4.6%	3.5%	2.9%	1.5%
University.												
The University offers a variety of majors at my	89.6%	81.7%	87.2%	85.4%	79.6%	10.0%	4.3%	10.0%	5.0%	5.8%	6.8%	-2.5%
location.												
The semester/term format at my location	89.1%	77.9%	84.5%	81.0%	83.6%	5.5%	3.0%	10.4%	3.5%	5.3%	2.9%	0.1%
accommodates my learning.												
I would recommend TROY to a friend	88.6%	74.8%		85.1%		6.5%	5.9%	13.0%	9.6%	6.1%	6.4%	-0.5%
Student organizations are available for my	86.8%	79.2%	80.3%	80.3%	76.4%	10.4%	5.3%	9.8%	6.4%	6.2%	3.9%	1.4%
participation.												
The printed Schedule of Classes is informative and	86.6%	77.4%	85.3%	84.0%	78.6%	8.0%	5.6%	12.1%	6.0%	6.1%	6.1%	-0.5%
easy to follow.	00.070	, 0	00.070	0 70	. 0.0,0	0.070	0.070	,	0.070	0,0	0,0	0.070
TROY personnel are knowledgeable and helpful.	85.7%	81.1%	81.5%	85.6%	81.4%	4.3%	6.5%	12.9%	9.1%	6.1%	5.7%	0.8%
Troy University has a good reputation in my	85.5%	80.4%		84.7%		4.4%	7.0%		7.3%	5.4%	3.6%	3.4%
community.												
Faculty care about students as individuals.	82.6%	77.6%	77.7%	79.5%	80.0%	2.6%	5.1%	11.4%	7.3%	5.9%	6.4%	-1.3%
Class drop/add procedures are appropriate.	81.9%	71.6%	73.2%	71.2%	58.9%	23.0%	4.6%	12.9%	6.9%	9.2%	7.5%	-2.9%
I feel I can talk to faculty about my academic	81.8%	75.0%	76.9%	78.8%	76.1%	5.7%	8.1%	12.7%	6.5%	5.7%	7.1%	1.0%
concerns.												
I feel that the campus is a safe and secure	81.0%	76.1%	73.5%	75.6%	72.9%	8.1%	9.3%	13.2%	11.1%	11.5%	8.2%	1.1%
environment.												
Academic advising is adequate.	78.8%	66.7%	71.4%	73.7%	67.1%	11.7%	8.2%	18.9%	13.1%	7.4%	11.8%	-3.6%
Classes are offered at convenient times.	77.7%	76.8%	75.8%	80.3%	78.6%	-0.9%	11.6%	12.4%	9.4%	8.3%	6.8%	4.8%
Sufficient financial aid options are available.	76.7%	72.2%	71.9%	71.7%	63.6%	13.1%	11.0%	15.3%	10.8%	11.3%	11.1%	-0.1%
The bill that I received from the University was	76.3%	68.9%	72.9%	72.2%	N/A	4.1%	7.8%	19.9%	8.8%	11.3%	N/A	-3.5%
easily understood.												
Tutorial services are sufficient.	76.2%	68.8%	67.6%	72.0%	57.9%	18.3%	5.9%	13.5%	9.7%	4.8%	4.6%	1.3%
Reg. dates, times, and procedures were made	75.6%	62.0%	72.8%	79.0%	70.0%	5.6%	13.2%	26.4%	14.9%	10.1%	13.2%	0.0%
clear to me												
I feel that the campus is a safe and secure	75.2%	72.6%	82.7%	N/A	N/A	-7.5%	7.4%	11.7%	8.2%	N/A	N/A	-0.8%
environment												

Appendix 5.1. New Student Perceptions about Troy University - Troy Campus Five Year Trend from Fall 2008 through Fall 2012

7 ctal 100ps/140/110 200			Ag	ree					Disa	agree		
Academic programs, services, and	1											
administration	FA12	FA11	FA10	FA09	FA08	Diff	FA12	FA11	FA10	FA09	FA08	Diff
The classes I attend are well organized and well												
taught.												

Academic programs, services, and administration	2012	2011	2010	2009	200	8	Agree*	Neutral	Disagree*	Ν
I would recommend Troy University to a friend who is planning to go to colleg	e. 1	1	3	4	2	3	96.6%	0.0%	3.4%	29
The semester/term format at my location accommodates my learning.	2	2	8	5	6	2	96.4%	0.0%	3.6%	28
I am receiving a quality education at Troy University.	3	3	2	1	1	8	93.1%	3.4%	3.4%	29
Troy University has a good reputation in my community.	4	4	9	11	4	12	92.9%	7.1%	0.0%	28
The printed Schedule of Classes is informative and easy to follow.	5	5	7	6	5	10	92.0%	8.0%	0.0%	25
TROY personnel are knowledgeable and helpful.		6	5	2	7	5	90.3%	3.2%	6.5%	31
Faculty care about students as individuals.	7	7	4	10	8	4	90.3%	6.5%	3.2%	31
I feel I can talk to faculty about my academic concerns.	3	3	15	9	10	6	90.0%	6.7%	3.3%	30
Reg. dates, times, and procedures were made clear to me prior to enrollment	i. 9	9	11	8	3	9	89.7%	6.9%	3.4%	29
The classes I attend are well organized and well taught.	1	0	13	7	11	7	86.7%	6.7%	6.7%	30
Classes are offered at convenient times.	1	1	14	3	9	1	86.2%	10.3%	3.4%	29
I feel that the campus is a safe and secure environment	1	2	19	13	N/A	N/A	85.7%	14.3%	0.0%	21
The online Schedule of Classes is informative and easy to follow.	1	3	12	21	17	14	85.2%	11.1%	3.7%	27
The on-site registration process is user-friendly.	1	4	6	20	14	15	84.2%	15.8%	0.0%	19
The online registration process is user-friendly.	1	5	17	19	20	20	83.3%	16.7%	0.0%	30
The bill that I received from the University was easily understood.	1	6	1	12	18	N/A	82.1%	14.3%	3.6%	28
Class drop/add procedures are appropriate.	1	7	10	14	13	21	81.5%	18.5%	0.0%	27
Academic advising is adequate.	1	8	18	17	19	13	79.3%	10.3%	10.3%	29
Class information provided prior to enrollment was helpful.	1	9	23	16	16	11	76.7%	20.0%	3.3%	30
Purchasing textbooks through TROY Virtual BookStore is convenient.	2	0	22	23	21	22	73.1%	15.4%	11.5%	26
Sufficient financial aid options are available.	2	:1	16	15	12	18	71.4%	17.9%	10.7%	28
Student organizations are available for my participation.	2	2	25	27	25	24	70.6%	17.6%	11.8%	17
The tuition payment plan is beneficial for students.	2	3	20	18	15	16	67.9%	17.9%	14.3%	28
Students seldom get the "run around" when seeking information.	2	4	21	22	22	17	65.5%	13.8%	20.7%	29
On-campus bookstore hours are convenient for students.	2	5	26	26	26	25	64.7%	23.5%	11.8%	17
Campus housing met my expectations upon arriving to campus.	2	6	29	29	27	N/A	63.6%	36.4%	0.0%	11

Appendix 6.1. New Student Perceptions about Troy University - Global Campus Five Year Trend from Fall 2008 through Fall 2012

Academic programs, services, and administration	·			Ag	ree					Disa	gree		
Nould recommend TROY to a friend 96.6% 94.5% 84.3% 85.6% 76.1% 20.5% 3.4% 0.0% 10.1% 8.6% 10.2% -6.8% 10.24% -4.3% 10.24% -4.3% 10.24% -4.3% 10.24% -4.3% 10.24% -4.3% 10.24% -4.3% 10.24% -4.3% 10.24% -4.3% 10.24% -4.3% 10.24% -4.3% 10.24% -4.3% 10.24% -4.3% 10.24% -4.3% 10.24% -4.3% 10.24% -4.3% 10.24% -4.3% 10.24% -4.3% 10.24% -4.3% 10.24% -4.3% 10.24% -4.3% 10.24% -4.3% 10.24% -4.3% 10.24% -4.3% 10.24% -4.3% 10.24% -4.3% 10.24% -4.3% 10.24% -4.3% 10.24% -4.3% 10.24% -4.3% 10.24% -4.3% 10.24% -4.3% 10.24% -4.3% 10.24% -4.3% 10.24% -4.3% 10.24% -4.3% 10.24% -4.3% 10.24% -4.3% 10.24% -4.3% 10.24% -4.3% 10.24% -4.3% 10.24% -4.3% 10.24% -4.3% 10.24% -4.3% 10.24% -4.3% 10.24% -4.3% 10.24% -4.3% 10.24% -4.3% 10.24% -4.3% 10.24% -4.3% 10.24% -4.3% 10.24% -4.3% 10.24% -4.3% 10.24% -4.3% 10.24% -4.3% 10.24% -4.3% 10.24% -4.3% 10.24% -4.3% 10.24% -4.3% 10.24% -4.3% 10.24% -4.3% 10.24% -4.3% 10.24% -4.3% 10.24% -4.3% 10.24% -4.3% 10.24% -4.3% 10.24% -4.3% 10.24% -4.3% 10.24% -4.3% 10.24% -4.3% 10.24% -4.3% 10.24% -4.3% 10.24% -4.3% 10.24% -4.3% 10.24% -4.3% 10.24% -4.3% 10.24% -4.3% 10.24% -4.2% 10.24% -4.2% 10.24% -4.2% 10.24% -4.2% 10.24% -4.2% 10.24% -4.2% 10.24% 10.24% -4.2% 10.24% 10.24% 10.24% -4.2% 10.24% 10.24% 10.24% 10.24% 10.24% 10.24% 10.24% 10.24% 10.24% 10.24% 10.24% 10.24% 10.24% 10.24% 10.24% 10.24% 10.24% 10.24% 10.24% 10.24% 10.24% 10.24% 10.24% 10.24% 10.24% 10.24% 10.24% 10.24% 10.24% 10.24% 10.24% 10.24% 10.24% 10.24% 10.24% 10.24% 10.24% 10.24% 10.24% 10.24% 10.24% 10.24% 10.24% 10.24% 10.24% 10.24% 10.24% 10.24% 10.24% 10.24% 10.24%	Academic programs, services, and												
The semester/term format accommodates my learning. Same learning. Sa													
learning. I am receiving a quality education at Troy University. Troy University has a good reputation in my community. Troy University has a good reputation in my community. The printed Schedule of Classes is informative and easy to follow. TROY personnel are knowledgeable and helpful. Faculty care about students as individuals. Faculty care about students as individual	I would recommend TROY to a friend	96.6%	94.5%	84.3%	85.6%	76.1%	20.5%	3.4%			8.6%	10.2%	-6.8%
I am receiving a quality education at Troy University. 1 8.6% 74.6% 18.5% 3.4% 0.0% 7.5% 7.7% 7.8% -4.4% University has a good reputation in my community. The printed Schedule of Classes is informative and easy to follow. TROY personnel are knowledgeable and helpful. Faculty care about students as individuals. Faculty care ab	The semester/term format accommodates my	96.4%	88.9%	83.8%	83.7%	78.0%	18.4%	3.6%	1.9%	6.3%	7.8%	7.9%	-4.3%
University. Troy University has a good reputation in my community. The printed Schedule of Classes is informative and easy to follow. TROY personnel are knowledgeable and helpful. Faculty care about students as individuals. Faculty care abo	•												
Troy University has a good reputation in my community. The printed Schedule of Classes is informative and easy to follow. TROY personnel are knowledgeable and helpful. Faculty care about students as individuals. If each lath to faculty about my academic concerns. Reg. dates, times, and procedures were made clear to me. The classes I attend are well organized and well taught. Classes are offered at convenient times. If eel that the campus is a safe and secure environment. The online Schedule of Classes is informative and easy to follow. September 19.2% 86.2% 85.2% 76.6% 81.8% 81.3% 81.3% 81.3% 81.3% 81.3% 81.3% 81.3% 81.3% 81.3% 81.3% 81.3% 81.3% 81.3% 81.3% 81.3% 81.3% 81.3% 81.3% 81.3% 81.3% 81.3% 81.3% 81.3% 81.3% 81.3% 81.3% 81.3% 81.3% 81.3% 81.3% 81.3% 81.3% 81.3% 81.3% 81.3% 81.3% 81.3% 81.3% 81.3% 81.3% 81.3% 81.3% 81.3% 81.3% 81.3% 81.3% 81.3% 81.3% 81.3% 81.3% 81.3% 81.3% 81.3% 81.3% 81.3% 81.3% 81.3% 81.3% 81.3% 81.3% 81.3% 81.3% 81.3% 81.3% 81.3% 81.3% 81.3% 81.3% 81.3% 81.3% 81.3% 81.3% 81.3% 81.3% 81.3% 81.3% 81.3% 81.3% 81.3% 81.3% 81.3% 81.3% 81.3% 81.3% 81.3% 81.3% 81.3% 81.3% 81.3% 81.3% 81.3% 81.3% 81.3% 81.3% 81.3% 81.3% 81.3% 81.3% 81.3% 81.3% 81.3% 81.3% 81.3% 81.3% 81.3% 81.3% 81.3% 81.3% 81.3% 81.3% 81.3% 81.3% 81.3% 81.3% 81.3% 81.3% 81.3% 81.3% 81.3% 81.3% 81.3% 81.3% 81.3% 81.3% 81.3% 81.3% 81.3% 81.3% 81.3% 81.3% 81.3% 81.3% 81.3% 81.3% 81.3% 81.3% 81.3% 81.3% 81.3% 81.3% 81.3% 81.3% 81.3% 81.3% 81.3% 81.3% 81.3% 81.3% 81.3% 81.3% 81.3% 81.3% 81.3% 81.3% 81.3% 81.3% 81.3% 81.3% 81.3% 81.3% 81.3% 81.3% 81.3% 81.3% 81.3% 81.3% 81.3% 81.3% 81.3% 81.3% 81.3% 81.3% 81.3% 81.3% 81.3% 81.3% 81.3% 81.3% 81.3% 81.3% 81.3% 81.3% 81.3% 81.3% 81.3% 81.3% 81.3% 81.3% 81.3% 81.3% 81.3% 81.3% 81.3% 81.3% 81.3% 81.3% 81.3% 81.3% 81.3% 81.3% 81.3% 81.3% 81.3% 81.3% 81.3% 81.3% 81.3% 81.3% 81.3% 81.3% 81.3% 81.3% 81.3% 81.3% 81.3% 81.3% 81.3% 81.3% 81.3% 81.3% 81.3% 81.3% 81.3% 81.3% 81.3% 81.3% 81.3% 81.3% 81.3% 81.3% 81.3% 81.3% 81.3% 81.3% 81.3% 81.3% 81.3% 81.3% 81.3% 81.3% 81.3% 81.3% 81.3% 81		93.1%	94.5%	87.4%	86.6%	74.6%	18.5%	3.4%	0.0%	7.5%	7.7%	7.8%	-4.4%
community. The printed Schedule of Classes is informative and easy to follow. TROY personnel are knowledgeable and helpful. Paculty care about students as individuals. 90.3% 91.2% 86.3% 83.7% 76.1% 14.2% 3.2% 18.6% 10.0% 10.6% 11.0% 13.2% -6.7% 14.2% 14.2% 14.2% 14.2% 14.2% 14.2% 14.2% 14.2% 14.2% 14.2% 14.2% 14.2% 14.2% 14.2% 14.2% 14.2% 14.2% 14.2% 14.2% 14.2% 14.2% 14.2% 14.2% 14.2% 14.2% 14.2% 14.2% 14.2% 14.2% 14.2% 14.2% 14.2% 14.2% 14.2% 14.2% 14.2% 14.2% 14.2% 14.2% 14.2% 14.2% 14.2% 14.2% 14.2% 14.2% 14.2% 14.2% 14.2% 14.2% 14.2% 14.2% 14.2% 14.2% 14.2% 14.2% 14.2% 14.2% 14.2% 14.2% 14.2% 14.2% 14.2% 14.2% 14.2% 14.2% 14.2% 14.2% 14.2% 14.2% 14.2% 14.2% 14.2% 14.2% 14.2% 14.2% 14.2% 14.2% 14.2% 14.2% 14.2% 14.2% 14.2% 14.2% 14.2% 14.2% 14.2% 14.2% 14.2% 14.2% 14.2% 14.2% 14.2% 14.2% 14.2% 14.2% 14.2% 14.2% 14.2% 14.2% 14.2% 14.2% 14.2% 14.2% 14.2% 14.2% 14.2% 14.2% 14.2% 14.2% 14.2% 14.2% 14.2% 14.2% 14.2% 14.2% 14.2% 14.2% 14.2% 14.2% 14.2% 14.2% 14.2% 14.2% 14.2% 14.2% 14.2% 14.2% 14.2% 14.2% 14.2% 14.2% 14.2% 14.2% 14.2% 14.2% 14.2% 14.2% 14.2% 14.2% 14.2% 14.2% 14.2% 14.2% 14.2% 14.2% 14.2% 14.2% 14.2% 14.2% 14.2% 14.2% 14.2% 14.2% 14.2% 14.2% 14.2% 14.2% 14.2% 14.2% 14.2% 14.2% 14.2% 14.2% 14.2% 14.2% 14.2% 14.2% 14.2% 14.2% 14.2% 14.2% 14.2% 14.2% 14.2% 14.2% 14.2% 14.2% 14.2% 14.2% 14.2% 14.2% 14.2% 14.2% 14.2% 14.2% 14.2% 14.2% 14.2% 14.2% 14.2% 14.2% 14.2% 14.2% 14.2% 14.2% 14.2% 14.2% 14.2% 14.2% 14.2% 14.2% 14.2% 14.2% 14.2% 14.2% 14.2% 14.2% 14.2% 14.2% 14.2% 14.2% 14.2% 14.2% 14.2% 14.2% 14.2% 14.2% 14.2% 14.2% 14.2% 14.2% 14.2% 14.2% 14.2% 14.2% 14.2% 14.2% 14.2% 14.2% 14.2% 14.2% 14.2% 14.2% 14.2% 14.2% 14.2% 14.2% 14.2% 14.2% 14.2% 14.2% 14.2% 14.2% 14.2% 14.2% 14.2% 14.2% 14.2% 14.2% 14.2% 14.2% 14.2% 14.2% 14.2% 14.2% 14.2% 14.2% 14.2% 14.2% 14.2% 14.2% 14.2% 14.2% 14.2% 14.2% 14.2% 14.2% 14.2% 14.2% 14.2% 14.2% 14.2% 14.2% 14.2% 14.2% 14.2% 14.2% 14.2% 14.2% 14.2% 14.2% 14.2% 14.2% 14.2% 14.2% 14.2% 14.2% 14.2% 14.2% 14.2% 14.2% 14.2% 14.2% 14.2% 14.2% 14.2% 14.2% 14.2% 14.2% 14.2%	•												
TROY personnel are knowledgeable and helpful. Faculty care about students as individuals. If eel I can talk to faculty about my academic concerns. Reg. dates, times, and procedures were made clear to me. The classes I attend are well organized and well taught. Classes are offered at convenient times. If eel that the campus is a safe and secure environment. The on-site registration process is user-friendly. The online registration process is user-friendly. The bill that I received from the University was easily understood. Class drop/add procedures are appropriate. Class information provided prior to enrollment was 89.7% 80.9% 89.1% 82.3% 83.9% 71.2% 71.2% 76.1% 14.2% 82.9% 76.1% 14.2% 13.9% 76.1% 14.2% 32.2% 18.9% 81.0% 76.1% 13.9% 76.1% 13.9% 76.1% 13.9% 76.1% 10.6% 6.7% 70.0% 9.0% 10.0% 16.6% 71.32% 76.1% 10.6% 6.7% 70.0% 9.0% 10.9% 9.8% 71.2% 78.6% 76.9% 78.6% 76.9% 76.1% 76.1% 70.0% 9.0% 10.9% 9.8% 70.1% 70.0% 10.0% 70.0% 70.0% 70.0% 70.0% 70.0% 70.0% 70.0% 70.0% 70.0% 70.0% 70.0% 70.0% 70.0% 70.0% 70.0% 70.0% 70.0% 70.0% 70.0% 70.0% 70.0% 70.0% 70.0% 70.0% 70.0% 70.0% 70.0% 70.0% 70.0% 70.0% 70.0% 70.0% 70.0% 70.0% 70.0% 70.0% 70.0% 70.0% 70.0% 70.0% 70.0% 70.0% 70.0% 70.0% 70.0% 70.0% 70.0% 70.0% 70.0% 70.0% 70.0% 70.0% 70.0% 70.0% 70.0% 70.0% 70.0% 70.0% 70.0% 70.0% 70.0% 70.0% 70.0% 70.0% 70.0% 70.0% 70.0% 70.0% 70.0% 70.0% 70.0% 70.0% 70.0% 70.0% 70.0% 70.0% 70.0% 70.0% 70.0% 70.0% 70.0% 70.0% 70.0% 70.0% 70.0% 70.0% 70.0% 70.0% 70.0% 70.0% 70.0% 70.0% 70.0% 70.0% 70.0% 70.0% 70.0% 70.0% 70.0% 70.0% 70.0% 70.0% 70.0% 70.0% 70.0% 70.0% 70.0% 70.0% 70.0% 70.0% 70.0% 70.0% 70.0% 70.0% 70.0% 70.0% 70.0% 70.0% 70.0% 70.0% 70.0% 70.0% 70.0% 70.0% 70.0% 70.0% 70.0% 70.0% 70.0% 70.0% 70.0% 70.0% 70.0% 70.0% 70.0% 70.0% 70.0% 70.0% 70.0% 70.0% 70.0% 70.0% 70.0% 70.0% 70.0% 70.0% 70.0% 70.0% 70.0% 70.0% 70.0% 70.0% 70.0% 70.0% 70.0% 70.0% 70.0% 70.0% 70.0% 70.0% 70.0% 70.0% 70.0% 70.0% 70.0% 70.0% 70.0% 70.0% 70.0% 70.0% 70.0% 70.0% 70.0% 70.0% 70.0% 70.0% 70.0% 70.0% 70.0% 70.0% 70.0% 70.0% 70.0% 70.0% 70.0%	, , , ,	92.9%	88.2%	79.4%	84.5%	68.8%	24.1%	0.0%	0.0%	7.5%	6.4%	9.8%	-9.8%
Easy to follow. TROY personnel are knowledgeable and helpful. Faculty care about students as individuals. 90.3% 91.2% 86.3% 83.7% 76.1% 14.2% 3.2% 1.8% 81.1% 9.2% 11.7% -8.5% 1 feel I can talk to faculty about my academic concerns. Reg. dates, times, and procedures were made clear to me. The classes I attend are well organized and well taught. Classes are offered at convenient times. 86.2% 83.9% 84.8% 81.3% 76.1% 10.6% 6.7% 7.0% 9.0% 10.9% 9.8% -3.1% 1.8% 11.9% 10.0% 10.6% 10.6% 10.6% 10.6% 10.6% 10.6% 10.6% 10.6% 10.6% 10.6% 10.6% 10.6% 10.6% 10.6% 10.6% 10.6% 10.6% 10.6% 10.6% 10.6% 10.6% 10.6% 10.6% 10.6% 10.6% 10.6% 10.6% 10.6% 10.6% 10.6% 10.6% 10.6% 10.6% 10.6% 10.6% 10.6% 10.6% 10.6% 10.6% 10.6% 10.6% 10.6% 10.6% 10.6% 10.6% 10.6% 10.6% 10.6% 10.6% 10.6% 10.6% 10.6% 10.6% 10.6% 10.6% 10.6% 10.6% 10.6% 10.6% 10.6% 10.6% 10.6% 10.6% 10.6% 10.6% 10.6% 10.6% 10.6% 10.6% 10.6% 10.6% 10.6% 10.6% 10.6% 10.6% 10.6% 10.6% 10.6% 10.6% 10.6% 10.6% 10.6% 10.6% 10.6% 10.6% 10.6% 10.6% 10.6% 10.6% 10.6% 10.6% 10.6% 10.6% 10.6% 10.6% 10.6% 10.6% 10.6% 10.6% 10.6% 10.6% 10.6% 10.6% 10.6% 10.6% 10.6% 10.6% 10.6% 10.6% 10.6% 10.6% 10.6% 10.6% 10.6% 10.6% 10.6% 10.6% 10.6% 10.6% 10.6% 10.6% 10.6% 10.6% 10.6% 10.6% 10.6% 10.6% 10.6% 10.6% 10.6% 10.6% 10.6% 10.6% 10.6% 10.6% 10.6% 10.6% 10.6% 10.6% 10.6% 10.6% 10.6% 10.6% 10.6% 10.6% 10.6% 10.6% 10.6% 10.6% 10.6% 10.6% 10.6% 10.6% 10.6% 10.6% 10.6% 10.6% 10.6% 10.6% 10.6% 10.6% 10.6% 10.6% 10.6% 10.6% 10.6% 10.6% 10.6% 10.6% 10.6% 10.6% 10.6% 10.6% 10.6% 10.6% 10.6% 10.6% 10.6% 10.6% 10.6% 10.6% 10.6% 10.6% 10.6% 10.6% 10.6% 10.6% 10.6% 10.6% 10.6% 10.6% 10.6% 10.6% 10.6% 10.6% 10.6% 10.6% 10.6% 10.6% 10.6% 10.6% 10.6% 10.6% 10.6% 10.6% 10.6% 10.6% 10.6% 10.6% 10.6% 10.6% 10.6% 10.6% 10.6% 10.6% 10.6% 10.6% 10.6% 10.6% 10.6% 10.6% 10.6% 10.6% 10.6% 10.6% 10.6% 10.6% 10.6% 10.6% 10.6% 10.6% 10.6% 10.6% 10.6% 10.6% 10.6% 10.6% 10.6% 10.6% 10.6% 10.6% 10.6% 10.6% 10.6% 10.6% 10.6% 10.6% 10.6% 10.6% 10.6% 10.6% 10.6% 10.6% 10.6% 10.6% 10.6% 10.6% 10.6% 10.6% 10.6% 10.6% 10.6	•												
TROY personnel are knowledgeable and helpful. Faculty care about students as individuals. 90.3% 91.2% 86.3% 83.7% 76.1% 14.2% 3.2% 1.8% 81.0% 92.0% 11.7% -8.5% 1 feel I can talk to faculty about my academic concerns. Reg. dates, times, and procedures were made clear to me. The classes I attend are well organized and well taught. Classes are offered at convenient times. 86.2% 83.9% 84.8% 81.3% 80.5% 1 feel that the campus is a safe and secure environment. The online Schedule of Classes is informative and easy to follow. The on-site registration process is user-friendly. The bill that I received from the University was easily understood. Class drop/add procedures are appropriate. 81.5% 80.9% 76.9% 79.2% 69.3% 76.9% R.9% 60.3% 10.3% 8.9% 10.9% 7.8% 7.8% 7.8% 76.9% R.9% R.9% 80.8% 80.8% 75.6% 79.2% 69.3% 7.4% 8.9% 8.9% 10.9% 7.8% 7.8% 7.8% 7.9% 10.9% 7.3% 7.8% 7.8% 7.9% 10.9% 7.3% 7.9% 7.9% 10.9% 7.3% 7.9% 7.9% 10.9% 7.3% 7.9% 7.9% 10.9% 7.3% 7.9% 7.9% 10.9% 7.3% 7.9% 7.9% 10.9% 7.3% 7.9% 7.9% 7.9% 7.9% 7.9% 7.9% 7.9% 7.9	·	92.0%	89.1%	82.3%	83.9%	71.2%	20.8%	0.0%	9.1%	8.2%	7.7%	6.8%	-6.8%
Faculty care about students as individuals. I feel I can talk to faculty about my academic concerns. Reg. dates, times, and procedures were made clear to me. The classes I attend are well organized and well taught. Classes are offered at convenient times. I feel that the campus is a safe and secure environment. The online Schedule of Classes is informative and easy to follow. The on-site registration process is user-friendly. The bill that I received from the University was easily understood. Class drop/add procedures are appropriate. 81.5% 86.0% 83.9% 80.8% 81.3% 76.1% 14.2% 13.9% 10.9% 10.0% 16.6% 13.2% 16.5% 13.0% 10.0% 10.0% 10.0% 16.6% 13.2% 10.0% 10.0% 10.0% 10.0% 10.0% 10.0% 10.0% 10.0% 10.0% 10.0% 10.0% 10.0% 10.0% 10.0% 10.0% 10.0% 10.0% 10.0% 10.0% 10.0% 10.0% 10.0% 10.0% 10.0% 10.0% 10.0% 10.0% 10.0% 10.0% 10.0% 10.0% 10.0% 10.0% 10.0% 10.0% 10.0% 10.0% 10.0% 10.0% 10.0% 10.0% 10.0% 10.0% 10.0% 10.0% 10.0% 10.0% 10.0% 10.0% 10.0% 10.0% 10.0% 10.0% 10.0% 10.0% 10.0% 10.0% 10.0% 10.0% 10.0% 10.0% 10.0% 10.0% 10.0% 10.0% 10.0% 10.0% 10.0% 10.0% 10.0% 10.0% 10.0% 10.0% 10.0% 10.0% 10.0% 10.0% 10.0% 10.0% 10.0% 10.0% 10.0% 10.0% 10.0% 10.0% 10.0% 10.0% 10.0% 10.0% 10.0% 10.0% 10.0% 10.0% 10.0% 10.0% 10.0% 10.0% 10.0% 10.0% 10.0% 10.0% 10.0% 10.0% 10.0% 10.0% 10.0% 10.0% 10.0% 10.0% 10.0% 10.0% 10.0% 10.0% 10.0% 10.0% 10.0% 10.0% 10.0% 10.0% 10.0% 10.0% 10.0% 10.0% 10.0% 10.0% 10.0% 10.0% 10.0% 10.0% 10.0% 10.0% 10.0% 10.0% 10.0% 10.0% 10.0% 10.0% 10.0% 10.0% 10.0% 10.0% 10.0% 10.0% 10.0% 10.0% 10.0% 10.0% 10.0% 10.0% 10.0% 10.0% 10.0% 10.0% 10.0% 10.0% 10.0% 10.0% 10.0% 10.0% 10.0% 10.0% 10.0% 10.0% 10.0% 10.0% 10.0% 10.0% 10.0% 10.0% 10.0% 10.0% 10.0% 10.0% 10.0% 10.0% 10.0% 10.0% 10.0% 10.0% 10.0% 10.0% 10.0% 10.0% 10.0% 10.0% 10.0% 10.0% 10.0% 10.0% 10.0% 10.0% 10.0% 10.0% 10.0% 10.0% 10.0% 10.0% 10.0% 10.0% 10.0% 10.0% 10.0% 10.0% 10.0% 10.0% 10.0% 10.0% 10.0% 10.0% 10.0% 10.0% 10.0% 10.0% 10.0% 10.0% 10.0% 10.0% 10.0% 10.0% 10.0% 10.0% 10.0% 10.0% 10.0% 10.0% 10.0% 10.0% 10.0% 10.0% 10.0% 1	easy to follow.												
Faculty care about students as individuals. I feel I can talk to faculty about my academic concerns. Reg. dates, times, and procedures were made clear to me. The classes I attend are well organized and well taught. Classes are offered at convenient times. I feel that the campus is a safe and secure environment. The online Schedule of Classes is informative and easy to follow. The on-site registration process is user-friendly. The bill that I received from the University was easily understood. Class drop/add procedures are appropriate. 81.5% 86.0% 83.9% 80.8% 81.3% 76.1% 14.2% 13.9% 10.9% 10.0% 16.6% 13.2% 16.5% 13.0% 10.0% 10.0% 10.0% 16.6% 13.2% 10.0% 10.0% 10.0% 10.0% 10.0% 10.0% 10.0% 10.0% 10.0% 10.0% 10.0% 10.0% 10.0% 10.0% 10.0% 10.0% 10.0% 10.0% 10.0% 10.0% 10.0% 10.0% 10.0% 10.0% 10.0% 10.0% 10.0% 10.0% 10.0% 10.0% 10.0% 10.0% 10.0% 10.0% 10.0% 10.0% 10.0% 10.0% 10.0% 10.0% 10.0% 10.0% 10.0% 10.0% 10.0% 10.0% 10.0% 10.0% 10.0% 10.0% 10.0% 10.0% 10.0% 10.0% 10.0% 10.0% 10.0% 10.0% 10.0% 10.0% 10.0% 10.0% 10.0% 10.0% 10.0% 10.0% 10.0% 10.0% 10.0% 10.0% 10.0% 10.0% 10.0% 10.0% 10.0% 10.0% 10.0% 10.0% 10.0% 10.0% 10.0% 10.0% 10.0% 10.0% 10.0% 10.0% 10.0% 10.0% 10.0% 10.0% 10.0% 10.0% 10.0% 10.0% 10.0% 10.0% 10.0% 10.0% 10.0% 10.0% 10.0% 10.0% 10.0% 10.0% 10.0% 10.0% 10.0% 10.0% 10.0% 10.0% 10.0% 10.0% 10.0% 10.0% 10.0% 10.0% 10.0% 10.0% 10.0% 10.0% 10.0% 10.0% 10.0% 10.0% 10.0% 10.0% 10.0% 10.0% 10.0% 10.0% 10.0% 10.0% 10.0% 10.0% 10.0% 10.0% 10.0% 10.0% 10.0% 10.0% 10.0% 10.0% 10.0% 10.0% 10.0% 10.0% 10.0% 10.0% 10.0% 10.0% 10.0% 10.0% 10.0% 10.0% 10.0% 10.0% 10.0% 10.0% 10.0% 10.0% 10.0% 10.0% 10.0% 10.0% 10.0% 10.0% 10.0% 10.0% 10.0% 10.0% 10.0% 10.0% 10.0% 10.0% 10.0% 10.0% 10.0% 10.0% 10.0% 10.0% 10.0% 10.0% 10.0% 10.0% 10.0% 10.0% 10.0% 10.0% 10.0% 10.0% 10.0% 10.0% 10.0% 10.0% 10.0% 10.0% 10.0% 10.0% 10.0% 10.0% 10.0% 10.0% 10.0% 10.0% 10.0% 10.0% 10.0% 10.0% 10.0% 10.0% 10.0% 10.0% 10.0% 10.0% 10.0% 10.0% 10.0% 10.0% 10.0% 10.0% 10.0% 10.0% 10.0% 10.0% 10.0% 10.0% 10.0% 10.0% 10.0% 10.0% 1													
Feel I can talk to faculty about my academic concerns. 20.0% 83.9% 80.8% 81.3% 76.1% 13.9% 3.3% 5.4% 10.9% 9.3% 9.8% -6.5% 13.2% 16.5% 16.5% 16.5% 16.5% 16.5% 16.5% 16.5% 16.5% 16.5% 16.5% 16.5% 16.5% 16.5% 16.5% 16.5% 16.5% 16.5% 16.5% 16.5% 16.5% 16.5% 16.5% 16.5% 16.5% 16.5% 16.5% 16.5% 16.5% 16.5% 16.5% 16.5% 16.5% 16.5% 16.5% 16.5% 16.5% 16.5% 16.5% 16.5% 16.5% 16.5% 16.5% 16.5% 16.5% 16.5% 16.5% 16.5% 16.5% 16.5% 16.5% 16.5% 16.5% 16.5% 16.5% 16.5% 16.5% 16.5% 16.5% 16.5% 16.5% 16.5% 16.5% 16.5% 16.5% 16.5% 16.5% 16.5% 16.5% 16.5% 16.5% 16.5% 16.5% 16.5% 16.5% 16.5% 16.5% 16.5% 16.5% 16.5% 16.5% 16.5% 16.5% 16.5% 16.5% 16.5% 16.5% 16.5% 16.5% 16.5% 16.5% 16.5% 16.5% 16.5% 16.5% 16.5% 16.5% 16.5% 16.5% 16.5% 16.5% 16.5% 16.5% 16.5% 16.5% 16.5% 16.5% 16.5% 16.5% 16.5% 16.5% 16.5% 16.5% 16.5% 16.5% 16.5% 16.5% 16.5% 16.5% 16.5% 16.5% 16.5% 16.5% 16.5% 16.5% 16.5% 16.5% 16.5% 16.5% 16.5% 16.5% 16.5% 16.5% 16.5% 16.5% 16.5% 16.5% 16.5% 16.5% 16.5% 16.5% 16.5% 16.5% 16.5% 16.5% 16.5% 16.5% 16.5% 16.5% 16.5% 16.5% 16.5% 16.5% 16.5% 16.5% 16.5% 16.5% 16.5% 16.5% 16.5% 16.5% 16.5% 16.5% 16.5% 16.5% 16.5% 16.5% 16.5% 16.5% 16.5% 16.5% 16.5% 16.5% 16.5% 16.5% 16.5% 16.5% 16.5% 16.5% 16.5% 16.5% 16.5% 16.5% 16.5% 16.5% 16.5% 16.5% 16.5% 16.5% 16.5% 16.5% 16.5% 16.5% 16.5% 16.5% 16.5% 16.5% 16.5% 16.5% 16.5% 16.5% 16.5% 16.5% 16.5% 16.5% 16.5% 16.5% 16.5% 16.5% 16.5% 16.5% 16.5% 16.5% 16.5% 16.5% 16.5% 16.5% 16.5% 16.5% 16.5% 16.5% 16.5% 16.5% 16.5% 16.5% 16.5% 16.5% 16.5% 16.5% 16.5% 16.5% 16.5% 16.5% 16.5% 16.5% 16.5% 16.5%	·												
concerns. Reg. dates, times, and procedures were made clear to me. The classes I attend are well organized and well taught. Classes are offered at convenient times. I feel that the campus is a safe and secure easy to follow. The online Schedule of Classes is informative and easy to follow. The online registration process is user-friendly. The online registration process is user-friendly. The bill that I received from the University was easily understood. Class drop/add procedures are appropriate. Academic advising is adequate. Reg. dates, times, and procedures were made 89.7% 86.0% 81.8% 85.4% 73.2% 16.5% 84.2% 82.1% 81.0% 76.1% 81.8% 85.4% 73.2% 85.4% 73.2% 16.5% 85.4% 73.2% 16.5% 85.4% 73.2% 10.6% 85.7% 76.1% 81.0% 76.1% 86.7% 7.0% 9.0% 10.9% 9.8% -3.1% 86.7% 78.6% 76.9% N/A N/A N/A 8.8% 87.7% 78.6% 76.9% N/A N/A 8.8% 88.9% 8.9% 10.9% 7.3% -3.9% 88.9% 10.9% 7.3% -3.9% 88.9% 10.9% 7.3% -3.9% 88.9% 10.9% 7.3% -3.9% 88.9% 10.9% 7.3% -3.9% 88.9% 10.9% 7.3% -3.9% 88.9% 10.9% 7.3% -3.9% 88.9% 10.9% 7.3% -3.9% 88.9% 10.9% 7.3% -3.9% 88.9% 10.9% 7.3% -3.9% 88.9% 10.9% 7.3% -3.9% 88.9% 10.9% 7.3% -3.9% 88.9% 10.9% 7.3% -3.9% 88.9% 10.9% 7.3% -3.9% 88.9% 10.9% 7.3% -3.9% 88.9% 10.9% 7.3% -3.9% 88.9% 10.9% 7.3% -3.9% 88.9% 10.9% 7.3% -3.9% 88.9% 10.9% 7.3% -3.9% 88.9% 10.9% 7.3% -3.9% 88.9% 10.9% 7.3% -3.9% 88.9% 10.9% 7.3% -3.9% 88.9% 10.9% 7.3% -3.9% 88.9% 10.9% 7.3% -3.9% 88.9% 10.9% 7.3% -3.9% 88.9% 10.9% 7.3% -3.9% 88.9% 10.9% 7.3% -3.9% 88.9% 10.9% 7.3% -3.9% 88.9% 10.9% 7.3% -3.9% 88.9% 10.9% 7.3% -3.9% 88.9% 10.9% 7.3% -3.9% 88.9% 10.9% 7.3% -3.9% 88.9% 10.9% 7.3% -3.9% 88.9% 10.9% 7.3% -3.9% 88.9% 10.9% 7.3% -3.9% 88.9% 10.9% 7.3% -3.9% 88.9% 10.9% 7.3% -3.9% 88.9% 10.9% 7.3% -3.9% 88.9% 10.9% 7.3% -3.9% 88.9% 10.9% 7.3% -3.9% 88.9% 10.9% 7.3% -3.9% 88.9% 10.9% 7.3% -3.9% 88.9% 10.9% 7.3% -3.9% 88.9% 10.9% 7.3% -3.9% 88.9% 10.9% 7.3% -3.9% 88.9% 10.9% 7.3% -3.9% 88.9% 10.9% 7.3% -3.9% 88.9% 10.9% 7.3% -3.9% 88.9% 10.9% 7.3% -3.9% 88.9% 10.9%	•												
Reg. dates, times, and procedures were made clear to me. The classes I attend are well organized and well taught. Classes are offered at convenient times. I feel that the campus is a safe and secure environment. The online Schedule of Classes is informative and easy to follow. The on-site registration process is user-friendly. The bill that I received from the University was easily understood. Class information provided prior to enrollment was 89.7% 86.0% 81.8% 85.4% 73.2% 16.5% 10.6% 6.7% 7.0% 9.0% 10.0% 16.6% -13.2% 10.6% 6.7% 7.0% 9.0% 10.9% 9.8% -3.1% 10.9% 10.9% 10.9% 10.9% 10.9% 10.9% 10.9% 10.9% 10.9% 10.9% 10.9% 10.9% 10.9% 10.9% 10.9% 10.9% 10.9% 10.9% 10.9% 10.9% 10.9% 10.9% 10.9% 10.9% 10.9% 10.9% 10.9% 10.9% 10.9% 10.9% 10.9% 10.9% 10.9% 10.9% 10.9% 10.9% 10.9% 10.9% 10.9% 10.9% 10.9% 10.9% 10.9% 10.9% 10.9% 10.9% 10.9% 10.9% 10.9% 10.9% 10.9% 10.9% 10.9% 10.9% 10.9% 10.9% 10.9% 10.9% 10.9% 10.9% 10.9% 10.9% 10.9% 10.9% 10.9% 10.9% 10.9% 10.9% 10.9% 10.9% 10.9% 10.9% 10.9% 10.9% 10.9% 10.9% 10.9% 10.9% 10.9% 10.9% 10.9% 10.9% 10.9% 10.9% 10.9% 10.9% 10.9% 10.9% 10.9% 10.9% 10.9% 10.9% 10.9% 10.9% 10.9% 10.9% 10.9% 10.9% 10.9% 10.9% 10.9% 10.9% 10.9% 10.9% 10.9% 10.9% 10.9% 10.9% 10.9% 10.9% 10.9% 10.9% 10.9% 10.9% 10.9% 10.9% 10.9% 10.9% 10.9% 10.9% 10.9% 10.9% 10.9% 10.9% 10.9% 10.9% 10.9% 10.9% 10.9% 10.9% 10.9% 10.9% 10.9% 10.9% 10.9% 10.9% 10.9% 10.9% 10.9% 10.9% 10.9% 10.9% 10.9% 10.9% 10.9% 10.9% 10.9% 10.9% 10.9% 10.9% 10.9% 10.9% 10.9% 10.9% 10.9% 10.9% 10.9% 10.9% 10.9% 10.9% 10.9% 10.9% 10.9% 10.9% 10.9% 10.9% 10.9% 10.9% 10.9% 10.9% 10.9% 10.9% 10.9% 10.9% 10.9% 10.9% 10.9% 10.9% 10.9% 10.9% 10.9% 10.9% 10.9% 10.9% 10.9% 10.9% 10.9% 10.9% 10.9% 10.9% 10.9% 10.9% 10.9% 10.9% 10.9% 10.9% 10.9% 10.9% 10.9% 10.9% 10.9% 10.9% 10.9% 10.9% 10.9% 10.9% 10.9% 10.9% 10.9% 10.9% 10.9% 10.9% 10.9% 10.9% 10.9% 10.9% 10.9% 10.9% 10.9% 10.9% 10.9% 10.9% 10.9% 10.9% 10.9% 10.9% 10.9% 10.9% 10.9% 10.9% 10.9% 10.9% 10.9% 10.9% 10.9% 10.9% 10.9% 10.9% 10.9% 10.9% 10.9% 10.9% 10.9% 10.9% 10.9% 10.9% 10		90.0%	83.9%	80.8%	81.3%	76.1%	13.9%	3.3%	5.4%	10.9%	9.3%	9.8%	-6.5%
clear to me. The classes I attend are well organized and well taught. Classes are offered at convenient times. I feel that the campus is a safe and secure environment. The online Schedule of Classes is user-friendly. The on-site registration process is user-friendly. The bill that I received from the University was easily understood. Class drop/add procedures are appropriate. Academic advising is adequate. The classes I attend are well organized and well 86.7% 84.2% 82.1% 81.0% 76.1% 10.6% 6.7% 7.0% 9.0% 10.9% 9.8% -3.1% 10.9% 10.9% 7.3% -3.9% 10.9% 7.3% -3.9% 10.9% 7.3% -3.9% 10.9% 7.3% -3.9% 10.9% 7.3% -3.9% 10.9% 7.3% -3.9% 10.9% 7.3% -3.9% 10.9% 7.3% -3.9% 10.9% 7.3% -3.9% 10.9% 7.3% -3.9% 10.9% 7.3% -3.9% 10.9% 7.3% -3.9% 10.9% 7.3% -3.9% 10.9% 7.3% -3.9% 10.9% 7.3% -3.9% 10.9% 7.3% -3.9% 10.9% 7.3% -3.9% 10.9% 7.3% -3.9% 10.9% 7.3% -3.9% 10.9% 7.3% -3.9% 10.9% 7.3% -3.9% 10.9% 7.3% -3.9% 10.9% 7.3% -3.9% 10.9% 7.3% -3.9% 10.9% 7.3% -3.9% 10.9% 7.3% -3.9% 10.9% 7.3% -3.9% 10.9% 7.3% -3.9% 10.9% 7.3% -3.9% 10.9% 7.3% -3.9% 10.9% 7.3% -3.9% 10.9% 7.3% -3.9% 10.9% 7.3% -3.9% 10.9% 7.3% -3.9% 10.9% 7.3% -3.9% 10.9% 7.3% -3.9% 10.9% 7.3% -3.9% 10.9% 7.3% -3.9% 10.9% 7.3% -3.9% 10.9% 7.3% -3.9% 10.9% 7.3% 10.9% 7.3% 10.9% 7.3% 10.9% 7.3% 10.9% 7.3% 10.9% 7.3% 10.9% 10.9% 7.3% 10.9% 10.9% 7.3% 10.9% 10.9% 7.3% 10.9% 10.9% 10.9% 7.3% 10.9% 10.9% 10.9% 10.9% 10.9% 10.9% 10.9% 10.9% 10.9% 10.9% 10.9% 10.9% 10.9% 10.9% 10.9% 10.9% 10.9% 10.9% 10.9% 10.9% 10.9% 10.9% 10.9% 10.9% 10.9% 10.9% 10.9% 10.9% 10.9% 10.9% 10.9% 10.9% 10.9% 10.9% 10.9% 10.9% 10.9% 10.9% 10.9% 10.9% 10.9% 10.9% 10.9% 10.9% 10.9% 10.9% 10.9% 10.9% 10.9% 10.9% 10.9% 10.9% 10.9% 10.9% 10.9% 10.9% 10.9% 10.9% 10.9% 10.9% 10.9% 10.9% 10.9% 10.9% 10.9% 10.9% 10.9% 10.9% 10.9% 10.9% 10.9% 10.9% 10.9% 10.9% 10.9% 10.9% 10.9% 10.9% 10.9% 10.9% 10.9% 10.9% 10.9% 10.9% 10.9% 10.9% 10.9% 10.9% 10.9% 10.9% 10.9% 10.9% 10.9% 10.9% 10.9% 10.9% 10.9% 10.9% 10.9% 10.9% 10.9% 10.9% 10.9% 10.9% 10.9% 10.9% 10.9% 10.9% 10.9% 10.9% 10.9% 10.9% 10.9% 10.9%				0.4.007	0 = 407		40 =0/	a 407	4.00/	44.00/	40.007	40.007	40.004
The classes I attend are well organized and well taught. Classes are offered at convenient times. I feel that the campus is a safe and secure Environment. The online Schedule of Classes is informative and easy to follow. The on-site registration process is user-friendly. The online registration process is user-friendly. The bill that I received from the University was easily understood. Class drop/add procedures are appropriate. Academic advising is adequate. The classes I attend are well organized and well taught. 86.7% 84.2% 82.1% 81.0% 76.1% 10.6% 5.7% 10.6% 80.5% 5.7% 10.6% 80.5% 5.7% 10.6% 10.9% 10.9% 10.9% 10.9% 10.9% 10.9% 10.9% 10.9% 10.9% 10.9% 10.9% 10.9% 10.9% 10.9% 10.9% 10.9% 10.9% 10.9% 10.9% 10.9% 10.9% 10.9% 10.9% 10.9% 10.9% 10.9% 10.9% 10.9% 10.9% 10.9% 10.9% 10.9% 10.9% 10.9% 10.9% 10.9% 10.9% 10.9% 10.9% 10.9% 10.9% 10.9% 10.9% 10.9% 10.9% 10.9% 10.9% 10.9% 10.9% 10.9% 10.9% 10.9% 10.9% 10.9% 10.9% 10.9% 10.9% 10.9% 10.9% 10.9% 10.9% 10.9% 10.9% 10.9% 10.9% 10.9% 10.9% 10.9% 10.9% 10.9% 10.9% 10.9% 10.9% 10.9% 10.9% 10.9% 10.9% 10.9% 10.9% 10.9% 10.9% 10.9% 10.9% 10.9% 10.9% 10.9% 10.9% 10.9% 10.9% 10.9% 10.9% 10.9% 10.9% 10.9% 10.9% 10.9% 10.9% 10.9% 10.9% 10.9% 10.9% 10.9% 10.9% 10.9% 10.9% 10.9% 10.9% 10.9% 10.9% 10.9% 10.9% 10.9% 10.9% 10.9% 10.9% 10.9% 10.9% 10.9% 10.9% 10.9% 10.9% 10.9% 10.9% 10.9% 10.9% 10.9% 10.9% 10.9% 10.9% 10.9% 10.9% 10.9% 10.9% 10.9% 10.9% 10.9% 10.9% 10.9% 10.9% 10.9% 10.9% 10.9% 10.9% 10.9% 10.9% 10.9% 10.9% 10.9% 10.9% 10.9% 10.9% 10.9% 10.9% 10.9% 10.9% 10.9% 10.9% 10.9% 10.9% 10.9% 10.9% 10.9% 10.9% 10.9% 10.9% 10.9% 10.9% 10.9% 10.9% 10.9% 10.9% 10.9% 10.9% 10.9% 10.9% 10.9% 10.9% 10.9% 10.9% 10.9% 10.9% 10.9% 10.9% 10.9% 10.9% 10.9% 10.9% 10.9% 10.9% 10.9% 10.9% 10.9% 10.9% 10.9% 10.9% 10.9% 10.9% 10.9% 10.9% 10.9% 10.9% 10.9% 10.9% 10.9% 10.9% 10.9% 10.9% 10.9% 10.9% 10.9% 10.9% 10.9% 10.9% 10.9% 10.9% 10.9% 10.9% 10.9% 10.9% 10.9% 10.9% 10.9% 10.9% 10.9% 10.9% 10.9% 10.9% 10.9% 10.9% 10.9% 10.9% 10.9% 10.9% 10.9% 10.9% 10.9% 10.9% 10.9% 10.9% 10.	•	89.7%	86.0%	81.8%	85.4%	73.2%	16.5%	3.4%	1.8%	11.9%	10.0%	16.6%	-13.2%
taught. Classes are offered at convenient times. I feel that the campus is a safe and secure environment. The online Schedule of Classes is informative and easy to follow. The on-site registration process is user-friendly. The online registration process is user-friendly. The bill that I received from the University was easily understood. Class drop/add procedures are appropriate. Academic advising is adequate. 79.3% 80.4% 71.6% 80.4% 60.5% 71.0% 80.8% 52.7% 71.0% 80.8% 52.7% 71.0% 60.3% 71.0% 71.0% 71.0% 71.0% 71.0% 71.0% 71.0% 71.0% 71.0% 71.0% 71.0% 71.0% 71.0% 71.0% 71.0% 71.0% 71.0% 71.0% 71.0% 71.0% 71.0% 71.0% 71.0% 71.0% 71.0% 71.0% 71.0% 71.0% 71.0% 71.0% 71.0% 71.0% 71.0% 71.0% 71.0% 71.0% 71.0% 71.0% 71.0% 71.0% 71.0% 71.0% 71.0% 71.0% 71.0% 71.0% 71.0% 71.0% 71.0% 71.0% 71.0% 71.0% 71.0% 71.0% 71.0% 71.0% 71.0% 71.0% 71.0% 71.0% 71.0% 71.0% 71.0% 71.0% 71.0% 71.0% 71.0% 71.0% 71.0% 71.0% 71.0% 71.0% 71.0% 71.0% 71.0% 71.0% 71.0% 71.0% 71.0% 71.0% 71.0% 71.0% 71.0% 71.0% 71.0% 71.0% 71.0% 71.0% 71.0% 71.0% 71.0% 71.0% 71.0% 71.0% 71.0% 71.0% 71.0% 71.0% 71.0% 71.0% 71.0% 71.0% 71.0% 71.0% 71.0% 71.0% 71.0% 71.0% 71.0% 71.0% 71.0% 71.0% 71.0% 71.0% 71.0% 71.0% 71.0% 71.0% 71.0% 71.0% 71.0% 71.0% 71.0% 71.0% 71.0% 71.0% 71.0% 71.0% 71.0% 71.0% 71.0% 71.0% 71.0% 71.0% 71.0% 71.0% 71.0% 71.0% 71.0% 71.0% 71.0% 71.0% 71.0% 71.0% 71.0% 71.0% 71.0% 71.0% 71.0% 71.0% 71.0% 71.0% 71.0% 71.0% 71.0% 71.0% 71.0% 71.0% 71.0% 71.0% 71.0% 71.0% 71.0% 71.0% 71.0% 71.0% 71.0% 71.0% 71.0% 71.0% 71.0% 71.0% 71.0% 71.0% 71.0% 71.0% 71.0% 71.0% 71.0% 71.0% 71.0% 71.0% 71.0% 71.0% 71.0% 71.0% 71.0% 71.0% 71.0% 71.0% 71.0% 71.0% 71.0% 71.0% 71.0% 71.0% 71.0% 71.0% 71.0% 71.0% 71.0% 71.0% 71.0% 71.0% 71.0% 71.0% 71.0% 71.0% 71.0% 71.0% 71.0% 71.0% 71.0% 71.0% 71.0% 71.0% 71.0% 71.0% 71.0% 71.0% 71.0% 71.0% 71.0% 71.0% 71.0% 71.0% 71.0% 71.0% 71.0% 71.0% 71.0% 71.0% 71.0% 71.0% 71.0% 71.0% 71.0% 71.0% 71.0% 71.0% 71.0% 71.0% 71.0% 71.0% 71.0% 71.0% 71.0% 71.0% 71.0% 71.0% 71.0% 71.0% 71.0% 71.0% 71.0% 71.0% 71.0% 71.0%		00.70/	0.4.00/	00.40/	04.00/	70.40/	40.00/	0.70/	7.00/	0.00/	40.00/	0.00/	0.40/
Classes are offered at convenient times. I feel that the campus is a safe and secure environment. The online Schedule of Classes is informative and easy to follow. The online registration process is user-friendly. The online registration process is user-friendly. The bill that I received from the University was easily understood. Class drop/add procedures are appropriate. Academic advising is adequate. Class information provided prior to enrollment was 86.2% 83.9% 84.8% 81.3% 80.5% 5.7% 3.4% 8.9% 8.9% 10.9% 7.3% -3.9% 10.9% 7.1% 8.5% N/A N/A 8.8% -5.1% 10.9% 10.4% 8.8% -5.1% 10.9% 10.4% 8.8% -5.1% 10.9% 10.4% 8.8% -5.1% 10.9% 10.4% 8.8% -5.1% 10.9% 10.4% 8.8% -5.1% 10.9% 10.4% 8.8% -5.1% 10.9% 10.4% 10.7% 10.9% 10.4% 10.7% 10.9% 10.4% 10.7% 10.9% 10.4% 10.9% 10.4% 10.9% 10.9% 10.4% 10.9% 10.9% 10.9% 10.4% 10.9% 10.9% 10.9% 10.9% 10.9% 10.9% 10.9% 10.9% 10.9% 10.9% 10.9% 10.9% 10.9% 10.9% 10.9% 10.9% 10.9% 10.9% 10.9% 10.9% 10.9% 10.9% 10.9% 10.9% 10.9% 10.9% 10.9% 10.9% 10.9% 10.9% 10.9% 10.9% 10.9% 10.9% 10.9% 10.9% 10.9% 10.9% 10.9% 10.9% 10.9% 10.9% 10.9% 10.9% 10.9% 10.9% 10.9% 10.9% 10.9% 10.9% 10.9% 10.9% 10.9% 10.9% 10.9% 10.9% 10.9% 10.9% 10.9% 10.9% 10.9% 10.9% 10.9% 10.9% 10.9% 10.9% 10.9% 10.9% 10.9% 10.9% 10.9% 10.9% 10.9% 10.9% 10.9% 10.9% 10.9% 10.9% 10.9% 10.9% 10.9% 10.9% 10.9% 10.9% 10.9% 10.9% 10.9% 10.9% 10.9% 10.9% 10.9% 10.9% 10.9% 10.9% 10.9% 10.9% 10.9% 10.9% 10.9% 10.9% 10.9% 10.9% 10.9% 10.9% 10.9% 10.9% 10.9% 10.9% 10.9% 10.9% 10.9% 10.9% 10.9% 10.9% 10.9% 10.9% 10.9% 10.9% 10.9% 10.9% 10.9% 10.9% 10.9% 10.9% 10.9% 10.9% 10.9% 10.9% 10.9% 10.9% 10.9% 10.9% 10.9% 10.9% 10.9% 10.9% 10.9% 10.9% 10.9% 10.9% 10.9% 10.9% 10.9% 10.9% 10.9% 10.9% 10.9% 10.9% 10.9% 10.9% 10.9% 10.9% 10.9% 10.9% 10.9% 10.9% 10.9% 10.9% 10.9% 10.9% 10.9% 10.9% 10.9% 10.9% 10.9% 10.9% 10.9% 10.9% 10.9% 10.9% 10.9% 10.9% 10.9% 10.9% 10.9% 10.9% 10.9% 10.9% 10.9% 10.9% 10.9% 10.9% 10.9% 10.9% 10.9% 10.9% 10.9% 10.9% 10.9% 10.9% 10.9% 10	•	86.7%	84.2%	82.1%	81.0%	76.1%	10.6%	6.7%	7.0%	9.0%	10.9%	9.8%	-3.1%
I feel that the campus is a safe and secure environment. The online Schedule of Classes is informative and easy to follow. The on-site registration process is user-friendly. The online registration process is user-friendly. The bill that I received from the University was easily understood. Class drop/add procedures are appropriate. Academic advising is adequate. 76.7% 69.6% 76.9% N/A N/A N/A 8.8% 0.0% 7.1% 8.5% N/A N/A N/A -8.5% environment. N/A N/A 8.8% 0.0% 7.1% 8.5% N/A N/A N/A -8.5% environment. N/A N/A 8.8% 0.0% 7.1% 8.5% N/A N/A N/A -8.5% environment. N/A N/A -8.5% environment. N/A N/A 8.8% 0.0% 7.1% 8.5% N/A N/A 0.0% environment. N/A N/A N/A 8.8% 0.0% 7.1% 8.5% N/A N/A 0.0% environment. N/A N/A -8.5% environment. N/A 0.0% 0.0% 0.0% 12.9% 10.4% 8.8% -5.1% environment. N/A 0.0% 0.0% 0.0% 10.4% 10.7% 6.8% environment. N/A 0.0% 0.0% 0.0% 10.4% 10.7% 10.7% environment. N/A 0.0% 0.0% 0.0% 10.4% 10.4% 10.4% environment. N/A 0.0% 0.0% 0.0% 10.4% 10.4% 10.4% environment. N/A 0.0% 0.0% 0.0% 10.4% 10.4% 10.4% 10.4% environment. N/A 0.0% 0.0% 0.0% 10.4% 10.4% 10.4% 10.4% environment. N/A 0.0% 0.0% 0.0% 10.4% 10.4% 10.4% 10.4% 10.4% 10.4% 10.4% 10.4% 10.4% 10.4% 10.4% 10.4% 10.4% 10.4% 10.4% 10.4% 10.4% 10.4% 10.4% 10.4% 10.4% 10.4% 10.4% 10.4% 10.4% 10.4% 10.4% 10.4% 10.4% 10.4% 10.4% 10.4% 10.4% 10.4% 10.4% 10.4% 10.4% 10.4% 10.4% 10.4% 10.4% 10.4% 10.4% 10.4% 10.4% 10.4% 10.4% 10.4% 10.4% 10.4% 10.4% 10.4% 10.4% 10.4% 10.4% 10.4% 10.4% 10.4% 10.4% 10.4% 10.4% 10.4% 10.4% 10.4% 10.4% 10.4% 10.4% 10.4% 10.4% 10.4% 10.4% 10.4% 10.4% 10.4% 10.4% 10.4% 10.4% 10.4% 10.4% 10.4% 10.4% 10.4% 10.4% 10.4% 10.4% 10.4% 10.4% 10.4% 10.4% 10.4% 10.4% 10.4% 10.4% 10.4% 10.4% 10.4% 10.4% 10.4% 10.4% 10.4% 10.	taugnt.												
I feel that the campus is a safe and secure environment. The online Schedule of Classes is informative and easy to follow. The on-site registration process is user-friendly. The online registration process is user-friendly. The bill that I received from the University was easily understood. Class drop/add procedures are appropriate. Academic advising is adequate. 76.7% 69.6% 76.9% N/A N/A N/A 8.8% 0.0% 7.1% 8.5% N/A N/A N/A -8.5% environment. N/A N/A 8.8% 0.0% 7.1% 8.5% N/A N/A N/A -8.5% environment. N/A N/A 8.8% 0.0% 7.1% 8.5% N/A N/A N/A -8.5% environment. N/A N/A -8.5% environment. N/A N/A 8.8% 0.0% 7.1% 8.5% N/A N/A 0.0% environment. N/A N/A N/A 8.8% 0.0% 7.1% 8.5% N/A N/A 0.0% environment. N/A N/A -8.5% environment. N/A 0.0% 0.0% 0.0% 12.9% 10.4% 8.8% -5.1% environment. N/A 0.0% 0.0% 0.0% 10.4% 10.7% 6.8% environment. N/A 0.0% 0.0% 0.0% 10.4% 10.7% 10.7% environment. N/A 0.0% 0.0% 0.0% 10.4% 10.4% 10.4% environment. N/A 0.0% 0.0% 0.0% 10.4% 10.4% 10.4% environment. N/A 0.0% 0.0% 0.0% 10.4% 10.4% 10.4% 10.4% environment. N/A 0.0% 0.0% 0.0% 10.4% 10.4% 10.4% 10.4% environment. N/A 0.0% 0.0% 0.0% 10.4% 10.4% 10.4% 10.4% 10.4% 10.4% 10.4% 10.4% 10.4% 10.4% 10.4% 10.4% 10.4% 10.4% 10.4% 10.4% 10.4% 10.4% 10.4% 10.4% 10.4% 10.4% 10.4% 10.4% 10.4% 10.4% 10.4% 10.4% 10.4% 10.4% 10.4% 10.4% 10.4% 10.4% 10.4% 10.4% 10.4% 10.4% 10.4% 10.4% 10.4% 10.4% 10.4% 10.4% 10.4% 10.4% 10.4% 10.4% 10.4% 10.4% 10.4% 10.4% 10.4% 10.4% 10.4% 10.4% 10.4% 10.4% 10.4% 10.4% 10.4% 10.4% 10.4% 10.4% 10.4% 10.4% 10.4% 10.4% 10.4% 10.4% 10.4% 10.4% 10.4% 10.4% 10.4% 10.4% 10.4% 10.4% 10.4% 10.4% 10.4% 10.4% 10.4% 10.4% 10.4% 10.4% 10.4% 10.4% 10.4% 10.4% 10.4% 10.4% 10.4% 10.4% 10.4% 10.4% 10.4% 10.4% 10.4% 10.4% 10.	Classes are offered at convenient times	86 2%	83 0%	Q/I Q0/	Q1 30/ ₋	80 5%	5 7%	2 /10/	8 Q0/	8 Q9/	10 0%	7 3%	-3 0%
environment. The online Schedule of Classes is informative and easy to follow. The on-site registration process is user-friendly. The online registration process is user-friendly. The olline registration process is user-friendly. The bill that I received from the University was easily understood. Class drop/add procedures are appropriate. Academic advising is adequate. Class information provided prior to enrollment was Assume that the service of the control													
The online Schedule of Classes is informative and easy to follow. The on-site registration process is user-friendly. The online registration process is user-friendly. The online registration process is user-friendly. The bill that I received from the University was easily understood. Class drop/add procedures are appropriate. Academic advising is adequate. The online Schedule of Classes is informative and easy to follow. 85.2% 85.2% 70.5% 78.7% 63.9% 21.3% 3.7% 5.6% 12.9% 10.4% 8.8% -5.1% 0.0% 2.1% 12.1% 10.7% 6.8% -6.8% 0.0% 7.7% 17.0% 13.4% 12.7% -12.7% 12.7% 17.0% 13.4% 12.7% 12.7% 12.7% 12.1% 10.7% 6.8% 0.0% easily understood. Class drop/add procedures are appropriate. 81.5% 86.0% 76.8% 80.8% 52.7% 28.8% 0.0% 66.3% 13.0% 10.3% 8.9% 15.7% 13.3% 13.2% -2.9% 16.2% 13.1% 12.7% 19.5% -16.2%	•	03.7 /0	70.076	10.976	111/7	11/7	0.076	0.076	1.170	0.576	111/7	IN/A	-0.5 /6
easy to follow. The on-site registration process is user-friendly. The online registration process is user-friendly. The bill that I received from the University was easily understood. Class drop/add procedures are appropriate. Academic advising is adequate. Class information provided prior to enrollment was As 4.2% 89.4% 71.6% 80.4% 60.5% 23.7% 29.6% 0.0% 7.7% 17.0% 13.4% 12.7% -12.7% -12.7% -12.7% -12.7% -12.7% -12.7% -12.7% -12.7% -12.7% -12.7% -12.7% -12.7% -12.7% -12.7% -12.7% -12.7% -12.7% -12.7% -12.7% -12.7% -12.7% -12.7% -12.7% -12.7% -12.7% -12.7% -12.7% -12.7% -12.7% -12.7% -12.7% -12.7% -12.7% -12.7% -12.7% -12.7% -12.7% -12.7% -12.7% -12.7% -12.7% -12.7% -12.7% -12.7% -12.7% -12.7% -12.7% -12.7% -12.7% -12.7% -12.7% -12.7% -12.7% -12.7% -12.7% -12.7% -12.7% -12.7% -12.7% -12.7% -12.7% -12.7% -12.7% -12.7% -12.7% -12.7% -12.7% -12.7% -12.7% -12.7% -12.7% -12.7% -12.7% -12.7% -12.7% -12.7% -12.7% -12.7% -12.7% -12.7% -12.7% -12.7% -12.7% -12.7% -12.7% -12.7% -12.7% -12.7% -12.7% -12.7% -12.7% -12.7% -12.7% -12.7% -12.7% -12.7% -12.7% -12.7% -12.7% -12.7% -12.7% -12.7% -12.7% -12.7% -12.7% -12.7% -12.7% -12.7% -12.7% -12.7% -12.7% -12.7% -12.7% -12.7% -12.7% -12.7% -12.7% -12.7% -12.7% -12.7% -12.7% -12.7% -12.7% -12.7% -12.7% -12.7% -12.7% -12.7% -12.7% -12.7% -12.7% -12.7% -12.7% -12.7% -12.7% -12.7% -12.7% -12.7% -12.7% -12.7% -12.7% -12.7% -12.7% -12.7% -12.7% -12.7% -12.7% -12.7% -12.7% -12.7% -12.7% -12.7% -12.7% -12.7% -12.7% -12.7% -12.7% -12.7% -12.7% -12.7% -12.7% -12.7% -12.7% -12.7% -12.7% -12.7% -12.7% -12.7% -12.7% -12.7% -12.7% -12.7% -12.7% -12.7% -12.7% -12.7% -12.7% -12.7% -12.7% -12.7% -12.7% -12.7% -12.7% -12.7% -12.7% -12.7% -12.7% -12.7% -12.7% -12.7% -12.7% -12.7% -12.7% -12.7% -12.7% -12.7% -12.7% -12.7% -12.7% -12.7% -12.7% -12.7% -12.7% -12.7% -12.7% -12.7% -12.7% -12.7% -12.7% -12.7% -12.7% -12.7% -12.7% -12.7% -12.7% -12.7% -12.7% -12.7% -12.7% -12.7% -12.7% -12.7% -12.7% -12.7% -12.7% -12.7% -12.7% -12.7% -12.7% -12.7% -12.7% -12.7% -12.7% -12.7% -12.7% -12.7% -12.7%		85 2%	85.2%	70.5%	78 7%	63 9%	21.3%	3.7%	5.6%	12 9%	10 4%	8.8%	-5 1%
The on-site registration process is user-friendly. The online registration process is user-friendly. The online registration process is user-friendly. The bill that I received from the University was easily understood. Class drop/add procedures are appropriate. Academic advising is adequate. Class information provided prior to enrollment was Academic advising process is user-friendly. 84.2% 89.4% 71.6% 80.4% 60.5% 23.7% 29.6% 0.0% 7.7% 17.0% 13.4% 12.7% -12.7% 12.7% 12.7% 12.7% 12.7% 12.7% 12.7% 12.7% 12.7% 12.7% 12.7% 12.7% 12.7% 12.7% 12.7% 12.7% 12.7% 12.7% 12.7% 12.7% 12.7% 12.7% 12.7% 12.7% 12.7% 12.7% 12.7% 12.7% 12.7% 12.7% 12.7% 12.7% 12.7% 12.7% 12.7% 12.7% 12.7% 12.7% 12.7% 12.7% 12.7% 12.7% 12.7% 12.7% 12.7% 12.7% 12.7% 12.7% 12.7% 12.7% 12.7% 12.7% 12.7% 12.7% 12.7% 12.7% 12.7% 12.7% 12.7% 12.7% 12.7% 12.7% 12.7% 12.7% 12.7% 12.7% 12.7% 12.7% 12.7% 12.7% 12.7% 12.7% 12.7% 12.7% 12.7% 12.7% 12.7% 12.7% 12.7% 12.7% 12.7% 12.7% 12.7% 12.7% 12.7% 12.7% 12.7% 12.7% 12.7% 12.7% 12.7% 12.7% 12.7% 12.7% 12.7% 12.7% 12.7% 12.7% 12.7% 12.7% 12.7% 12.7% 12.7% 12.7% 12.7% 12.7% 12.7% 12.7% 12.7% 12.7% 12.7% 12.7% 12.7% 12.7% 12.7% 12.7% 12.7% 12.7% 12.7% 12.7% 12.7% 12.7% 12.7% 12.7% 12.7% 12.7% 12.7% 12.7% 12.7% 12.7% 12.7% 12.7% 12.7% 12.7% 12.7% 12.7% 12.7% 12.7% 12.7% 12.7% 12.7% 12.7% 12.7% 12.7% 12.7% 12.7% 12.7% 12.7% 12.7% 12.7% 12.7% 12.7% 12.7% 12.7% 12.7% 12.7% 12.7% 12.7% 12.7% 12.7% 12.7% 12.7% 12.7% 12.7% 12.7% 12.7% 12.7% 12.7% 12.7% 12.7% 12.7% 12.7% 12.7% 12.7% 12.7% 12.7% 12.7% 12.7% 12.7% 12.7% 12.7% 12.7% 12.7% 12.7% 12.7% 12.7% 12.7% 12.7% 12.7% 12.7% 12.7% 12.7% 12.7% 12.7% 12.7% 12.7% 12.7% 12.7% 12.7% 12.7% 12.7% 12.7% 12.7% 12.7% 12.7% 12.7% 12.7% 12.7% 12.7% 12.7% 12.7% 12.7% 12.7% 12.7% 12.7% 12.7% 12.7% 12.7% 12.7% 12.7% 12.7% 12.7% 12.7% 12.7% 12.7% 12.7% 12.7% 12.7% 12.7% 12.7% 12.7% 12.7% 12.7% 12.7% 12.7% 12.7% 12.7% 12.7% 12.7% 12.7% 12.7% 12.7% 12.7% 12.7% 12.7% 12.7% 12.7% 12.7% 12.7% 12.7% 12.7% 12.7% 12.7% 12.7% 12.7% 12.7% 12.7% 12.7% 12.7% 12.7% 12.7% 12.7% 12.7% 1		00.270	00.270	70.070	70.770	00.070	21.070	0.770	0.070	12.070	10.170	0.070	0.170
The online registration process is user-friendly. 83.3% 80.8% 72.1% 76.0% 53.7% 29.6% 0.0% 7.7% 17.0% 13.4% 12.7% -12.7% The bill that I received from the University was easily understood. Class drop/add procedures are appropriate. 81.5% 86.0% 76.8% 80.8% 52.7% 28.8% Academic advising is adequate. 79.3% 80.4% 74.2% 77.0% 66.3% 13.0% 10.3% 8.9% 15.7% 13.3% 13.2% -2.9% Class information provided prior to enrollment was 76.7% 69.6% 75.6% 79.2% 69.3% 7.4% 3.3% 12.5% 13.1% 12.7% 19.5% -16.2%	·	84.2%	89.4%	71.6%	80.4%	60.5%	23.7%	0.0%	2.1%	12.1%	10.7%	6.8%	-6.8%
The bill that I received from the University was easily understood. Class drop/add procedures are appropriate. Academic advising is adequate. 79.3% 80.4% 74.2% 77.0% 66.3% 79.2% 69.3% 7.4% 3.6% 0.0% 8.6% 12.7% N/A -9.1% 0.0% 6.0% 9.4% 9.4% 7.8% -7.8% 13.3% 13.2% -2.9% 10.3% 10.3% 10.3% 10.3% 10.3% 10.3% 10.3% 10.3% 10.3% 10.3% 10.3% 10.3% 10.3% 10.3% 10.3% 10.3% 10.3% 10.3% 10.3% 10.3% 10.3% 10.3% 10.3% 10.3% 10.3% 10.3% 10.3% 10.3% 10.3% 10.3% 10.3% 10.3% 10.3% 10.3% 10.3% 10.3% 10.3% 10.3% 10.3% 10.3% 10.3% 10.3% 10.3% 10.3% 10.3% 10.3% 10.3% 10.3% 10.3% 10.3% 10.3% 10.3% 10.3% 10.3% 10.3% 10.3% 10.3% 10.3% 10.3% 10.3% 10.3% 10.3% 10.3% 10.3% 10.3% 10.3% 10.3% 10.3% 10.3% 10.3% 10.3% 10.3% 10.3% 10.3% 10.3% 10.3% 10.3% 10.3% 10.3% 10.3% 10.3% 10.3% 10.3% 10.3% 10.3% 10.3% 10.3% 10.3% 10.3% 10.3% 10.3% 10.3% 10.3% 10.3% 10.3% 10.3% 10.3% 10.3% 10.3% 10.3% 10.3% 10.3% 10.3% 10.3% 10.3% 10.3% 10.3% 10.3% 10.3% 10.3% 10.3% 10.3% 10.3% 10.3% 10.3% 10.3% 10.3% 10.3% 10.3% 10.3% 10.3% 10.3% 10.3% 10.3% 10.3% 10.3% 10.3% 10.3% 10.3% 10.3% 10.3% 10.3% 10.3% 10.3% 10.3% 10.3% 10.3% 10.3% 10.3% 10.3% 10.3% 10.3% 10.3% 10.3% 10.3% 10.3% 10.3% 10.3% 10.3% 10.3% 10.3% 10.3% 10.3% 10.3% 10.3% 10.3% 10.3% 10.3% 10.3% 10.3% 10.3% 10.3% 10.3% 10.3% 10.3% 10.3% 10.3% 10.3% 10.3% 10.3% 10.3% 10.3% 10.3% 10.3% 10.3% 10.3% 10.3% 10.3% 10.3% 10.3% 10.3% 10.3% 10.3% 10.3% 10.3% 10.3% 10.3% 10.3% 10.3% 10.3% 10.3% 10.3% 10.3% 10.3% 10.3% 10.3% 10.3% 10.3% 10.3% 10.3% 10.3% 10.3% 10.3% 10.3% 10.3% 10.3% 10.3% 10.3% 10.3% 10.3% 10.3% 10.3% 10.3% 10.3% 10.3% 10.3% 10.3% 10.3% 10.3% 10.3% 10.3% 10.3% 10.3% 10.3% 10.3% 10.3% 10.3% 10.3% 10.3% 10.3% 10.3% 10.3% 10.3% 10.3% 10.3% 10.3% 10.3% 10.3% 10.3% 10.3% 10.3% 10.3% 10.3% 10.3% 10.3% 10.3% 10.3% 10.3% 10.3% 10.3% 10.3% 10.3% 10.3% 10.3% 10.3% 10.3% 10.3% 10.3% 10.3% 10.3% 10.3% 10.3% 10.3% 10.3% 10.3% 10.3% 10.3% 10.3% 10.3% 10.3% 10.3% 10.3% 10.3% 10.3% 10.3% 10.3% 10.3% 10.3% 10.3% 10.3% 10.3% 10.3% 10.3% 10.3% 10.3% 10.3% 10.3% 10.3% 10.3% 10.3% 10.3% 10.3% 10.3% 10.3% 10.3% 10.3	•												
easily understood. Class drop/add procedures are appropriate. Academic advising is adequate. 79.3% 80.4% 74.2% 77.0% 66.3% 13.0% 10.3% 8.9% 15.7% 13.3% 13.2% -2.9% 10.2% 10.2% 10.2% 10.2% 10.2% 10.2% 10.2% 10.2% 10.2% 10.2% 10.2% 10.2% 10.2% 10.2% 10.2% 10.2% 10.2% 10.2% 10.2% 10.2% 10.2% 10.2% 10.2% 10.2% 10.2% 10.2% 10.2% 10.2% 10.2% 10.2% 10.2% 10.2% 10.2% 10.2% 10.2% 10.2% 10.2% 10.2% 10.2% 10.2% 10.2% 10.2% 10.2% 10.2% 10.2% 10.2% 10.2% 10.2% 10.2% 10.2% 10.2% 10.2% 10.2% 10.2% 10.2% 10.2% 10.2% 10.2% 10.2% 10.2% 10.2% 10.2% 10.2% 10.2% 10.2% 10.2% 10.2% 10.2% 10.2% 10.2% 10.2% 10.2% 10.2% 10.2% 10.2% 10.2% 10.2% 10.2% 10.2% 10.2% 10.2% 10.2% 10.2% 10.2% 10.2% 10.2% 10.2% 10.2% 10.2% 10.2% 10.2% 10.2% 10.2% 10.2% 10.2% 10.2% 10.2% 10.2% 10.2% 10.2% 10.2% 10.2% 10.2% 10.2% 10.2% 10.2% 10.2% 10.2% 10.2% 10.2% 10.2% 10.2% 10.2% 10.2% 10.2% 10.2% 10.2% 10.2% 10.2% 10.2% 10.2% 10.2% 10.2% 10.2% 10.2% 10.2% 10.2% 10.2% 10.2% 10.2% 10.2% 10.2% 10.2% 10.2% 10.2% 10.2% 10.2% 10.2% 10.2% 10.2% 10.2% 10.2% 10.2% 10.2% 10.2% 10.2% 10.2% 10.2% 10.2% 10.2% 10.2% 10.2% 10.2% 10.2% 10.2% 10.2% 10.2% 10.2% 10.2% 10.2% 10.2% 10.2% 10.2% 10.2% 10.2% 10.2% 10.2% 10.2% 10.2% 10.2% 10.2% 10.2% 10.2% 10.2% 10.2% 10.2% 10.2% 10.2% 10.2% 10.2% 10.2% 10.2% 10.2% 10.2% 10.2% 10.2% 10.2% 10.2% 10.2% 10.2% 10.2% 10.2% 10.2% 10.2% 10.2% 10.2% 10.2% 10.2% 10.2% 10.2% 10.2% 10.2% 10.2% 10.2% 10.2% 10.2% 10.2% 10.2% 10.2% 10.2% 10.2% 10.2% 10.2% 10.2% 10.2% 10.2% 10.2% 10.2% 10.2% 10.2% 10.2% 10.2% 10.2% 10.2% 10.2% 10.2% 10.2% 10.2% 10.2% 10.2% 10.2% 10.2% 10.2% 10.2% 10.2% 10.2% 10.2% 10.2% 10.2% 10.2% 10.2% 10.2% 10.2% 10.2% 10.2% 10.2% 10.2% 10.2% 10.2% 10.2% 10.2% 10.2% 10.2% 10.2% 10.2% 10.2% 10.2% 10.2% 10.2% 10.2% 10.2% 10.2% 10.2% 10.2% 10.2% 10.2% 10.2% 10.2% 10.2% 10.2% 10.2% 10.2% 10.2% 10.2% 10.2% 10.2% 10.2% 10.2% 10.2% 10.2% 10.2% 10.2% 10.2% 10.2% 10.2% 10.2% 10.2% 10.2% 10.2% 10.2% 10.2% 10.2% 10.2% 10.2% 10.2% 10.2% 10.2% 10.2% 10.2% 10.2% 10.2% 10.2% 10.2% 10.2% 10.2% 10.2% 10.2% 10.2% 10.2% 10.2% 10.2% 10.2% 10.2% 1	The commence of the control of the c	00.070	00.070	,0	. 0.070	0011 70	20.070	0.070	, 0		, .	,0	, .
easily understood. Class drop/add procedures are appropriate. Academic advising is adequate. 79.3% 80.4% 74.2% 77.0% 66.3% 13.0% 10.3% 8.9% 15.7% 13.3% 13.2% -2.9% 10.2% 10.2% 10.2% 10.2% 10.2% 10.2% 10.2% 10.2% 10.2% 10.2% 10.2% 10.2% 10.2% 10.2% 10.2% 10.2% 10.2% 10.2% 10.2% 10.2% 10.2% 10.2% 10.2% 10.2% 10.2% 10.2% 10.2% 10.2% 10.2% 10.2% 10.2% 10.2% 10.2% 10.2% 10.2% 10.2% 10.2% 10.2% 10.2% 10.2% 10.2% 10.2% 10.2% 10.2% 10.2% 10.2% 10.2% 10.2% 10.2% 10.2% 10.2% 10.2% 10.2% 10.2% 10.2% 10.2% 10.2% 10.2% 10.2% 10.2% 10.2% 10.2% 10.2% 10.2% 10.2% 10.2% 10.2% 10.2% 10.2% 10.2% 10.2% 10.2% 10.2% 10.2% 10.2% 10.2% 10.2% 10.2% 10.2% 10.2% 10.2% 10.2% 10.2% 10.2% 10.2% 10.2% 10.2% 10.2% 10.2% 10.2% 10.2% 10.2% 10.2% 10.2% 10.2% 10.2% 10.2% 10.2% 10.2% 10.2% 10.2% 10.2% 10.2% 10.2% 10.2% 10.2% 10.2% 10.2% 10.2% 10.2% 10.2% 10.2% 10.2% 10.2% 10.2% 10.2% 10.2% 10.2% 10.2% 10.2% 10.2% 10.2% 10.2% 10.2% 10.2% 10.2% 10.2% 10.2% 10.2% 10.2% 10.2% 10.2% 10.2% 10.2% 10.2% 10.2% 10.2% 10.2% 10.2% 10.2% 10.2% 10.2% 10.2% 10.2% 10.2% 10.2% 10.2% 10.2% 10.2% 10.2% 10.2% 10.2% 10.2% 10.2% 10.2% 10.2% 10.2% 10.2% 10.2% 10.2% 10.2% 10.2% 10.2% 10.2% 10.2% 10.2% 10.2% 10.2% 10.2% 10.2% 10.2% 10.2% 10.2% 10.2% 10.2% 10.2% 10.2% 10.2% 10.2% 10.2% 10.2% 10.2% 10.2% 10.2% 10.2% 10.2% 10.2% 10.2% 10.2% 10.2% 10.2% 10.2% 10.2% 10.2% 10.2% 10.2% 10.2% 10.2% 10.2% 10.2% 10.2% 10.2% 10.2% 10.2% 10.2% 10.2% 10.2% 10.2% 10.2% 10.2% 10.2% 10.2% 10.2% 10.2% 10.2% 10.2% 10.2% 10.2% 10.2% 10.2% 10.2% 10.2% 10.2% 10.2% 10.2% 10.2% 10.2% 10.2% 10.2% 10.2% 10.2% 10.2% 10.2% 10.2% 10.2% 10.2% 10.2% 10.2% 10.2% 10.2% 10.2% 10.2% 10.2% 10.2% 10.2% 10.2% 10.2% 10.2% 10.2% 10.2% 10.2% 10.2% 10.2% 10.2% 10.2% 10.2% 10.2% 10.2% 10.2% 10.2% 10.2% 10.2% 10.2% 10.2% 10.2% 10.2% 10.2% 10.2% 10.2% 10.2% 10.2% 10.2% 10.2% 10.2% 10.2% 10.2% 10.2% 10.2% 10.2% 10.2% 10.2% 10.2% 10.2% 10.2% 10.2% 10.2% 10.2% 10.2% 10.2% 10.2% 10.2% 10.2% 10.2% 10.2% 10.2% 10.2% 10.2% 10.2% 10.2% 10.2% 10.2% 10.2% 10.2% 10.2% 10.2% 10.2% 10.2% 10.2% 10.2% 10.2% 10.2% 10.2% 10.2% 1	The bill that I received from the University was	82.1%	95.9%	77.6%	78.7%	N/A	3.4%	3.6%	0.0%	8.6%	12.7%	N/A	-9.1%
Class drop/add procedures are appropriate. 81.5% 86.0% 76.8% 80.8% 52.7% 28.8% 0.0% 6.0% 9.4% 9.4% 7.8% -7.8% Academic advising is adequate. 79.3% 80.4% 74.2% 77.0% 66.3% 13.0% 10.3% 8.9% 15.7% 13.3% 13.2% -2.9% Class information provided prior to enrollment was 76.7% 69.6% 75.6% 79.2% 69.3% 7.4% 3.3% 12.5% 13.1% 12.7% 19.5% -16.2%										0.070			
Academic advising is adequate. 79.3% 80.4% 74.2% 77.0% 66.3% 13.0% 10.3% 8.9% 15.7% 13.3% 13.2% -2.9% Class information provided prior to enrollment was 76.7% 69.6% 75.6% 79.2% 69.3% 7.4% 3.3% 12.5% 13.1% 12.7% 19.5% -16.2%	•	81.5%	86.0%	76.8%	80.8%	52.7%	28.8%	0.0%	6.0%	9.4%	9.4%	7.8%	-7.8%
Class information provided prior to enrollment was 76.7% 69.6% 75.6% 79.2% 69.3% 7.4% 3.3% 12.5% 13.1% 12.7% 19.5% -16.2%	· · · · · · · · · · · · · · · · · · ·										13.3%		
	· ·	76.7%	69.6%	75.6%	79.2%	69.3%			12.5%	13.1%	12.7%	19.5%	-16.2%
HGIPIUI.	helpful.												

Appendix 6.1. New Student Perceptions about Troy University - Global Campus Five Year Trend from Fall 2008 through Fall 2012

			Ag	ree					Disa	gree		
Academic programs, services, and												
administration	FA12	FA11	FA10	FA09	FA08	Diff	FA12	FA11	FA10	FA09	FA08	Diff
Purchasing textbooks through Virtual Book Store is	73.1%	73.3%	65.3%	67.0%	47.8%	25.3%	11.5%	6.7%	13.2%	14.4%	12.7%	-1.2%
convenient.												
Sufficient financial aid options are available.	71.4%	82.4%	76.7%	81.0%	55.1%	16.3%	10.7%	2.0%	8.5%	10.2%	12.7%	-2.0%
Student organizations are available for my	70.6%	58.8%	52.6%	43.5%	16.1%	54.5%	11.8%	11.8%	16.5%	23.0%	12.2%	-0.4%
participation.												
The tuition payment plan is beneficial for students.	67.9%	77.8%	72.2%	79.6%	58.5%	9.4%	14.3%	0.0%	11.1%	8.6%	4.9%	9.4%
Students seldom get the "run around" when	65.5%	75.4%	70.4%	66.7%	56.1%	9.4%	20.7%	15.8%	20.8%	19.0%	25.9%	-5.2%
seeking information.												
On-campus bookstore hours are convenient for	64.7%	56.3%	55.3%	43.2%	14.6%	50.1%	11.8%	9.4%	15.8%	16.7%	8.3%	3.5%
students.												
Campus housing met my expectations upon	63.6%	45.5%	37.8%	29.6%	N/A	34.0%	0.0%	9.1%	17.8%	17.3%	N/A	-17.3%
arriving to campus.												
The University offers a variety of majors at my	59.3%	63.5%	61.1%	66.0%	54.1%	5.2%	33.3%	19.2%	16.6%	16.6%	17.6%	15.7%
location.												
Student recreational opportunities and facilities	57.1%	46.7%	43.4%	N/A	N/A	13.7%	7.1%	16.7%	24.5%	N/A	N/A	-17.4%
have met my expectations												

Academic programs, services, and administration	2012	2011	2010	2009	2008	Agree*	Neutral	Disagree*	Ν
Purchasing textbooks through TROY Virtual Book Store is convenient.	1	18	5	8	15	87.7%	6.6%	5.7%	122
I am receiving a quality education at Troy University.	2	1	3	1	1	87.0%	6.9%	6.1%	131

Appendix 7.1. New Student Perceptions about Troy University - eTROY
Five Year Trend from Fall 2008 through Fall 2012

Total respondente – Tito			Ag	ree					Disa	gree		
Academic programs, services, and												
administration	FA12		FA10	FA09	FA08	Diff	FA12	FA11	FA10	FA09	FA08	Diff
Purchasing textbooks through Virtual BookStore is convenient.	87.7%	72.6%	81.7%	79.6%	69.6%	18.1%	5.7%	11.1%	8.2%	9.8%	9.2%	-3.5%
I am receiving a quality education at Troy University.	87.0%	85.7%	84.9%	86.5%	83.3%	3.7%	6.1%	3.9%	8.0%	7.2%	4.5%	1.6%
Classes are offered at convenient times.	85.8%	85.6%	86.8%	84.8%	76.2%	9.6%	4.2%	3.0%	6.3%	8.6%	4.5%	-0.3%
The semester/term format accommodates my learning.	85.7%	82.6%	85.5%	85.5%	79.6%	6.1%	5.3%	5.4%	6.9%	7.2%	5.4%	-0.1%
I would recommend TROY to a friend	84.5%	80.1%	83.7%	85.2%	81.7%	2.8%	7.0%	7.7%	11.7%	9.5%	7.0%	0.0%
TROY personnel are knowledgeable and helpful.	84.3%	81.6%	74.7%	77.8%	76.0%	8.3%	11.9%	8.9%	15.2%	11.3%	13.0%	-1.1%
The University offers a variety of majors at my location.	83.7%	79.1%	79.8%	80.0%	70.0%	13.7%	6.5%	7.5%	9.6%	9.9%	8.4%	-1.9%
The tuition payment plan is beneficial for students.	82.4%	70.9%	76.1%	74.8%	58.9%	23.5%	6.5%	6.0%	6.6%	8.1%	6.8%	-0.3%
Class drop/add procedures are appropriate.	82.4%	79.6%	80.4%	78.0%	65.0%	17.4%	5.0%	4.1%	7.6%	7.8%	6.3%	-1.3%
Faculty care about students as individuals.	81.3%	78.6%	71.8%	75.5%	72.4%	8.9%	10.4%	6.5%	11.7%	10.6%	8.6%	1.8%
Sufficient financial aid options are available.	80.8%	72.6%	77.7%	76.8%	63.3%	17.5%	7.5%	10.3%	9.3%	11.5%	8.5%	-1.0%
I feel that the campus is a safe and secure environment.	80.6%	73.7%	70.9%	71.4%	72.2%	8.4%	9.7%	10.9%	13.7%	12.3%	10.6%	-0.9%
The bill that I received from the University was easily understood.	80.6%	83.3%	79.6%	76.5%	N/A	4.1%	6.5%	4.2%	8.3%	10.4%	N/A	-3.9%
The online registration process is user-friendly.	80.2%	81.0%	79.6%	75.3%	72.9%	7.3%	12.2%	9.2%	11.4%	14.8%	12.3%	-0.1%
The online Schedule of Classes is informative and easy to follow.	80.0%	82.7%	81.3%	84.2%	79.6%	0.4%	10.8%	9.0%	10.1%	7.9%	8.6%	2.2%
Troy University has a good reputation in my community.	78.3%	79.9%	80.2%	81.1%	72.0%	6.3%	6.7%	3.5%	7.4%	7.2%	5.2%	1.5%
Reg. dates, times, and procedures were made clear to me.	77.6%	82.6%	78.0%	77.8%	74.9%	2.7%	12.7%	11.6%	14.2%	14.5%	12.7%	0.0%
The classes I attend are well organized and well taught.	72.2%	77.2%	76.0%	79.1%	73.8%	-1.6%	13.5%	11.0%	13.3%	11.4%	7.9%	5.6%
Academic advising is adequate.	71.2%	71.8%	65.2%	67.0%	59.8%	11.4%	17.4%	11.5%	19.6%	17.0%	18.1%	-0.7%

Appendix 7.1. New Student Perceptions about Troy University - eTROY Five Year Trend from Fall 2008 through Fall 2012

	Agree						Disagree					
Academic programs, services, and												
administration	FA12	FA11	FA10	FA09	FA08	Diff	FA12	FA11	FA10	FA09	FA08	Diff
Class information provided prior to enrollment was helpful.	71.0%	68.0%	70.1%	79.3%	70.4%	0.6%	14.5%	15.7%	14.7%	11.2%	14.4%	0.1%
The printed Schedule of Classes is informative and easy to follow.	70.3%	76.6%	77.4%	78.7%	61.8%	8.5%	12.1%	3.2%	7.3%	7.3%	5.2%	6.9%
The on-site registration process is user-friendly.	70.0%	64.4%	72.6%	70.0%	44.4%	25.6%	6.3%	7.7%	8.5%	9.3%	6.4%	-0.1%
On-campus bookstore hours are convenient for students.	62.3%	57.3%	62.7%	63.3%	28.5%	33.8%	5.8%	5.3%	7.2%	6.1%	3.2%	2.6%
Tutorial services are sufficient.	62.2%	59.4%	68.3%	64.6%	37.9%	24.3%	6.1%	7.9%	8.1%	9.5%	6.3%	-0.2%
Students seldom get the "run around" when seeking information.	62.1%	57.5%	55.8%	59.5%	51.0%	11.1%	27.3%	24.2%	29.9%	25.3%	27.3%	0.0%
Student organizations are available for my participation.	57.1%	49.4%	57.9%	55.4%	26.5%	30.6%	10.4%	11.4%	13.3%	11.0%	6.3%	4.1%
I feel that the campus is a safe and secure environment	51.9%	53.1%	61.2%	N/A	N/A	-9.3%	7.7%	6.3%	4.2%	N/A	N/A	3.5%
Student recreational opportunities and facilities have met my expectations	47.1%	43.4%	46.6%	N/A	N/A	0.5%	11.8%	5.7%	6.8%	N/A	N/A	5.0%
Campus housing met my expectations upon arriving to campus.	37.5%	37.0%	39.1%	39.0%	N/A	-1.5%	7.5%	6.5%	8.6%	6.1%	N/A	1.4%

^{*} Notes: Agree = Agree + Strongly Agree; Disagree = Disagree + Strongly Disagree (in 2009 Neutral values were handled differently.)

Data sorted descending by level of agreement.

N/A responses and missing values were not included in the analysis.

Academic programs, services, and administration TROY personnel are knowledgeable and helpful.

2012 2011 2010 2009 2008 Agree* Neutral Disagree* N
1 4 6 7 6 89.1% 6.1% 4.8% 147

Academic programs, services, and administration TROY personnel are knowledgeable and helpful. The semester/term format accommodates my	89.1%	81.2%	83.6%	FA08 76.5% 81.6%	12.6%	4.8%	10.6%	7.7%	FA08 10.4% 4.6%	
learning.										

Appendix 8.1. New Student Perceptions about Troy University - College of Arts & Sciences
Five Year Trend from Fall 2008 through Fall 2012

	Agree						Disagree					
Academic programs, services, and												
administration	FA12	FA11	FA10	FA09	FA08	Diff	FA12	FA11	FA10	FA09	FA08	Diff
Purchasing textbooks through Virtual Book Store is convenient.	75.8%	66.7%	69.5%	69.4%	60.8%	15.0%	6.5%	8.1%	9.9%	9.3%	8.4%	-1.9%
On-campus bookstore hours are convenient for students.	75.4%	72.8%	68.5%	68.8%	33.2%	42.2%	8.8%	3.7%	9.3%	7.6%	4.9%	3.9%
I feel that the campus is a safe and secure environment	71.7%	72.0%	72.2%	N/A	N/A	-0.5%	2.8%	8.3%	7.9%	N/A	N/A	-5.1%
Class information provided prior to enrollment was helpful.	70.5%	70.8%	69.3%	78.6%	69.9%	0.6%	11.0%	13.7%	14.6%	9.5%	13.3%	-2.3%
Student organizations are available for my participation.	69.9%	70.1%	64.9%	60.2%	30.1%	39.8%	9.7%	10.9%	10.1%	10.5%	7.3%	2.4%
Tutorial services are sufficient.	68.8%	67.4%	64.8%	65.0%	64.7%	4.1%	2.8%	9.3%	10.2%	8.7%	6.2%	-3.4%
The on-site registration process is user-friendly.	68.5%	66.0%	70.3%	74.6%	50.9%	17.6%	7.4%	9.9%	13.1%	7.7%	5.3%	2.1%
Students seldom get the "run around" when seeking information.	60.0%	52.3%	60.2%	61.3%	54.0%	6.0%	22.8%	25.0%	23.2%	20.4%	24.3%	-1.5%
Student recreational opportunities and facilities have met my expectations.	58.2%	57.0%	56.7%	N/A	N/A	1.5%	8.8%	12.3%	8.2%	N/A	N/A	0.6%
Campus housing met my expectations upon arriving to campus.	49.3%	46.8%	41.2%	38.5%	N/A	10.8%	7.0%	13.8%	16.2%	14.4%	N/A	-7.4%

^{*} Notes: Agree = Agree + Strongly Agree; Disagree = Disagree + Strongly Disagree (in 2009 Neutral values were handled differently.)

Data sorted descending by level of agreement.

N/A responses and missing values were not included in the analysis.

Academic programs, services, and administration

2012 2011 2010 2009 2008 Agree* Neutral Disagree* N

Reg. dates, times, and procedures were made clear to me prior to enrollment.

1 17 10 8 7 90.5% 4.2% 5.3% 95

Academic programs, services, and													
administration	FA12	FA11	FA10	FA09	FA08	Diff	FA12	FA11	FA10	FA09	FA08	Diff	
Reg. dates, times, and procedures were made	90.5%	74.6%	76.9%	77.7%	74.0%	16.5%	5.3%	17.2%	13.2%	14.3%	13.6%	-8.3%	
clear to me.													
The semester/term format accommodates my	90.3%	82.4%	85.8%	85.6%	81.0%	9.3%	2.2%	6.7%	5.9%	7.7%	5.7%	-3.5%	
learning.													
I am receiving a quality education at Troy	90.3%	82.6%	84.7%	85.2%	80.4%	9.9%	3.2%	5.8%	6.1%	7.5%	6.0%	-2.8%	
University.													
TROY personnel are knowledgeable and helpful.	87.6%	77.4%	76.9%	78.6%	77.1%	10.5%	6.2%	10.5%	14.5%	11.5%	13.4%	-7.2%	
The University offers a variety of majors at my					72.0%						9.5%		
location.													

Appendix 9.1. New Student Perceptions about Troy University - College of Business Five Year Trend from Fall 2008 through Fall 2012

			Ag	ree		Disagree							
Academic programs, services, and													
administration	FA12	FA11	FA10	FA09	FA08	Diff	FA12	FA11	FA10	FA09	FA08	Diff	
The classes I attend are well organized and well	75.3%	68.4%	74.8%	76.3%	75.1%	0.2%	10.8%	11.1%	11.0%	11.1%	10.6%	0.2%	
taught.													
I feel I can talk to faculty about my academic concerns.	75.0%	75.8%	73.0%	72.0%	72.9%	2.1%	9.4%	13.7%	9.9%	11.9%	12.5%	-3.1%	
Class information provided prior to enrollment was helpful.	75.0%	68.0%	67.9%	75.4%	68.5%	6.5%	10.4%	18.0%	13.2%	12.4%	15.6%	-5.2%	
On-campus bookstore hours are convenient for students.	74.0%	68.2%	64.7%	65.6%	40.3%	33.7%	1.4%	9.4%	11.6%	10.7%	6.6%	-5.2%	
The on-site registration process is user-friendly.	72.2%	71.7%	69.6%	73.6%	51.8%	20.4%	5.1%	12.0%	9.6%	12.3%	9.5%	-4.4%	
Student organizations are available for my	71.6%	61.7%	62.3%	60.6%	37.0%	34.6%	2.7%	11.1%	11.2%	12.2%	7.3%	-4.6%	
participation.													
Student recreational opportunities and facilities have met my expectations	64.6%	57.8%	55.5%	N/A	N/A	9.1%	1.5%	15.6%	11.6%	N/A	N/A	-10.1%	
Tutorial services are sufficient.	63.3%	59.8%	66.8%	63.1%	40.8%	22.5%	5.1%	11.5%	8.6%	10.8%	7.7%	-2.6%	
Students seldom get the "run around" when seeking information.	60.2%	57.0%	55.6%	59.5%	52.9%	7.3%	23.7%	27.3%	27.8%	24.5%	24.7%	-1.0%	
Campus housing met my expectations upon	48.9%	44.0%	38.7%	37.7%	N/A	11.2%	10.6%	18.0%	12.9%	15.2%	N/A	-4.6%	
arriving to campus.													

^{*} Notes: Agree = Agree + Strongly Agree; Disagree = Disagree + Strongly Disagree (in 2009 Neutral values were handled differently.)

Data sorted descending by level of agreement.

N/A responses and missing values were not included in the analysis.

Academic programs, services, and administration	2012	2011	2010	2009	2008	Agree*	Neutral	Disagree*	Ν
I would recommend TROY to a friend who is planning to go to college.	1	4	7	1	3	89.6%	4.2%	6.3%	93
I feel I can talk to faculty about my academic concerns.	2	9	16	12	7	86.1%	5.0%	8.9%	96
I am receiving a quality education at Troy University.	3	2	3	3	1	85.4%	8.3%	6.3%	79

Academic programs, services, and												
administration	FA12	FA11	FA10	FA09	FA08	Diff	FA12	FA11	FA10	FA09	FA08	Diff
I would recommend TROY to a friend	89.6%	81.6%	77.5%	86.4%	76.2%	13.4%	6.3%	10.2%	13.9%	8.6%	10.3%	-4.0%
I feel I can talk to faculty about my academic concerns.	86.1%	78.2%	73.9%	79.2%	73.7%	12.4%	8.9%	8.9%	11.8%	9.7%	10.0%	-1.1%
I am receiving a quality education at Troy University.	85.4%	85.9%	81.3%	85.3%	79.0%	6.4%	6.3%	7.1%	8.1%	6.1%	5.3%	1.0%
TROY personnel are knowledgeable and helpful.	85.1%	80.0%	76.5%	82.1%	75.4%	9.7%	11.9%	8.0%	16.0%	11.0%	13.2%	-1.3%
The semester/term format accommodates my learning.	85.0%	79.6%	82.2%	82.3%	76.9%	8.1%	6.0%	8.2%	8.4%	7.4%	7.1%	-1.1%
The printed Schedule of Classes is informative and easy to follow.	84.4%	77.7%	79.4%	85.1%	72.6%	11.8%	7.8%	10.6%	10.8%	6.9%	6.4%	1.4%
Faculty care about students as individuals.	83.2%	87.0%	73.7%	79.0%	73.0%	10.2%	6.9%	9.0%	14.1%	8.8%	10.3%	-3.4%
Troy University has a good reputation in my community.	82.3%	80.9%	82.0%	85.6%	72.6%	9.7%	8.3%	7.4%	9.7%	6.8%	6.4%	1.9%
I feel that the campus is a safe and secure environment	80.2%	71.9%	78.6%	N/A	N/A	1.6%	11.1%	9.0%	9.8%	N/A	N/A	1.3%
The bill that I received from the University was easily understood.	78.4%	72.2%	79.5%	77.9%	N/A	0.5%	6.8%	12.2%	11.9%	9.1%	N/A	-2.3%
The University offers a variety of majors at my location.	77.1%	79.8%	75.4%	75.2%	64.8%	12.3%	11.5%	11.7%	12.1%	12.2%	11.7%	-0.2%
I feel that the campus is a safe and secure environment.	75.8%	66.0%	68.8%	74.8%	63.7%	12.1%	13.1%	14.0%	16.8%	12.2%	16.0%	-2.9%
The classes I attend are well organized and well taught.	75.5%	81.8%	74.2%	80.3%	75.4%	0.1%	9.2%	7.1%	13.4%	9.6%	8.5%	0.7%
Sufficient financial aid options are available.	74.7%	67.4%	75.9%	74.6%	63.3%	11.4%	13.1%	15.8%	13.1%	12.4%	13.5%	-0.4%
C drop/addemicc Scrlasses apmicThemmouals0	80.3%	81.6%	74.7%	13.1%	64.8%			0.5%	8.9%	9.0%	9.2%	9.2%

1.4%

Appendix 10.1. New Student Perceptions about Troy University - College of Education Five Year Trend from Fall 2008 through Fall 2012

			Ag	ree		Disagree							
Academic programs, services, and													
administration	FA12	FA11	FA10	FA09	FA08	Diff	FA12	FA11	FA10	FA09	FA08	Diff	
Student organizations are available for my participation.	69.9%	69.4%	64.8%	61.6%	38.1%	31.8%	8.4%	9.4%	13.6%	9.8%	8.2%	0.2%	
Reg. dates, times, and procedures were made clear to me.	69.7%	71.4%	69.7%	80.2%	69.0%	0.7%	16.2%	16.3%	19.9%	11.3%	18.5%	-2.3%	
Class information provided prior to enrollment was helpful.	67.3%	70.7%	68.2%	73.3%	61.2%	6.1%	12.2%	16.2%	19.9%	12.5%	21.0%	-8.8%	
On-campus bookstore hours are convenient for students.	67.1%	75.9%	73.1%	73.3%	43.8%	23.3%	19.0%	11.4%	10.0%	8.4%	6.4%	12.6%	
Student recreational opportunities and facilities have met my expectations	66.2%	61.8%	56.6%	N/A	N/A	9.6%	7.4%	13.2%	11.5%	N/A	N/A	-4.1%	
The on-site registration process is user-friendly.	65.8%	68.9%	65.9%	75.9%	58.0%	7.8%	11.4%	11.1%	17.0%	9.9%	7.8%	3.6%	
The online Schedule of Classes is informative and easy to follow.	63.4%	76.6%	75.4%	79.9%	64.8%	-1.4%	16.1%	11.7%	12.8%	8.8%	9.3%	6.8%	
The online registration process is user-friendly.	61.3%	68.9%	64.0%	74.0%	56.2%	5.1%	17.2%	15.6%	20.6%	11.3%	10.0%	7.2%	
Tutorial services are sufficient.	58.7%	65.4%	62.3%	63.8%	36.3%	22.4%	10.7%	10.3%	9.9%	8.9%	6.0%	4.7%	
Students seldom get the "run around" when seeking information.	52.6%	57.6%	56.3%	63.9%	50.5%	2.1%	21.6%	31.3%	31.3%	21.3%	31.3%	-9.7%	
Campus housing met my expectations upon arriving to campus.	45.5%	46.0%	40.9%	39.6%	N/A	5.9%	9.1%	28.0%	19.3%	16.5%	N/A	-7.4%	

^{*} Notes: Agree = Agree + Strongly Agree; Disagree = Disagree + Strongly Disagree (in 2009 Neutral values were handled differently.)

Data sorted descending by level of agreement.

N/A responses and missing values were not included in the analysis.

Appendix 11. 2012 New Student Perceptions about Troy University - College of Communication & Fine Arts Ranked by Agreement

·		R	anking	ıs					
Academic programs, services, and administration	2012	2011	2010	2009	2008	Agree*	Neutral	Disagree*	Ν
I am receiving a quality education at Troy University.	1	1	9	4	1	91.9%	0.0%	8.1%	37
I feel I can talk to faculty about my academic concerns.	2	6	14	11	11	89.5%	2.6%	7.9%	38
The semester/term format at my location accommodates my learning.	3	4	8	3	7	88.9%	5.6%	5.6%	36
TROY personnel are knowledgeable and helpful.	4	15	19	2	9	86.8%	2.6%	10.5%	38
Troy University has a good reputation in my community.	5	5	10	5	5	86.1%	2.8%	11.1%	36
Faculty care about students as individuals.	6	14	6	7	6	84.2%	10.5%	5.3%	38
The University offers a variety of majors at my location.	7	2	7	1	8	83.8%	5.4%	10.8%	37
Student organizations are available for my participation.	8	7	1	6	13	82.9%	2.9%	14.3%	35
The printed Schedule of Classes is informative and easy to follow.	9	9	3	9	10	82.4%	8.8%	8.8%	34
I would recommend Troy University to a friend who is planning to go to college.	10	3	15	8	3	81.1%	10.8%	8.1%	37
Class drop/add procedures are appropriate.	11	12	24	19	23	79.4%	11.8%	8.8%	34
I feel that the campus is a safe and secure environment	12	10	4	N/A	N/A	74.3%	14.3%	11.4%	35
The classes I attend are well organized and well taught.	13	8	22	13	4	73.7%	10.5%	15.8%	38
Academic advising is adequate.	14	16	18	18	21	73.0%	10.8%	16.2%	37
The tuition payment plan is beneficial for students.	15	20	17	14	17	71.9%	15.6%	12.5%	32
The online Schedule of Classes is informative and easy to follow.	16	18	12	17	16	71.9%	15.6%	12.5%	32
The bill that I received from the University was easily understood.	17	13	28	20	N/A	70.6%	11.8%	17.6%	34
On-campus bookstore hours are convenient for students.	18	23	13	21	18	70.3%	16.2%	13.5%	37
Sufficient financial aid options are available.	19	19	2	12	20	68.6%	14.3%	17.1%	35
Classes are offered at convenient times.	20	11	16	15	2	66.7%	13.9%	19.4%	36
The online registration process is user-friendly.	21	26	21	24	14	64.5%	22.6%	12.9%	31
Student recreational opportunities and facilities have met my expectations.	22	17	5	N/A	N/A	64.5%	16.1%	19.4%	31
Reg. dates, times, and procedures were made clear to me prior to enrollment.	23	22	23	10	12	63.2%	21.1%	15.8%	38
Class information provided prior to enrollment was helpful.	24	21	25	22	15	61.1%	19.4%	19.4%	36
Tutorial services are sufficient.	25	25	20	23	22	58.6%	27.6%	13.8%	29
The on-site registration process is user-friendly.	26	24	29	16	19	53.3%	33.3%	13.3%	30
Purchasing textbooks through TROY Virtual Book Store is convenient.	27	29	11	25	24	51.7%	24.1%	24.1%	29
Campus housing met my expectations upon arriving to campus.	28	27	26	26	N/A	51.6%	25.8%	22.6%	31
Students seldom get the "run around" when seeking information.	29	28	27	27	25	45.7%	25.7%	28.6%	35

^{*} Notes: Agree = Agree + Strongly Agree; Disagree = Disagree + Strongly Disagree N/A responses and missing values were not included in the analysis.

Appendix 11.1. New Student Perceptions about Troy University - College of Communication & Fine Arts
Five Year Trend from Fall 2008 through Fall 2012

			Ag	ree			Disagree						
Academic programs, services, and	=		=	=4.00		D.//	= 1.10		=			D.//	
administration	FA12	FA11	FA10	FA09	FA08	Diff				FA09	FA08	Diff	
I am receiving a quality education at Troy University.	91.9%	83.3%	85.3%	87.3%	91.5%	0.4%	8.1%	10.4%	5.9%	6.6%	4.3%	3.8%	
I feel I can talk to faculty about my academic	89 5%	74.0%	79 4%	74 6%	72 3%	17.2%	7 9%	18.0%	11.8%	10.5%	12.8%	-4.9%	
concerns.	00.070	74.070	70.470	7 4.0 70	72.070	17.270	7.570	10.070	11.070	10.070	12.070	4.5 70	
The semester/term format at my location	88.9%	78.7%	87.1%	79.6%	80.9%	8.0%	5.6%	10.6%	0.0%	8.0%	4.3%	1.3%	
accommodates my learning.													
TROY personnel are knowledgeable and helpful.		68.0%							11.8%		8.5%	2.0%	
Troy University has a good reputation in my	86.1%	78.3%	83.3%	83.5%	83.0%	3.1%	11.1%	13.0%	3.3%	5.5%	4.3%	6.8%	
community.													
Faculty care about students as individuals.	94 20/	68.0%	00 20/	74 50/	90 00/	3.3%	F 20/	18.0%	0 00/	11.3%	8.5%	-3.2%	
The University offers a variety of majors at my		81.3%				2.9%		12.5%	3.0%		8.5%	2.3%	
location.	00.070	01.070	07.570	00.7 70	00.570	2.570	10.070	12.570	3.070	0.470	0.570	2.570	
Student organizations are available for my	82.9%	73.9%	92.9%	69.8%	72.3%	10.6%	14.3%	17.4%	3.6%	12.2%	8.5%	5.8%	
participation.													
The printed Schedule of Classes is informative and	82.4%	72.9%	90.0%	80.3%	74.5%	7.9%	8.8%	14.6%	0.0%	9.4%	8.5%	0.3%	
easy to follow.													
I would recommend TROY to a friend	81.1%	79.6%	78.8%	84.0%	87.2%	-6.1%	8.1%	12.2%	9.1%	8.4%	8.5%	-0.4%	
Class drop/add procedures are appropriate.	70 /1%	69.8%	71 /10/	72 1%	53 2%	26.2%	Q Q0/	23.3%	3 6%	10.0%	10.6%	-1.8%	
I feel that the campus is a safe and secure		72.3%		N/A	N/A		11.4%		3.3%	N/A	N/A	8.1%	
environment.	74.070	72.070	30.070	14// (14// (10.770	11.470	17.070	0.070	14// (14//	0.170	
The classes I attend are well organized and well	73.7%	72.9%	73.5%	77.1%	85.1%	-11.4%	15.8%	14.6%	11.8%	10.8%	10.6%	5.2%	
taught.													
Academic advising is adequate.		66.7%							16.1%	14.7%	19.1%	-2.9%	
The tuition payment plan is beneficial for students.	71.9%	62.8%	78.6%	78.3%	68.1%	3.8%	12.5%	18.6%	0.0%	9.4%	2.1%	10.4%	
The online Cohodule of Classes is informative and	74.00/	CE 10/	90.69/	74 40/	60.40/	2.00/	10 50/	10.60/	C E0/	11 00/	4 20/	0.20/	
The online Schedule of Classes is informative and easy to follow.	71.9%	65.1%	60.6%	74.4%	00.1%	3.0%	12.5%	10.0%	0.5%	11.8%	4.3%	8.2%	
The bill that I received from the University was	70.6%	69.6%	61.3%	76.6%	N/A	-6.0%	17.6%	30.4%	6.5%	12.4%	N/A	5.2%	
easily understood.	. 5.570	22.070	20,0	. 5.5,6	. 4,, (5.576		20.170	2.070	, 0	,, .	0.273	
On-campus bookstore hours are convenient for	70.3%	56.5%	80.6%	71.1%	68.1%	2.2%	13.5%	23.9%	6.5%	10.5%	10.6%	2.9%	
students.													

Appendix 11.1. New Student Perceptions about Troy University - College of Communication & Fine Arts
Five Year Trend from Fall 2008 through Fall 2012

			Ag	ree		Disagree								
Academic programs, services, and														
administration	FA12	FA11	FA10	FA09	FA08	Diff	FA12	FA11	FA10	FA09	FA08	Diff		
Sufficient financial aid options are available.	68.6%	64.0%	90.3%	73.6%	63.8%	4.8%	17.1%	18.0%	0.0%	10.8%	8.5%	8.6%		
Classes are offered at convenient times.	66.7%	70.8%	78.8%	83.2%	87.2%	-20.5%	19.4%	16.7%	3.0%	9.5%	4.3%	15.1%		
The online registration process is user-friendly.	64.5%	45.8%	74.2%	73.5%	70.2%	-5.7%	12.9%	33.3%	6.5%	12.2%	12.8%	0.1%		
Student recreational opportunities and facilities have met my expectations.	64.5%	66.7%	88.9%	N/A	N/A	-24.4%	19.4%	23.1%	3.7%	N/A	N/A	15.7%		
Reg. dates, times, and procedures were made clear to me.	63.2%	59.2%	72.7%	79.5%	72.3%	-9.1%	15.8%	32.7%	6.1%	13.1%	17.0%	-1.2%		
Class information provided prior to enrollment was helpful.	61.1%	61.2%	70.6%	68.6%	70.2%	-9.1%	19.4%	20.4%	5.9%	17.9%	17.0%	2.4%		
Tutorial services are sufficient.	58.6%	52.9%	75.0%	65.1%	55.3%	3.3%	13.8%	29.4%	8.3%	8.1%	2.1%	11.7%		
The on-site registration process is user-friendly.	53.3%	55.3%	60.7%	76.0%	66.0%	-12.7%	13.3%	27.7%	14.3%	12.5%	6.4%	6.9%		
Purchasing textbooks through Virtual Book Store is convenient.	51.7%	37.8%	83.3%	71.6%	44.7%	7.0%	24.1%	27.0%	4.2%	10.9%	6.4%	17.7%		
Campus housing met my expectations upon arriving to campus.	51.6%	39.5%	70.0%	46.6%	N/A	5.0%	22.6%	39.5%	10.0%	19.8%	N/A	2.8%		
Students seldom get the "run around" when seeking information.	45.7%	38.8%	62.5%	56.4%	42.6%	3.1%	28.6%	30.6%	28.1%	23.1%	31.9%	-3.3%		

^{*} Notes: Agree = Agree + Strongly Agree; Disagree = Disagree + Strongly Disagree (in 2009 Neutral values were handled differently.)

Data sorted descending by level of agreement.

N/A responses and missing values were not included in the analysis.

Appendix 12. 2012 New Student Perceptions about Troy University - College of Health & Human Service
Ranked by Agreement Level

	Rankings 2012 2011 2010 2009 2008 Agree* Neutral Disagree*								
Academic programs, services, and administration	2012	2011	2010	2009	2008	Agree*	Neutral	Disagree*	N
I am receiving a quality education at Troy University.	1	1	1	1	1	95.3%	1.6%	3.1%	128
The printed Schedule of Classes is informative and easy to follow.	2	8	5	7	11	91.8%	5.7%	2.5%	122
The semester/term format at my location accommodates my learning.	3	6	3	8	3	90.5%	6.3%	3.2%	126
The University offers a variety of majors at my location.	4	9	10	6	8	90.2%	4.1%	5.7%	122
I would recommend TROY to a friend who is planning to go to college.	5	3	6	2	2	89.1%	6.3%	4.7%	128
Troy University has a good reputation in my community.	6	2	2	3	6	88.6%	8.1%	3.3%	123
Class drop/add procedures are appropriate.	7	17	21	19	20	88.5%	8.8%	2.7%	113
TROY personnel are knowledgeable and helpful.	8	5	9	5	4	88.3%	5.5%	6.3%	128
Faculty care about students as individuals.	9	4	11	15	5	86.7%	8.6%	4.7%	128
The bill that I received from the University was easily understood.	10	11	13	12	N/A	86.1%	9.0%	4.9%	122
I feel I can talk to faculty about my academic concerns.	11	13	14	14	7	85.9%	7.0%	7.0%	128
On-campus bookstore hours are convenient for students.	12	14	18	21	21	85.3%	10.1%	4.6%	109
Classes are offered at convenient times.	13	12	4	4	12	84.0%	8.8%	7.2%	125
Student organizations are available for my participation.	14	24	20	22	25	83.2%	11.5%	5.3%	113
Tutorial services are sufficient.	15	27	26	25	24	82.6%	13.8%	3.7%	109
The online Schedule of Classes is informative and easy to follow.	16	18	12	16	17	82.1%	12.8%	5.1%	117
Reg. dates, times, and procedures were made clear to me prior to enrollment.	17	21	15	9	9	82.0%	10.2%	7.8%	128
Sufficient financial aid options are available.	18	16	16	17	16	81.8%	7.4%	10.7%	121
Academic advising is adequate.	19	15	19	23	13	81.5%	7.3%	11.3%	124
The classes I attend are well organized and well taught.	20	7	17	11	10	81.0%	9.5%	9.5%	126
I feel that the campus is a safe and secure environment	21	10	8	N/A	N/A	80.5%	15.9%	3.5%	113
The online registration process is user-friendly.	22	23	22	18	22	78.1%	14.0%	7.9%	114
The tuition payment plan is beneficial for students.	23	19	7	10	14	77.8%	15.4%	6.8%	117
Class information provided prior to enrollment was helpful.	24	20	23	24	15	74.8%	16.5%	8.7%	127
The on-site registration process is user-friendly.	25	22	25	13	19	74.8%	15.3%	9.9%	111
Purchasing textbooks through TROY Virtual Book Store is convenient.	26	26	24	20	23	74.5%	19.8%	5.7%	106
Student recreational opportunities and facilities have met my expectations.	27	25	27	N/A	N/A	74.3%	18.8%	6.9%	101
Campus housing met my expectations upon arriving to campus.	28	29	29	27	N/A	61.5%	19.8%	18.8%	96
Students seldom get the "run around" when seeking information.	29	28	28	26	18	59.7%	20.2%	20.2%	119

^{*} Notes: Agree = Agree + Strongly Agree; Disagree = Disagree + Strongly Disagree N/A responses and missing values were not included in the analysis.

Academic programs, services, and administration

FA12 FA11 FA10 FA09 FA08 Diff FA12 FA11 FA10 FA09 FA08 Diff

Appendix 12.1. New Student Perceptions about Troy University - College of Health & Human Service Five Year Trend from Fall 2008 through Fall 2012

			Ag	ree		Disagree							
Academic programs, services, and													
administration	FA12	FA11	FA10	FA09	FA08	Diff	FA12	FA11	FA10	FA09	FA08	Diff	
The classes I attend are well organized and well taught.	81.0%	76.1%	73.6%	77.1%	75.3%	5.7%	9.5%	14.2%	15.3%	10.8%	6.5%	3.0%	
I feel that the campus is a safe and secure environment.	80.5%	75.2%	78.7%	N/A	N/A	1.8%	3.5%	9.9%	6.3%	N/A	N/A	-2.8%	
The online registration process is user-friendly.	78.1%	66.4%	67.1%	73.5%	56.5%	21.6%	7.9%	21.5%	16.1%	12.2%	11.2%	-3.3%	
The tuition payment plan is beneficial for students.	77.8%				68.2%	9.6%	6.8%	14.5%	6.8%	9.4%	7.1%	-0.3%	
Class information provided prior to enrollment was helpful.	74.8%	68.6%	66.9%	68.6%	68.2%	6.6%	8.7%	13.6%	16.6%	17.9%	15.3%	-6.6%	
The on-site registration process is user-friendly.	74.8%	66.7%	66.2%	76.0%	61.8%	13.0%	9.9%	19.6%	15.2%	12.5%	6.5%	3.4%	
Purchasing textbooks through Virtual Book Store is convenient.	74.5%	62.4%	66.4%	71.6%	54.1%	20.4%	5.7%	20.4%	10.4%	10.9%	8.8%	-3.1%	
Student recreational opportunities and facilities have met my expectations.	74.3%	65.2%	62.6%	N/A	N/A	11.7%	6.9%	16.9%	10.1%	N/A	N/A	-3.2%	
Campus housing met my expectations upon arriving to campus.	61.5%	46.3%	44.0%	46.6%	N/A	14.9%	18.8%	23.9%	16.0%	19.8%	N/A	-1.0%	
Students seldom get the "run around" when seeking information.	59.7%	52.1%	53.1%	56.4%	62.4%	-2.7%	20.2%	27.4%	32.1%	23.1%	16.5%	3.7%	

^{*} Notes: Agree = Agree + Strongly Agree; Disagree = Disagree + Strongly Disagree (in 2009 Neutral values were handled differently.)

Data sorted descending by level of agreement.

N/A responses and missing values were not included in the analysis.

Academic programs, services, and administration	2012	2011	2010	2009	2008	Agree*	Neutral	Disagree*	Ν
I am receiving a quality education at Troy University.	1	1	1	1	1	90.1%	6.3%	3.6%	394
TROY personnel are knowledgeable and helpful.	2	6	8	6	5	88.3%	5.0%	6.7%	403
The semester/term format at my location accommodates my learning.	3	4	2	4	2	88.3%	8.6%	3.0%	394
I would recommend TROY to a friend who is planning to go to college.	4	2	3	2	3	87.2%	6.9%	5.9%	391
The University offers a variety of majors at my location.	5	7	6	8	10	86.0%	7.9%	6.1%	392
Troy University has a good reputation in my community.	6	3	4	3	4	85.3%	8.9%	5.8%	381
The printed Schedule of Classes is informative and easy to follow.	7	9	5	5	13	84.7%	8.2%	7.1%	366
Faculty care about students as individuals.	8	5	17	12	7	83.3%	11.2%	5.5%	402
I feel I can talk to faculty about my academic concerns.	9	8	12	17	9	83.1%	10.2%	6.7%	402
Sufficient financial aid options are available.	10	14	10	14	15	80.7%	10.8%	8.5%	389
Classes are offered at convenient times.	11	11	7	7	6	80.3%	9.7%	10.0%	390
Class drop/add procedures are appropriate.	12	12	11	15	18	80.2%	15.4%	4.3%	369
Reg. dates, times, and procedures were made clear to me prior to enrollment.	13	18	16	10	11	79.3%	10.8%	10.0%	400
Academic advising is adequate.	14	19	22	23	16	77.9%	12.2%	9.9%	394
The bill that I received from the University was easily understood.	15	13	14	16	N/A	77.8%	15.4%	6.7%	356
On-campus bookstore hours are convenient for students.	16	17	19	21	23	77.3%	13.7%	9.0%	343
The classes I attend are well organized and well taught.	17	10	15	9	8	77.0%	14.4%	8.6%	395
Student organizations are available for my participation.	18	21	23	24	25	76.6%	16.5%	6.8%	351

Appendix 13.1. New Student Perceptions about Troy University - Undergraduate Students Five Year Trend from Fall 2008 through Fall 2012

·			Ag	ree		Disagree							
Academic programs, services, and													
administration	FA12		FA10		FA08	Diff			FA10		FA08	Diff	
I am receiving a quality education at Troy	90.1%	86.1%	84.9%	87.6%	84.4%	5.7%	3.6%	7.0%	6.7%	6.2%	4.5%	-0.9%	
University.													
TROY personnel are knowledgeable and helpful.					77.5%	10.8%				10.3%		-3.7%	
The semester/term format accommodates my	88.3%	81.2%	84.0%	83.7%	51.9%	36.4%	3.0%	7.9%	5.8%	6.7%	4.7%	-1.7%	
learning.													
I would recommend TROY to a friend			83.5%			5.4%	5.9%		10.0%		6.8%	-0.9%	
The University offers a variety of majors at my location.	86.0%	79.6%	81.1%	79.9%	74.2%	11.8%	6.1%	9.9%	8.9%	9.4%	8.2%	-2.1%	
Troy University has a good reputation in my	85.3%	82.5%	82.2%	84.3%	78.2%	7.1%	5.8%	7.6%	6.7%	6.1%	4.5%	1.3%	
community.													
The printed Schedule of Classes is informative and	84.7%	78.7%	81.9%	81.6%	70.4%	14.3%	7.1%	9.3%	7.5%	8.5%	5.9%	1.2%	
easy to follow.													
Faculty care about students as individuals.	83.3%	81.0%	75.2%	77.2%	76.3%	7.0%	5.5%	9.2%	9.0%	9.4%	8.5%	-3.0%	
Sufficient financial aid options are available.	83.1%	78.8%	76.4%	74.9%	66.7%	16.4%	6.7%	10.1%	10.4%	10.7%	9.4%	-2.7%	
Class drop/add procedures are appropriate.	80.7%	73.7%	76.4%	74.5%	63.3%	17.4%	8.5%	13.6%	7.9%	8.2%	6.7%	1.8%	
Classes are offered at convenient times.	80.3%	76.7%	80.1%	80.0%	77.1%	3.2%	10.0%	11.1%	8.9%	9.8%	6.2%	3.8%	
I feel that the campus is a safe and secure	80.2%	74.9%	76.4%	74.2%	75.6%	4.6%	4.3%	10.6%	10.1%	10.1%	9.1%	-4.8%	
environment.													
Reg. dates, times, and procedures were made clear to me.	79.3%	71.7%	75.3%	78.4%	72.9%	6.4%	10.0%	18.6%	15.0%	12.4%	12.9%	-2.9%	
Academic advising is adequate.	77.9%	71.2%	70.1%	69.4%	64.8%	13.1%	9.9%	14.6%	16.4%	14.3%	14.9%	-5.0%	
The bill that I received from the University was			76.3%		N/A	3.4%		14.7%		11.0%	N/A	-4.3%	
easily understood.													
On-campus bookstore hours are convenient for	77.3%	72.6%	72.1%	70.7%	48.8%	28.5%	9.0%	11.3%	9.9%	9.4%	5.1%	3.9%	
students.													
The classes I attend are well organized and well	77.0%	76.8%	75.5%	79.0%	76.0%	1.0%	8.6%	11.3%	11.1%	9.9%	7.9%	0.7%	
taught.	76 69/	60.20/	60 19/	65 Q9/	43.9%	32.7%	6 90/	13.6%	8.8%	9.8%	5.6%	1.2%	
Student organizations are available for my participation.	10.0%	09.5%	09.1%	00.9%	43.5%	32.1%	0.0%	13.0%	0.0%	9.0%	5.0%	1.270	
I feel that the campus is a safe and secure environment.	76.6%	73.5%	76.9%	N/A	N/A	-0.3%	6.2%	9.2%	8.1%	N/A	N/A	-1.9%	

Appendix 13.1. New Student Perceptions about Troy University - Undergraduate Students Five Year Trend from Fall 2008 through Fall 2012

			Ag	ree					Disa	agree		
Academic programs, services, and administration	FA12	FA11	FA10	FA09	FA08	Diff	FA12	FA11	FA10	FA09	FA08	Diff
The tuition payment plan is beneficial for students.	75.9%	69.5%	74.9%	75.5%	64.7%	11.2%	7.0%	10.3%	8.2%	8.2%	7.1%	-0.1%
The online registration process is user-friendly.	73.6%	67.5%	71.3%	72.1%	62.5%	11.1%	9.2%	16.8%	14.4%	12.7%	10.1%	-0.9%
The online Schedule of Classes is informative and easy to follow.	73.3%	73.0%	76.3%	77.3%	72.2%	1.1%	9.2%	13.0%	9.6%	9.8%	8.2%	1.0%
Purchasing textbooks through Virtual Book Store is convenient.	72.5%	62.5%	70.9%	69.6%	59.8%	12.7%	7.8%	13.6%	9.1%	11.8%	7.2%	0.6%
Tutorial services are sufficient.	71.1%	64.3%	68.6%	65.6%	46.2%	246(69).5%)-6v	⁄48(11s6	6(62.5%)-65-s6((69.6%)-	6,69.5%2

Academic programs, services, and administration	2012	2011	2010	2009	2008	Agree*	Neutral	Disagree*	Ν
I would recommend TROY to a friend who is planning to go to college.	1	8	4	5	4	91.2%	5.5%	3.3%	91
The semester/term format at my location accommodates my learning.	2	5	2	2	2	91.1%	7.8%	1.1%	90
Troy University has a good reputation in my community.	3	3	7	8	12	91.0%	9.0%	0.0%	89
I am receiving a quality education at Troy University.	4	2	3	1	1	89.9%	5.6%	4.5%	89

Appendix 14.1. New Student Perceptions about Troy University - Graduate Students
Five Year Trend from Fall 2008 through Fall 2012

70ta 700pondomo – 702			Agı	ree					Disa	gree		
Academic programs, services, and												
administration	FA12		FA10		FA08		FA12	FA11	FA10		FA08	Diff
I would recommend TROY to a friend.					78.0%		3.3%	8.2%		9.3%	9.8%	
The semester/term format accommodates my	91.1%	81.7%	84.3%	84.5%	78.2%	12.9%	1.1%	5.4%	8.0%	7.0%	7.3%	-6.2%
learning.	04.004	00 40/	 0 404	20 - 2/		22 22/	0.00/			0.407		0.00/
Troy University has a good reputation in my	91.0%	82.4%	79.1%	82.5%	68.0%	23.0%	0.0%	3.3%	9.8%	6.4%	8.0%	-8.0%
community.	90.00/	02 50/	02 20/	0E 00/	90 20/	0.70/	4 E0/	4 40/	8.6%	6.3%	C 10/	1 60/
I am receiving a quality education at Troy University.	69.9%	63.5%	03.2%	65.9%	80.2%	9.7%	4.5%	4.1%	0.0%	0.3%	6.1%	-1.6%
Faculty care about students as individuals.	Q7 /10/ ₋	77 N%	76 /1%	82 N%	14.7%	72 7%	8.4%	0.0%	12.7%	8.0%	9.8%	-1.4%
i acuity care about students as individuals.	07.470	11.076	70.470	02.076	14.7 /0	12.1 /0	0.476	3.076	12.770	0.076	3.076	-1.4/0
The bill that I received from the University was	87 1%	87 1%	79.8%	80.8%	N/A	6.3%	3.5%	3.5%	7.7%	9.7%	N/A	-6.2%
easily understood.	07.170	07.170	70.070	00.070	14// (0.070	0.070	0.070	7.770	0.770	14// (0.270
TROY personnel are knowledgeable and helpful.	86.3%	75.8%	77.5%	83.2%	76.7%	9.6%	7.4%	8.1%	13.8%	8.9%	13.9%	-6.5%
I feel I can talk to faculty about my academic					72.0%			16.2%			12.0%	
concerns.												
The tuition payment plan is beneficial for students.	85.2%	73.8%	74.7%	80.6%	56.3%	28.9%	4.9%	3.8%	7.2%	7.1%	7.6%	-2.7%
Class drop/add procedures are appropriate.	85.0%	78.3%	75.1%	80.0%	56.1%	28.9%	2.5%	6.0%	8.0%	7.8%	8.4%	-5.9%
Reg. dates, times, and procedures were made	82.6%	75.8%	73.3%	81.9%	73.1%	9.5%	9.8%	8.1%	16.8%	11.7%	16.9%	-7.1%
clear to me.												
I feel that the campus is a safe and secure	82.6%	81.7%	84.6%	84.5%	78.2%	4.4%	5.8%	8.6%	8.2%	8.6%	7.1%	-1.3%
environment.	00.00/					0.404	40.007	44.004	4.4.007	40 =0/	40.407	0.00/
The classes I attend are well organized and well	82.2%	78.6%	72.9%	79.9%	74.1%	8.1%	13.3%	11.2%	14.8%	10.7%	10.4%	2.9%
taught.	00.00/	00.00/	70.70/	00.00/	CO 00/	40.00/	0.00/	0.00/	0.40/	5 00/	0.70/	4.40/
The printed Schedule of Classes is informative and	80.8%	80.6%	79.7%	83.3%	68.2%	12.6%	2.6%	8.6%	6.4%	5.9%	6.7%	-4.1%
easy to follow. The University offers a variety of majors at my	70 F9/	72 20/	60.20/	72 20/	60.20/	10.20/	12.00/	11 50/	10 10/	12 50/	13.3%	-1.3%
location.	79.5%	12.3%	09.5%	13.270	00.2%	19.5%	12.0%	14.5%	12.170	12.5%	13.3%	-1.3%
location.												
Academic advising is adequate.	78 9%	71 1%	68 3%	74 0%	62 7%	16 2%	10.0%	13 4%	16 7%	12.6%	14.7%	-4.7%
Purchasing textbooks through Virtual Book Store is											11.2%	
convenient.	. 0.070	. 1.070	30.170	. 2 70	31.070	_0.070	0.70	0.070	. 0.0 /0	7 1.0 70	/0	0.070
The online Schedule of Classes is informative and	78.3%	81.5%	77.3%	83.9%	68.8%	9.5%	8.4%	6.5%	10.3%	7.7%	8.6%	-0.2%
easy to follow.												
-							•					

Appendix 14.1. New Student Perceptions about Troy University - Graduate Students Five Year Trend from Fall 2008 through Fall 2012

			Agı	ee					Disa	gree		
Academic programs, services, and												
administration	FA12	FA11	FA10	FA09	FA08	Diff	FA12	FA11	FA10	FA09	FA08	Diff
I feel that the campus is a safe and secure	77.8%	72.3%	74.3%	N/A	N/A	3.5%	3.2%	12.3%	7.5%	N/A	N/A	-4.3%
environment.												
Sufficient financial aid options are available.	76.7%	73.3%	73.2%	78.6%	56.1%	20.6%	8.1%	4.7%	10.8%	10.9%	12.9%	-4.8%
The online registration process is user-friendly.	76.5%	73.6%	70.0%	74.7%	60.4%	16.1%	10.6%	14.9%	15.6%	13.5%	12.9%	-2.3%
Class information provided prior to enrollment was helpful.	76.3%	72.9%	69.5%	79.4%	64.9%	11.4%	9.7%	12.5%	15.4%	12.4%	19.2%	-9.5%
The on-site registration process is user-friendly.	72.2%	73.0%	70.6%	77.3%	50.8%	21.4%	5.6%	10.8%	13.2%	11.5%	8.6%	-3.0%
On-campus bookstore hours are convenient for students.	67.7%	56.9%	59.0%	63.9%	27.8%	39.9%	6.5%	8.6%	12.1%	12.1%	7.3%	-0.8%
Students seldom get the "run around" when seeking information.	67.0%	56.1%	59.9%	65.1%	53.9%	13.1%	23.1%	26.5%	27.2%	21.4%	26.3%	-3.2%
Student organizations are available for my participation.	65.1%	62.1%	55.4%	53.9%	24.9%	40.2%	11.1%	12.1%	16.4%	14.7%	10.0%	1.1%

Academic programs, services, and administration	2012	2011	2010	2009	2008	Agree*	Neutral	Disagree*	Ν
I am receiving a quality education at Troy University.	1	1	1	2	1	91.3%	5.5%	3.3%	183
The University offers a variety of majors at my location.	2	3	6	5	10	90.7%	5.5%	3.8%	183
TROY personnel are knowledgeable and helpful.	3	7	5	4	7	89.9%	5.3%	4.8%	188
The semester/term format at my location accommodates my learning.	4	6	2	7	3	87.8%	8.3%	3.9%	181
I would recommend TROY to a friend who is planning to go to college.	5	2	3	1	2	86.8%	7.1%	6.0%	182

Student organizations are available for my participation.

6 96 1853(26)(442[(86.3%)-246695.3%)-3419(440%)-1781(182)]TJ02 -1.241 Dd [(

Academic programs, services, and												
administration	FA12	FA11	FA10	FA09	FA08	Diff	FA12	FA11	FA10	FA09	FA08	Diff
I am receiving a quality education at Troy	91.3%	84.3%	86.9%	88.8%	86.8%	4.5%	3.3%	10.2%	6.9%	5.1%	2.9%	0.4%
University.												
The University offers a variety of majors at my location.	90.7%	81.4%	81.0%	84.8%	78.5%	12.2%	3.8%	8.9%	8.7%	7.4%	4.9%	-1.1%
TROY personnel are knowledgeable and helpful.	89.9%	77.5%	82.0%	85.8%	80.0%	9.9%	4.8%	12.9%	11.0%	6.6%	7.8%	-3.0%
The semester/term format accommodates my learning.	87.8%	78.0%	85.2%	82.6%	84.1%	3.7%	3.9%	10.8%	6.1%	6.2%	3.2%	0.7%
I would recommend TROY to a friend	86.8%	82.3%	85.1%	89.2%	85.6%	1.2%	6.0%	11.8%	10.1%	5.7%	5.1%	0.9%
Student organizations are available for my participation.	86.3%	75.9%	78.1%	75.9%	64.1%	22.2%	4.4%	13.8%	7.9%	7.6%	3.9%	0.5%
The printed Schedule of Classes is informative and	85.6%	75.2%	84.3%	82.0%	76.3%	9.3%	6.7%	10.7%	7.4%	8.4%	4.9%	1.8%
easy to follow. Troy University has a good reputation in my	84.1%	80.1%	80.7%	85.8%	82.0%	2.1%	6.6%	10.6%	8.3%	5.8%	3.7%	2.9%
community.												
On-campus bookstore hours are convenient for students.	82.8%	73.2%	73.4%	75.7%	64.6%	18.2%	10.6%	13.6%	12.5%	10.6%	6.1%	4.5%
Faculty care about students as individuals.	82.4%	77.0%	77.4%	78.9%	79.5%	2.9%	4.8%	12.6%	8.2%	7.8%	5.4%	-0.6%
I feel I can talk to faculty about my academic concerns.	81.9%	76.6%	77.6%	78.8%	79.8%	2.1%	6.9%	12.6%	10.1%	6.7%	6.8%	0.1%
I feel that the campus is a safe and secure environment.	81.0%	71.3%	74.8%	76.3%	65.9%	15.1%	5.7%	13.4%	8.3%	7.4%	5.9%	-0.2%
Sufficient financial aid options are available.	80.9%	72.9%	77.6%	80.0%	72.9%	8.0%	10.4%	15.7%	8.6%	8.1%	9.3%	1.1%
Classes are offered at convenient times.				83.8%		-0.7%		10.7%				3.2%
	/ -	- ,-	- /-	/ -	- /-		- /-		/ -	- / -	- 12	

Appendix 15.1. New Student Perceptions about Troy University - Undergraduate First-Time Freshmen Five Year Trend from Fall 2008 through Fall 2012

			Ag	ree					Disa	gree		
Academic programs, services, and												
administration	FA12	FA11	FA10	FA09	FA08	Diff	FA12	FA11	FA10	FA09	FA08	Diff
The classes I attend are well organized and well taught.	74.5%	75.9%	76.3%	80.6%	80.5%	-6.0%	9.8%	13.9%	10.9%	8.2%	5.4%	4.4%
Student recreational opportunities and facilities have met my expectations.	74.5%	67.0%	71.4%	N/A	N/A	3.1%	7.3%	15.8%	10.2%	N/A	N/A	-2.9%
I feel that the campus is a safe and secure environment.	74.4%	71.8%	77.1%	N/A	N/A	-2.7%	7.4%	11.5%	12.0%	N/A	N/A	-4.6%
The online Schedule of Classes is informative and easy to follow.	73.9%	67.4%	77.2%	76.5%	70.5%	3.4%	10.8%	14.2%	9.0%	9.8%	6.6%	4.2%
The online registration process is user-friendly.	71.3%	60.1%	70.5%	76.3%	62.7%	8.6%	9.8%	23.8%	15.4%	9.8%	7.8%	2.0%
Purchasing textbooks through Virtual Book Store is convenient.	68.9%	62.1%	66.5%	70.6%	58.3%	10.6%	7.9%	14.3%	11.2%	10.2%	6.3%	1.6%
The on-site registration process is user-friendly.	67.5%	65.3%	67.2%	76.2%	63.9%	3.6%	11.0%	18.8%	14.2%	6.9%	5.6%	5.4%
Class information provided prior to enrollment was helpful.		68.9%				-3.3%	12.4%	17.0%	14.2%	12.7%	12.9%	-0.5%
Campus housing met my expectations upon arriving to campus.	59.0%	49.7%	47.5%	47.9%	N/A	11.1%	17.3%	26.5%	19.8%	22.3%	N/A	-5.0%
Students seldom get the "run around" when seeking information.	48.0%	47.2%	55.8%	61.4%	54.4%	-6.4%	20.9%	28.9%	25.8%	17.7%	22.2%	-1.3%

^{*} Notes: Agree = Agree + Strongly Agree; Disagree = Disagree + Strongly Disagree (in 2009 Neutral values were handled differently.)

Data sorted descending by level of agreement.

N/A responses and missing values were not included in the analysis.

Academic programs, services, and administration	2012	2011	2010	2009	2008	Agree*	Neutral	Disagree*	Ν
I am receiving a quality education at Troy University.	1	1	2	1	1	89.1%	7.5%	3.5%	201
The semester/term format at my location accommodates my learning.	2	5	1	2	3	88.2%	9.3%	2.5%	204
I would recommend TROY to a friend who is planning to go to college.	3	3	5	3	2	87.5%	7.0%	5.5%	200
TROY personnel are knowledgeable and helpful.	4	6	10	10	4	86.8%	4.9%	8.3%	205
Troy University has a good reputation in my community.	5	2	8	4	5	86.4%	8.9%	4.7%	191
I feel I can talk to faculty about my academic concerns.	6	7	18	19	10	84.9%	9.3%	5.9%	205
Faculty care about students as individuals.	7	4	9	12	8	84.3%	9.8%	5.9%	204
The printed Schedule of Classes is informative and easy to follow.	8	8	7	5	13	83.2%	8.9%	7.8%	179

Academic programs, services, and												
administration	FA12	FA11	FA10	FA09	FA08	Diff	FA12	FA11	FA10	FA09	FA08	Diff
I am receiving a quality education at Troy	89.1%	88.1%	84.3%	87.6%	82.5%	6.6%	3.5%	3.1%	6.3%	6.1%	5.6%	-2.1%
University. The semester/term format accommodates my	88.2%	83.8%	84.4%	85.7%	78.7%	9.5%	2.5%	5.2%	4.8%	5.8%	5.9%	-3.4%
learning.												
I would recommend TROY to a friend	87.5%	84.3%	82.4%	85.5%	79.4%	8.1%	5.5%	6.1%	9.6%	7.9%	7.5%	-2.0%
TROY personnel are knowledgeable and helpful.	86.8%	80.8%	76.2%	77.4%	75.7%	11.1%	8.3%	7.7%	13.2%	12.6%	12.1%	-3.8%
Troy University has a good reputation in my community.	86.4%	85.5%	84.1%	84.2%	75.5%	10.9%	4.7%	4.1%	5.4%	5.5%	5.6%	-0.9%
I feel I can talk to faculty about my academic concerns.	84.9%	80.5%	76.2%	72.1%	72.2%	12.7%	5.9%	7.8%	10.2%	12.0%	10.5%	-4.6%
Faculty care about students as individuals.	84.3%	84.1%	74.7%	77.1%	73.3%	11.0%	5.9%	6.0%	9.2%	9.5%	10.7%	-4.8%

Appendix 16.1. New Student Perceptions about Troy University - Undergraduate Transfer Students
Five Year Trend from Fall 2008 through Fall 2012

			Ag	ree					Disa	gree		
Academic programs, services, and												
administration	FA12	FA11	FA10	FA09	FA08	Diff	FA12	FA11	FA10	FA09	FA08	Diff
Purchasing textbooks through Virtual Book Store is convenient.	75.4%	64.2%	74.6%	69.2%	60.7%	14.7%	7.4%	11.6%	7.9%	12.4%	7.3%	0.1%
The online Schedule of Classes is informative and easy to follow.	72.6%	77.2%	75.8%	78.5%	72.9%	-0.3%	7.6%	11.6%	10.4%	8.9%	9.4%	-1.8%
Class information provided prior to enrollment was helpful.	72.5%	67.4%	68.7%	74.2%	67.8%	4.7%	10.0%	15.7%	16.2%	11.3%	15.2%	-5.2%
On-campus bookstore hours are convenient for students.	72.0%	72.0%	73.3%	69.3%	40.0%	32.0%	7.0%	8.3%	5.8%	7.0%	4.7%	2.3%
The on-site registration process is user-friendly.	70.1%	67.2%	68.8%	73.3%	51.6%	18.5%	6.1%	10.9%	12.7%	10.4%	8.2%	-2.1%
Student organizations are available for my participation.	64.6%	65.3%	62.7%	57.7%	31.6%	33.0%	9.9%	11.8%	9.6%	11.2%	7.0%	2.9%
Tutorial services are sufficient.	62.0%	61.3%	69.0%	60.6%	38.1%	23.9%	3.8%	11.7%	8.0%	10.6%	6.3%	-2.5%
Student recreational opportunities and facilities have met my expectations.	60.9%	57.9%	59.4%	N/A	N/A	1.5%	8.3%	15.0%	6.4%	N/A	N/A	1.9%
Students seldom get the "run around" when seeking information.	59.6%	58.4%	57.0%	56.4%	52.6%	7.0%	22.2%	25.2%	29.4%	27.4%	24.8%	-2.6%
Campus housing met my expectations upon arriving to campus.	44.0%	38.5%	42.5%	34.0%	N/A	10.0%	8.0%	18.7%	11.1%	10.3%	N/A	-2.3%


^{*} Notes: Agree = Agree + Strongly Agree; Disagree = Disagree + Strongly Disagree (in 2009 Neutral values were handled differently.)

Data sorted descending by level of agreement.

N/A responses and missing values were not included in the analysis.

Appendix 17. 2012 New Student Perceptions about Troy University Ranking Comparisons by Campus

Academic programs, services, and administration	Overall Rank	Dothan Rank	Montgomery Rank	Phenix City Rank	Troy Rank	eTROY Rank	Global Campus Rank
Purchasing textbooks through Troy Virtual BookStore is convenient.	23	23	24	19	26	1	20
Class information provided prior to enrollment was helpful.	24	15	7	13	27	20	19
The on-site registration process is user-friendly.							



Male	119	4.2941	.82701	.163
Female	410	4.1561	.98150	
Total	529	4.1871	.94995	
Male	118	4.2119	.88532	.434
Female	410	4.1341	.96848	
Total	528	4.1515	.95026	
Male	119	4.1513	.94455	.905
Female	409	4.1638	1.02664	
Total	528	4.1610	1.00786	
Male	115	4.0348	.93593	.452
Female	400	3.9475	1.13709	
Total	515	3.9670	1.09512	
Male	109	3.9908	.96701	.348
Female	390	4.0974	1.06872	
Total	499	4.0741	1.04733	
Male	104	3.9712	1.01882	.314
Female	359	4.0864	1.02799	
Total	463	4.0605	1.02597	
Male	117	3.8974	.98598	.710
Female	403	3.8561	1.07857	
Total	520	3.8654	1.05766	
Male	118	4.0339	1.06162	.766
Female	405	4.0000	1.09680	
Total	523	4.0076	1.08805	
Male	105	3.9048	1.13953	.673
Female	376	3.9548	1.05354	
Total	481	3.9439	1.07188	
Male				

Appendix 19. 2012 New Student Perceptions about Troy University

Mean Comparison: Male vs. Female

5=Strongly Agree 4=Agree 3=Neutral 2=Disagree 1=Strongly Disagree *Mean differences were found significant at the significance level = 0.05

				Std.	
		N	Mean	Deviation	Sig.
16. The classes I attend are well organized and well	Male	117	3.9915	1.02129	.938
taught.	Female	398	4.0000	1.05037	
	Total	515	3.9981	1.04285	
17. The University offers a variety of majors at my	Male	114	4.1491	.92394	.836
location.	Female	387	4.1705	.98531	
	Total	501	4.1657	.97082	
18. Tutorial services are sufficient.	Male	94	3.7872	.99323	.161
	Female	323	3.9505	.99253	
	Total	417	3.9137	.99384	
19. On-campus bookstore hours are convenient for	Male	96	3.8750	.97603	.298
students.	Female	331	3.9970	1.01950	
	Total	427	3.9696	1.01005	
20. Purchasing textbooks through Troy Virtual	Male	97	3.9278	1.02314	.823
BookStore is convenient.	Female	333	3.9550	1.05899	
	Total	430	3.9488	1.04989	
21. Student organizations are available for my	Male	95	3.9053	.95732	.414
participation.	Female	339	4.0000	1.00884	
	Total	434	3.9793	.99747	
22. The semester/term format at my location	Male	116	4.2328	.83778	.962
accommodates my learning.	Female	398	4.2286	.82192	
	Total	514	4.2296	.82470	
23. Troy University has a good reputation in my	Male	111	4.1351	.98614	.290
community.	Female	388	4.2397	.89603	
	Total	499	4.2164	.91685	
24. I am receiving a quality education at Troy	Male	115	4.3043	.81836	.991
University.	Female	399	4.3033	.87728	
	Total	514	4.3035	.86366	
25. I would recommend Troy University to a friend	Male	116	4.3448	.92411	.486
who is planning to go to college.	Female	397	4.2746	.96278	
	Total	513	4.2904	.95374	
26. The bill that I received from the University was	Male	104	3.9808	1.04260	.359
easily understood.	Female	366	4.0792	.94318	
	Total	470	4.0574	.96578	
27. Campus housing met my expectations upon	Male	69	3.3188	1.15673	.046
arriving to campus.*	Female	244	3.6230	1.10239	
	Total	313	3.5559	1.11986	
28. Student recreational opportunities and facilities	Male	86	3.6395	1.10520	.072
have met my expectations.	Female	285	3.8667	.99812	
	Total	371	3.8140	1.02689	
29. I feel that the campus is a safe and secure	Male	95	3.9158	.98568	.143
environment.	Female	328	4.0793	.94810	
	Total	423	4.0426	.95792	

Appendix 20. 2012 New Student Perceptions about Troy University

Mean Comparison: Black vs. White vs. Other 5=Strongly Agree 4=Agree 3=Neutral 2=Disagree 1=Strongly Disagree *Mean differences were found significant at the significance level = 0.05

		N	Moon	Std.	Sig.
1 TDOV paragraph are knowledgeable and helpful	Dlook	N	Mean	Deviation	_
TROY personnel are knowledgeable and helpful.	Black	151	4.2649	.92881	.470
	White	315	4.1492	.99038	
	Other	62	4.1935	.78592	
O. Faculty care about students as individuals	Total	528	4.1875	.95082	007
Faculty care about students as individuals.	Black	150	4.1400	1.03645	.967
	White	315	4.1524	.96216	
	Other	62	4.1774	.64080	
O I feel I see telle to feed by about my academic	Total	527	4.1518	.95114	202
3. I feel I can talk to faculty about my academic	Black	151	4.2119	1.06839	.383
concerns.	White	314	4.1115	1.02539	
	Other	62	4.2742	.72811	
	Total	527	4.1594	1.00815	074
4. Academic advising is adequate.	Black	148	4.1419	1.03681	.074
	White	306	3.8954	1.12009	
	Other	60	3.9167	1.07816	
·-	Total	514	3.9689	1.09536	
5. Sufficient financial aid options are available.*	Black	147	4.2109	1.00840	<u>.010</u>
	White	297	4.0741	1.04359	
	Other	55	3.7091	1.10005	
	Total	499	4.0741	1.04733	
6. The tuition payment plan is beneficial for students.	Black	140	4.1786	.99833	.291
	White	268	4.0149	1.06694	
	Other	54	4.0185	.85761	
	Total	462	4.0649	1.02470	
7. Class information provided prior to enrollment was	Black	150	4.0267	1.02287	.048
helpful.*	White	309	3.7735	1.08434	
	Other	60	3.9333	.97192	
	Total	519	3.8651	1.05866	
8. Registration dates, times, and procedures were	Black	150	4.1933	1.00132	.057
made clear to me prior to enrollment.	White	310	3.9452	1.08843	
	Other	62	3.9355	1.18558	
	Total	522	4.0153	1.08016	
9. The online registration process is user-friendly.*	Black	138	4.1304	1.01684	<u>.047</u>
	White	284	3.8592	1.10949	
	Other	57	3.9825	.89625	
	Total	479	3.9520	1.06474	
10. The on-site registration process is user-friendly.	Black	124	4.0323	1.05873	.241
	White	248	3.8468	1.02238	
	Other	50	3.9600	.87970	
	Total	422	3.9147	1.01874	
11. Students seldom get the "run around" when	Black	143	3.6364	1.25342	.207
seeking information.	White	301	3.4086	1.30223	
	Other	61	3.5246	1.16342	
	Total	505	3.4871	1.27411	

Appendix 20. 2012 New Student Perceptions about Troy University

Mean Comparison: Black vs. White vs. Other 5=Strongly Agree 4=Agree 3=Neutral 2=Disagree 1=Strongly Disagree *Mean differences were found significant at the significance level = 0.05

				Std.	
		N	Mean	Deviation	Sig.
12. The online Schedule of Classes is informative an	d Black	140	4.0786	1.03928	.226
easy to follow.	White	294	3.9082	1.02946	
	Other	59	4.0339	.76488	
	Total	493	3.9716	1.00568	
13. The printed Schedule of Classes is informative	Black	135	4.2222	.95156	.277
and easy to follow.	White	278	4.0719	.92021	
	Other	54	4.1667	.77093	
	Total	467	4.1263	.91430	
14. Class drop/add procedures are appropriate.	Black	134	4.1642	.94347	.537
	White	286	4.0629	.89220	
	Other	55	4.1273	.72148	
	Total	475	4.0989	.88869	
15. Classes are offered at convenient times.	Black	145	4.1586	1.04533	.210
	White	299	3.9833	1.03125	
	Other	61	3.9672	.94811	
	Total	505	4.0317	1.02691	
15. The classes I attend are well organized and well	Black	145	4.1103	1.06143	.331
taught.	White	307	3.9544	1.04999	
	Other	61	4.0000	.93095	
	Total	513	4.0039	1.04020	
17. The University offers a variety of majors at my	Black	147	4.2177	.95456	.007
location.*	White	298	4.2148	.94683	
	Other	55	3.7818	1.06616	
	Total	500	4.1680	.97039	
18. Tutorial services are sufficient.	Black	124	4.0645	1.01806	.117
	White	239	3.8619	.98826	
	Other	53	3.7925	.94784	
	Total	416	3.9135	.99503	
19. On-campus bookstore hours are convenient for	Black	120	4.1583	.94376	.027
students.*	White	257	3.9339	1.03054	
	Other	49	3.7347	.97416	
	Total	426	3.9742	1.00670	
20. Purchasing textbooks through Troy Virtual	Black	128	4.0469	1.03376	.252
BookStore is convenient.	White	250	3.9360	1.03934	
	Other	50	3.7600	1.15281	
	Total	428	3.9486	1.05234	
21. Student organizations are available for my	Black	120	4.0667	1.01859	.288
participation.	White	261	3.9847	.95261	
	Other	52	3.8077	1.08535	
	Total	433	3.9861	.98826	
22. The semester/term format at my location	Black	147	4.3129	.81764	.245
accommodates my learning.	White	304	4.2171	.85146	
	Other	62	4.1129	.68004	
	Total	513	4.2320	.82372	
23. Troy University has a good reputation in my	Black	148	4.3108	.89482	.095
community.	White	294	4.2143	.93382	
	Other	56	4.0000	.85280	
	Total	498	4.2189	.91614	

Appendix 20. 2012 New Student Perceptions about Troy University

Mean Comparison: Black vs. White vs. Other 5=Strongly Agree 4=Agree 3=Neutral 2=Disagree 1=Strongly Disagree *Mean differences were found significant at the significance level = 0.05

				Std.	
		N	Mean	Deviation	Sig.
24. I am receiving a quality education at Troy	Black	150	4.4267	.83019	.040
University.*	White	305	4.2787	.87605	
	Other	58	4.1034	.85203	
	Total	513	4.3021	.86396	
25. I would recommend Troy University to a friend	Black	148	4.3514	.97496	.223
who is planning to go to college.	White	304	4.2961	.94634	
	Other	60	4.1000	.93337	
	Total	512	4.2891	.95415	
26. The bill that I received from the University was	Black	137	4.2190	.91326	.052
easily understood.*	White	279	4.0072	.98548	
	Other	54	3.9074	.95697	
	Total	470	4.0574	.96578	
27. Campus housing met my expectations upon	Black	84	3.5357	1.26535	.452
arriving to campus.	White	189	3.5238	1.08946	
	Other	39	3.7692	.93080	
	Total	312	3.5577	1.12121	
28. Student recreational opportunities and facilities	Black	100	3.8100	1.14323	.807
have met my expectations.	White	226	3.8407	.98040	
	Other	45	3.7333	.91453	
	Total	371	3.8194	1.01728	
29. I feel that the campus is a safe and secure	Black	122	4.0902	1.06797	.428
environment.	White	253	3.9960	.93647	
	Other	48	4.1667	.75324	
	Total	423	4.0426	.95792	

Appendix 21. 2012 New Student Perceptions about Troy University

Mean Comparison: **Traditional vs. Non-Traditional Age Students 5=Strongly Agree 4=Agree 3=Neutral 2=Disagree 1=Strongly Disagree *Mean differences were found significant at the significance level = 0.05

				Std.	
		N	Mean	Deviation	Sig.
TROY personnel are knowledgeable and helpful.	Traditional	292	4.2021	.83126	.682
	Non-Traditional	238	4.1681	1.07773	
	Total	530	4.1868	.94909	
Faculty care about students as individuals.	Traditional	291	4.1718	.87377	.582
	Non-Traditional	238	4.1261	1.03569	
	Total	529	4.1512	.94938	
I feel I can talk to faculty about my academic	Traditional	291	4.1649	.91742	.914
concerns.	Non-Traditional	238	4.1555	1.10855	
	Total	529	4.1607	1.00693	700
Academic advising is adequate.	Traditional	283	3.9788	.97463	.788
	Non-Traditional	233	3.9528	1.22559	
5.0 (6) (6)	Total	516	3.9671	1.09406	440
5. Sufficient financial aid options are available.	Traditional	285	4.0070	1.04137	.110
	Non-Traditional Total	215	4.1581	1.05153	
6. The truities newment plan is beneficial for students		500	4.0720	1.04738	205
6. The tuition payment plan is beneficial for students.	Traditional	263	4.0076	1.01512	.205
	Non-Traditional	201 464	4.1294	1.03595	
7. Class information provided prior to enrollment was	Total Traditional	287	4.0603 3.7979	1.02486 .98286	.105
helpful.	Non-Traditional	234	3.7979	1.13732	.105
neipiui.	Total	521	3.8656	1.05666	
Registration dates, times, and procedures were	Traditional	290	4.0103	1.00684	.949
made clear to me prior to enrollment.	Non-Traditional	234	4.0103	1.18103	.949
made diedrite me pherite emembers.	Total	524	4.0076	1.08701	
The online registration process is user-friendly.	Traditional	261	3.9004	1.00701	.333
o. The offine registration process is user menaly.	Non-Traditional	220	3.9955	1.14874	.000
	Total	481	3.9439	1.07188	
10. The on-site registration process is user-friendly.	Traditional	253	3.8656	.99089	.329
, , , , , , , , , , , , , , , , , , , ,	Non-Traditional	171	3.9649	1.07864	
	Total	424	3.9057	1.02709	
11. Students seldom get the "run around" when	Traditional	276	3.4420	1.17871	.404
seeking information.	Non-Traditional	231	3.5368	1.37594	
	Total	507	3.4852	1.27195	
12. The online Schedule of Classes is informative	Traditional	272	3.9081	.93852	.178
and easy to follow.	Non-Traditional	223	4.0314	1.09623	
	Total	495	3.9636	1.01342	
13. The printed Schedule of Classes is informative	Traditional	279	4.1649	.82762	.261
and easy to follow.	Non-Traditional	190	4.0684	1.02382	
	Total	469	4.1258	.91238	
14. Class drop/add procedures are appropriate.	Traditional	266	4.0752	.86982	.642
	Non-Traditional	211	4.1137	.93419	
	Total	477	4.0922	.89811	
15. Classes are offered at convenient times.	Traditional	286	3.9720	.96569	.183
	Non-Traditional	221	4.0950	1.10578	
	Total	507	4.0256	1.02986	

Appendix 21. 2012 New Student Perceptions about Troy University

Mean Comparison: **Traditional vs. Non-Traditional Age Students 5=Strongly Agree 4=Agree 3=Neutral 2=Disagree 1=Strongly Disagree *Mean differences were found significant at the significance level = 0.05

	N	Mann	Std.	C: m
	N	Mean	Deviation	Sig.
Traditional	289	3.9792	.98579	.644
Non-Traditional	226	4.0221	1.11333	
Total	515	3.9981	1.04285	
Traditional	283	4.2191	.88007	.158
Non-Traditional	219	4.0959	1.07299	
Total	502	4.1653	.96988	
Traditional	248	3.9677	.96023	.162
Non-Traditional	170	3.8294	1.03790	
Total	418	3.9115	.99365	
Traditional	269	3.9442	1.02971	.540
Non-Traditional	159	4.0063	.97758	
Total	428	3.9673	1.00995	
Traditional				

Appendix 22. 2012 New Student Perceptions about Troy University

Mean Comparison: First Choices vs. Other Choices 5=Strongly Agree 4=Agree 3=Neutral 2=Disagree 1=Strongly Disagree *Mean differences were found significant at the significance level = 0.05

	First Choice	346	4.2832	.88177	<u>.001</u>
	Other Choices	184	4.0054	1.04279	
	Total	530	4.1868	.94909	
	First Choice	345	4.2696	.87923	.000
	Other Choices	184	3.9293	1.03512	
	Total	529	4.1512	.94938	
	First Choice	345	4.2783	.92649	.000
	Other Choices	184	3.9402	1.11213	
	Total	529	4.1607	1.00693	
	First Choice	338	4.0828	1.03883	<u>.001</u>
	Other Choices	178	3.7472	1.16353	
	Total	516	3.9671	1.09406	
	First Choice	327	4.1529	1.02777	<u>.017</u>
	Other Choices	173	3.9191	1.06985	
	Total	500	4.0720	1.04738	
	First Choice	303	4.1089	1.04755	.162
	Other Choices	161	3.9689	.97738	
	Total	464	4.0603	1.02486	
	First Choice	340	3.9765	1.05009	<u>.001</u>
	Other Choices	181	3.6575	1.04020	
	Total	521	3.8656	1.05666	
	First Choice	343	4.0525	1.07477	.194
	Other Choices	181	3.9227	1.10784	
	Total	524	4.0076	1.08701	
	First Choice	319	3.9530	1.11069	.794
	Other Choices	162	3.9259	.99412	
	Total	481	3.9439	1.07188	
	First Choice	275	3.9709	1.04247	.076
	Other Choices	149	3.7852	.99025	
	Total	424	3.9057	1.02709	
	First Choice	328	3.6067	1.24427	<u>.004</u>
	Other Choices	179	3.2626	1.29532	
	Total	507	3.4852	1.27195	
12. The online Schedule of Classes is informative *06					s isp <u>r0⁄25</u> 2ative
	Other Choices	168	3.8214	1.05718	
	Total	495	3.9636	1.01342	
	First Choice	305	4.2295	.85057	<u>.001</u>
	Other Choices	164	3.9329	.99157	
	Total	469	4.1258	.91238	
	First Choice	314	4.1433	.90887	.085
	Other Choices	163	3.9939	.87133	
45.0	Total	477	4.0922	.89811	
15. Classes are offered at convenient times.*	First Choice	328	4.1280	.96518	<u>.002</u>
	Other Choices	179	3.8380	1.11754	
	Total	507	4.0256	1.02986	

Appendix 22. 2012 New Student Perceptions about Troy University

Mean Comparison: First Choices vs. Other Choices 5=Strongly Agree 4=Agree 3=Neutral 2=Disagree 1=Strongly Disagree *Mean differences were found significant at the significance level = 0.05

	N	Mean	Std. Deviation	Sig.
First Choice	332	4.1295	.98237	.000
Other Choices	183	3.7596	1.10797	
Total	515	3.9981	1.04285	
First Choice	329	4.2584	.94521	.003
Other Choices	173	3.9884	.99410	
Total	502	4.1653	.96988	
First Choice	266	3.9737	.99965	.090
Other Choices	152	3.8026	.97681	
Total	418	3.9115	.99365	
First Choice	279	4.0502	.99874	.020
Other Choices	149	3.8121	1.01588	
Total	428	3.9673	1.00995	
First Choice	279	4.0394	1.06035	<u>.015</u>
Other Choices	151	3.7815	1.01255	
Total	430	3.9488	1.04989	
First Choice	277	4.0181	1.01601	.256
Other Choices	158	3.9051	.96293	
Total	435	3.9770	.99743	
First Choice	335	4.2985	.80073	.009

Other70J T*cs

Appendix 23. 2012 Overall Demographics and Frequencies

				Valid	Cumulative
		Frequency	Percent	Percent	Percent
	Male	135	23.8	23.8	
	Female	432	76.1	76.2	100.0
	Total	567	99.8	100.0	
Missing	System	1	.2		
		568	100.0		
		_	_	Valid	Cumulative
		Frequency			Percent
	African American	161	28.3	28.5	28.5
	American Indian/Alaska Native	1	.2	.2	
	Asian	29	5.1	5.1	
	Caucasian	337	59.3	59.6	93.5
	Hawaiian or Other Pacific Islander	3	.5	.5	94.0
	Hispanic	19	3.3	3.4	97.3
	Multi-Racial	9	1.6	1.6	98.9
	Race/Ethnicity Unknown	6	1.1	1.1	100.0
	Total	565	99.5	100.0	
Missing	System	3	.5		
		568	100.0		
				\	Common de tions
		Frequency	Porcont	Valid	Cumulative Percent
Valid	40.40				
valiu	18-19	189	33.3	33.3	
	20-21	67	11.8	11.8	
	22-24 25-29	62 92	10.9 16.2	10.9	56.0 72.2
	30-34	92 61	10.7	16.2	72.2 82.9
	35-39	32	5.6	10.7 5.6	
	40-49	52 51	9.0		
	50-64	13	2.3	9.0	
	50-64 65 or over	13	2.3	2.3 .2	100.0
	Total	568	100.0	100.0	100.0
	ıvlaı	300	100.0	100.0	
		4) E (tro A most) © 2 0 E 0 2 U.4 4 0 E 44 E 6	00E T45 ^	nno0o ^	ot Co2 E4 Do
		4) E (traAmnt)S -3.059 dH:1 1 2.544 52	∠zo rdaAr	nno9aAm Valid	nt Ge2.54.Perc Cumulative
		_		valiu	Cultiviative

rcent4) E (traAmnt)-3.16 61.0

		Frequency	Percent	Percent	Percent
Valid	Dually-enrolled high school student.	2	.4	.4	.4
	First-time freshman (an undergraduate student attending college for the first time).	208	36.6	36.6	37.0
	First-time graduate (a graduate student enrolled in a graduate program for the first time).	78	13.7	13.7	50.7
	Undergraduate transfer student (an undergraduate student who transferred to TROY from another college or university).	215	37.9	37.9	88.6
	Graduate transfer student (a graduate student who transferred to TROY from another college or university).	19	3.3	3.3	91.9
	Undergraduate transient student (an undergraduate student attending TROY temporarily).	10	1.8	1.8	93.7

	Graduate transient student (a graduate student attending TROY temporarily).	5	.9	.9	94.5
	Other Total	31 568	5.5 100.0	5.5 100.0	100.0
•	Ethnicity Grouped	1		•	
	, ,	I_		Valid	Cumulative
	DI I	Frequency	Percent	Percent	Percent
Valid	Black White	161 337	28.3 59.3	28.5 59.6	28.5 88.1
	Other	67	11.8	11.9	100.0
	Total	565	99.5	100.0	
Missing	System	3	.5		
Total		568	100.0		
	Age Grouped			Valid	Cumulative
		Frequency	Percent		Percent
Valid	Traditional	318	56.0	56.0	56.0
	Non-Traditional	250	44.0	44.0	100.0
	Total	568	100.0	100.0	
	Level				
		_	Б.,	Valid	Cumulative
		Frequency			Percent
Valid	UnderGrad Grad	433 102	76.2 18.0	80.9 19.1	80.9 100.0
	Total	535	94.2	100.0	100.0
Missing	System	33	5.8		
Total		568	100.0		
	Choice				
				Valid	Cumulative
		Frequency	Percent		Percent
Valid	First Choice	360	63.4	64.5	64.5
	Other Choices Total	198 558	34.9 98.2	35.5 100.0	100.0
Missing	System	10	1.8	100.0	
Total		568	100.0		
	5) Which Troy University campus are you curre	ntly enrolled?			
		_	ъ .	Valid	Cumulative
\/al:d	Dathan Carania	Frequency			Percent
Valid	Dothan Campus eTROY (Taking online courses only)	43 140	7.6 24.6	7.6 24.7	7.6 32.3
	Global Campus (Campuses or sites outside of Alabama)	31	5.5	5.5	37.7
	Montgomery Campus	64	11.3	11.3	49.0
	Phenix City Campus	30	5.3	5.3	54.3
	Troy Campus	259	45.6	45.7	100.0
M:=-!	Total	567	99.8	100.0	
Missing Total	System	1 568	.2 100.0		
iolai		300	100.0		

If you selected Global Campus in the prior question, please select the site from which you are takin...

				Valid	Cumulative
		Frequency	Percent	Percent	Percent
Valid	Albany, GA	1	.2	4.8	4.8
	Atlanta, GA	1	.2	4.8	9.5
	Augusta, GA	4	.7	19.0	28.6
	Columbus, GA (Off Base- Manchester Exp)	1	.2	4.8	33.3
	Eglin AFB, FL	1	.2	4.8	38.1
	Fort Belvoir, VA	1	.2	4.8	42.9
	Fort Benning (Columbus), GA	1	.2	4.8	47.6
	Melaka, Malaysia	1	.2	4.8	52.4
	Orlando, FL	5	.9	23.8	76.2
	Pensacola, FL	2	.4	9.5	85.7
	Tampa Bay, FL	2	.4	9.5	95.2
	Tyndall AFB (Panama City), FL	1	.2	4.8	100.0
	Total	21	3.7	100.0	
Missing	System	547	96.3		
Total		568	100.0		

6) Degree program you are in:

				Valid	Cumulative
		Frequency	Percent	Percent	Percent
Valid	Associate	61	10.7	10.9	10.9
	Bachelor's	362	63.7	64.6	75.5
	Master's	109	19.2	19.5	95.0
	Education Specialist	3	.5	.5	95.5
	Doctorate	7	1.2	1.3	96.8
	Other	18	3.2	3.2	100.0
	Total	560	98.6	100.0	
Missing	System	8	1.4		
Total		568	100.0		

7) College you are attending:

				Valid	Cumulative
		Frequency	Percent	Percent	Percent
Valid	Arts & Sciences	156	27.5	28.9	28.9
	Sorrell College of Business	104	18.3	19.3	48.1
	Communication and Fine Arts	42	7.4	7.8	55.9
	Education	105	18.5	19.4	75.4
	Health & Human Services	133	23.4	24.6	100.0
	Total	540	95.1	100.0	
Missing	System	28	4.9		
Total		568	100.0		

8) What is your major in the College of Arts and Sciences?

				Valid	Cumulative
		Frequency	Percent	Percent	Percent
Valid	Anthropology Major	1	.2	.6	.6
	Biology Major	6	1.1	3.9	4.5
	Biology Program	4	.7	2.6	7.1
	Biology, Preprofessional Major	12	2.1	7.7	14.8
	Chemistry Major	3	.5	1.9	16.8
	Chemistry Program	1	.2	.6	17.4
	Computer Science	14	2.5	9.0	26.5
	Computer Science, Applied Major	6	1.1	3.9	30.3
	Criminal Justice	21	3.7	13.5	43.9
	General Education	1	.2	.6	44.5
	History Major	4	.7	2.6	47.1
	Liberal Studies	1	.2	.6	47.7

Ī	International Relations	10	1.8	6.5	54.2
	Marine Biology Program	1	.2	.6	54.8
	Mathematics Major	1	.2	.6	55.5
	Political Science Major	14	2.5	9.0	64.5
	Public Administration	9	1.6	5.8	70.3
	Social Science Major	6	1.1	3.9	74.2
	Sociology Major	9	1.6	5.8	80.0
	Surveying and Geomatics Sciences Program	1	.2	.6	80.6
	Other	30	5.3	19.4	100.0
	Total	155	27.3	100.0	
Missing	System	413	72.7		
Total		568	100.0		

8) What is your major in the Sorrell College of Business?

				Valid	Cumulative
		Frequency	Percent	Percent	Percent
Valid	Accounting Major	20	3.5	19.4	19.4
	Business	6	1.1	5.8	25.2
	Business Administration	24	4.2	23.3	48.5
	Executive Master of Business Administration	1	.2	1.0	49.5
	Finance Major	1	.2	1.0	50.5
	General Business Major	10	1.8	9.7	60.2
	Human Resource Management	15	2.6	14.6	74.8
	Information Systems Major	7	1.2	6.8	81.6
	Management	10	1.8	9.7	91.3
	Marketing Major	3	.5	2.9	94.2
	Risk Management and Insurance Major	1	.2	1.0	95.1
	Taxation	1	.2	1.0	96.1
	Other	4	.7	3.9	100.0
	Total	103	18.1	100.0	
Missing	System	465	81.9		
Total		568	100.0		

8) What is your major in the College of Communication and Fine Arts?

				Valid	Cumulative
		Frequency	Percent	Percent	Percent
Valid	Broadcast Journalism Major	6	1.1	14.3	14.3
	Communication Arts Major - Communication Studies Track	1	.2	2.4	16.7
	Communication Arts Major - Theatre Track	4	.7	9.5	26.2
	Design, Technology and Innovation Program	4	.7	9.5	35.7
	English Major	9	1.6	21.4	57.1
	Journalism, Print Major	3	.5	7.1	64.3
	Music Major	8	1.4	19.0	83.3
	Studio Arts	1	.2	2.4	85.7
	Other	6	1.1	14.3	100.0
	Total	42	7.4	100.0	
Missing	System	526	92.6		
Total		568	100.0		

8) What is your major in the College of Education?

	· · · · · · · · · · · · · · · · · · ·			Valid	Cumulative
		Frequency	Percent	Percent	Percent
Valid	Adult Education	1	.2	1.0	1.0
	Collaborative Teacher (Grades 6-12)	1	.2	1.0	1.9
	Collaborative Teacher (Grades K-6)	5	.9	4.8	6.7
	Counseling and Psychology - Clinical Mental Health Counseling	10	1.8	9.5	16.2
	Counseling and Psychology - Social Services Counseling	2	.4	1.9	18.1
	Counseling and Psychology - Student Affairs Counseling	1	.2	1.0	19.0
	Early Childhood Education (Grades P-3)	3	.5	2.9	21.9
	Elementary Education (Grades K-6)	29	5.1	27.6	49.5
	Instructional Leadership and Administration	1	.2	1.0	50.5
	Interdisciplinary Education (Grades P-12) - Music, Instrumental Education	1	.2	1.0	51.4
	Interdisciplinary Education (Grades P-12) - Physical Education	1	.2	1.0	52.4
	Interpreter Training Program	11	1.9	10.5	62.9
	Post Secondary Education	1	.2	1.0	63.8
	Psychology Comprehensive Program	2	.4	1.9	65.7
	Psychology Major	13	2.3	12.4	78.1
	School Counseling (P-12)	1	.2	1.0	79.0
	Secondary Education (Grades 6-12) - English-Language Arts Education	4	.7	3.8	82.9
	Secondary Education (Grades 6-12) - History Education	4	.7	3.8	86.7
	Secondary Education (Grades 6-12) - Mathematics Education	6	1.1	5.7	92.4
	Other	8	1.4	7.6	100.0
	Total	105	18.5	100.0	
Missing	System	463	81.5		
Total		568	100.0		

8) What is your major in the College of Health and Human Services?

				Valid	Cumulative
		Frequency	Percent	Percent	Percent
Valid	Athletic Training	11	1.9	8.3	8.3
	Human Services	7	1.2	5.3	13.5
	Nursing	86	15.1	64.7	78.2
	Physical Education	1	.2	.8	78.9
	Rehabilitation	4	.7	3.0	82.0
	Social Work	8	1.4	6.0	88.0
	Sports & Fitness Management	8	1.4	6.0	94.0
	Other	8	1.4	6.0	100.0
	Total	133	23.4	100.0	
Missing	System	435	76.6		
Total		568	100.0		

9) When you applied for admission to college, Troy University was your:

				Valid	Cumulative
		Frequency	Percent	Percent	Percent
Valid	First choice	360	63.4	64.5	64.5
	Second choice	130	22.9	23.3	87.8
	Third choice	30	5.3	5.4	93.2
	Fourth choice	11	1.9	2.0	95.2
	Other (please specify)	27	4.8	4.8	100.0
	Total	558	98.2	100.0	
Missing	System	10	1.8		
Total		568	100.0		

10) Prior to enrollment in Troy University, did you visit the campus where you enrolled?

		Frequency	Percent	Valid Percent	Cumulative Percent
Valid	Yes	285	50.2	51.1	51.1
	No	273	48.1	48.9	100.0
	Total	558	98.2	100.0	
Missing	System	10	1.8		
Total		568	100.0		

11) Please select the reasons why you have chosen to attend Troy University (select as many as apply)

Academic reputation

		Frequency	Percent	Valid Percent	Cumulative Percent
Valid	Not Selected	324	57.0	57.0	57.0
	Selected	244	43.0	43.0	100.0
	Total	568	100.0	100.0	

Reputation for social activities

		Frequency	Percent	Valid Percent	Cumulative Percent
Valid	Not Selected	529	93.1	93.1	93.1
	Selected	39	6.9	6.9	100.0
	Total	568	100.0	100.0	

Rankings in national magazines

		Frequency	Percent	Valid Percent	Cumulative Percent
Valid	Not Selected	526	92.6	92.6	92.6
	Selected	42	7.4	7.4	100.0
	Total	568	100.0	100.0	

Graduates get good jobs

				Valid	Cumulative
		Frequency	Percent	Percent	Percent
Valid	Not Selected	473	83.3	83.3	83.3
	Selected	95	16.7	16.7	100.0
	Total	568	100.0	100.0	

	Not Selected Selected Total	Frequency 370 198 568	Percent 65.1 34.9 100.0	Valid Percent 65.1 34.9 100.0	Cumulative Percent 65.1 100.0
	Not Selected Selected Total	Frequency 251 317 568	Percent 44.2 55.8 100.0	Valid Percent 44.2 55.8 100.0	Cumulative Percent 44.2 100.0
	Not Selected Selected Total	Frequency 283 285 568	Percent 49.8 50.2 100.0	Valid Percent 49.8 50.2 100.0	Cumulative Percent 49.8 100.0
Availabili	9 96Valid			Valid	Cumulative
	Not Selected Selected Total	Frequency 381 187 568	Percent 67.1 32.9 100.0		Percent 67.1 100.0
	Not Selected Selected Total	Frequency 446 122 568	Percent 78.5 21.5 100.0	Valid Percent 78.5 21.5 100.0	Cumulative Percent 78.5 100.0
	Not Selected Selected Total	Frequency 342 226 568	Percent 60.2 39.8 100.0	Valid Percent 60.2 39.8 100.0	Cumulative Percent 60.2 100.0
Valid	Not Selected Selected Total	Frequency 333 235 568	Percent 58.6 41.4 100.0	Valid Percent 58.6 41.4 100.0	Cumulative Percent 58.6 100.0

Social a	atmosphere	
		Frequency Percent Percent Percent
Valid	Not Selected	502 88.4 88.4 88.
	Selected	66 11.6 11.6 100.
	Total	568 100.0 100.0
Diversit	ry of student body	I I Valid I Cumulativa
		Frequency Percent Percent Percent
Valid	Not Selected	473 83.3 83.3 83.
	Selected	95 16.7 16.7 100.
	Total	568 100.0 100.0
Athletic	s	
		Frequency Percent Percent Percent
Valid	Not Selected	532 93.7 93.7 93.7 93.7
valiu	Selected	36 6.3 6.3 100.
	Total	568 100.0 100.0
Perform	ning arts (band, collegiate singers, drama, etc.)	
		Valid Cumulative
\/alid	Not Salastad	Frequency Percent Percent Percent
Valid	Not Selected Selected	534 94.0 94.0 94.0 94.0 34 6.0 6.0 100.
İ	Total	568 100.0 100.0
Recom	mendation of high school counselor	
		Valid Cumulative
Valid	Not Coloated	Frequency Percent Percent Percent
Valid	Not Selected Selected	545 96.0 96.0 96.0 96.0 23 4.0 4.0 100.0
İ	Total	568 100.0 100.0
Recom	mendation of college counselor	
		Valid Cumulative
		Frequency Percent Percent Percent
Valid	Not Selected	549 96.7 96.7 96.
	Selected Total	19 3.3 3.3 100. 568 100.0 100.0
Parents	s' recommendation	
		Valid Cumulative
		Frequency Percent Percent Percent

493

75 568 86.8

13.2 100.0 86.8

13.2 100.0 86.8

100.0

Valid

Not Selected

Selected

Total

Not Selected Selected Total	Frequency 415 153 568	73.1 26.9	73.1 26.9	Cumulative Percent 73.1 100.0	
Not Selected Selected Total	Frequency 461 107 568	81.2 18.8	81.2 18.8	Cumulative Percent 81.2 100.0	
Not Selected Selected Total	Frequency 515 53 568	Percent 90.7 9.3	Valid Percent 90.7 9.3	Cumulative Percent 90.7 100.0	
Alumni Billboard Direct Mail Guidance Counselor Internet Newspaper Radio Television Word of mouth	Frequency 102 8 9 39 83 2 1 14 210	18.0 1.4 1.6 6.9	19.2 1.5 1.7 7.3 15.6 .4 .2	Cumulative Percent 19.2 20.7 22.4 29.8 45.4 45.8 46.0 48.6 14 Word of	of Other (please specify)2 0

15) What is the best way to advertise to your friends?

				Valid	Cumulative
		Frequency	Percent	Percent	Percent
Valid	Billboard	8	1.4	1.5	1.5
	Direct Mail	46	8.1	8.7	10.2
	Internet	200	35.2	37.9	48.1
	Newspaper	1	.2	.2	48.3
	Radio	2	.4	.4	48.7
	Television	43	7.6	8.1	56.8
	Word of mouth	217	38.2	41.1	97.9
	Other (please specify)	11	1.9	2.1	100.0
	Total	528	93.0	100.0	
Missing	System	40	7.0		
Total		568	100.0		

16) How would you describe TROY to a friend?

Academically challenging

				Valid	Cumulative
		Frequency	Percent	Percent	Percent
Valid	Not Selected	324	57.0	57.0	57.0
	Selected	244	43.0	43.0	100.0
	Total	568	100.0	100.0	

Caring

				Valid	Cumulative
		Frequency	Percent	Percent	Percent
Valid	Not Selected	380	66.9	66.9	66.9
	Selected	188	33.1	33.1	100.0
	Total	568	100.0	100.0	

Convenient

				Valid	Cumulative
		Frequency	Percent	Percent	Percent
Valid	Not Selected	223	39.3	39.3	39.3
	Selected	345	60.7	60.7	100.0
	Total	568	100.0	100.0	

Friendly

				Valid	Cumulative
		Frequency	Percent	Percent	Percent
Valid	Not Selected	291	51.2	51.2	51.2
	Selected	277	48.8	48.8	100.0
	Total	568	100.0	100.0	

Good value for the price

				Valid	Cumulative
		Frequency	Percent	Percent	Percent
Valid	Not Selected	291	51.2	51.2	51.2
	Selected	277	48.8	48.8	100.0
	Total	568	100.0	100.0	

Valid	Not Selected Selected Total	Frequency 358 210 568	Percent 63.0 37.0 100.0	Valid Percent 63.0 37.0 100.0	Cumulative Percent 63.0 100.0
Student-	centered			Valid	Cumulativa
		Frequency	Percent		Cumulative Percent
	Not Selected	307	54.0	54.0	54.0
	Selected	261	46.0	46.0	100.0
	Total	568	100.0	100.0	
	Net Colored	Frequency			Cumulative Percent
	Not Selected Selected	532 36	93.7 6.3	93.7 6.3	93.7 100.0
	Total	568	100.0	100.0	100.0
				Valid	Cumulative
		Frequency			Percent
Valid	Yes	508	89.4	96.8	96.8
	No Tabal	17	3.0	3.2	100.0
Missing	Total System	525 43	92.4 7.6	100.0	
Total	oyotom .	568	100.0		
	If you answered "Yes" that you have your own computer, is that com	puter a lapto	p or a des	ktop?	
				Valid	Cumulative
		Frequency	Percent		Percent
Valid	Laptop	448	78.9	87.2	87.2
	Desktop	45	7.9	8.8	95.9
	Other (please specify)	21	3.7	4.1	100.0
Missing	Total System	514 54	90.5 9.5	100.0	
Total	System	568	100.0		
		Frequency	Percent	Valid Percent	Cumulative Percent
	I read constantly for my own personal satisfaction, and I love it.	128	22.5	24.3	24.3
	I don't have much time to read for pleasure, but I like to when I get the chance.	276	48.6	52.4	76.7
	I only read what I'm supposed to for school.	106	18.7	20.1	96.8
	I basically don't read books much at all.	17	3.0	3.2	100.0
	Total	527	92.8	100.0	
Missing	System	41	7.2		
		568	100.0		

19) Most often, the reason I read is... (Please choose the best answer from this selection).

				Valid	Cumulative
		Frequency	Percent	Percent	Percent
Valid	Just for the pleasure of it	179	31.5	34.0	34.0
	Because I have to for school	182	32.0	34.5	68.5
	Because I get bored and have nothing else to do	18	3.2	3.4	71.9
	To learn new things on my own	121	21.3	23.0	94.9
	I don't really read much	24	4.2	4.6	99.4
	Because my parents encourage me to	3	.5	.6	100.0
	Total	527	92.8	100.0	
Missing	System	41	7.2		
Total		568	100.0		

20) How would you rate your reading level?

	=0/ 1.011 1.001.d you rate your reduing to				
				Valid	Cumulative
		Frequency	Percent	Percent	Percent
Valid	Advanced	148	26.1	28.0	28.0
	Above average	211	37.1	40.0	68.0
	Average	156	27.5	29.5	97.5
	Below average	10	1.8	1.9	99.4
	Poor	3	.5	.6	100.0
	Total	528	93.0	100.0	
Missing	System	40	7.0		
Total		568	100.0		

21) Which of the following do you read?

Books assigned for class

				Valid	Cumulative
		Frequency	Percent	Percent	Percent
Valid	Not Selected	96	16.9	16.9	16.9
	Selected	472	83.1	83.1	100.0
	Total	568	100.0	100.0	

Books I read outside of class for pleasure

DOOKS I	Books i read outside of class for pleasure							
				Valid	Cumulative			
		Frequency	Percent	Percent	Percent			
Valid	Not Selected	210	37.0	37.0	37.0			
	Selected	358	63.0	63.0	100.0			
	Total	568	100.0	100.0				

Cereal boxes, instructional pamphlets and other product packaging

		Frequency	Percent	Valid Percent	Cumulative Percent
Valid	Not Selected	324	57.0	57.0	57.0
	Selected	244	43.0	43.0	100.0
	Total	568	100.0	100.0	

Comic books or graphic novels

0011110	ocono di grapino novolo				
				Valid	Cumulative
		Frequency	Percent	Percent	Percent
Valid	Not Selected	504	88.7	88.7	88.7
	Selected	64	11.3	11.3	100.0
	Total	568	100.0	100.0	

manuals or		

		Frequency	Percent	Valid Percent	Cumulative Percent
Valid	Not Selected	480	84.5	84.5	84.5
	Selected	88	15.5	15.5	100.0
	Total	568	100.0	100.0	

Fashion/Beauty magazines

		Frequency	Percent	Valid Percent	Cumulative Percent
Valid	Not Selected	325	57.2	57.2	57.2
	Selected	243	42.8	42.8	100.0
	Total	568	100.0	100.0	

Magazines about video games

		Frequency	Percent	Valid Percent	Cumulative Percent
Valid	Not Selected	517	91.0	91.0	91.0
	Selected	51	9.0	9.0	100.0
	Total	568	100.0	100.0	

Music/Computers/Entertainment magazines

				Valid	Cumulative
		Frequency	Percent	Percent	Percent
Valid	Not Selected	429	75.5	75.5	75.5
	Selected	139	24.5	24.5	100.0
	Total	568	100.0	100.0	

News magazines

	ingu-inoc			Valid	Cumulative
		Frequency	Percent	Percent	Percent
Valid	Not Selected	403	71.0	71.0	71.0
	Selected	165	29.0	29.0	100.0
	Total	568	100.0	100.0	

Newspapers

		Fraguenav	Doroont	Valid	Cumulative
		Frequency	Percent	Percent	Percent
Valid	Not Selected	268	47.2	47.2	47.2
	Selected	300	52.8	52.8	100.0
	Total	568	100.0	100.0	

Online websites or webzines

		Frequency	Percent	Valid Percent	Cumulative Percent
Valid	Not Selected	261	46.0		
	Selected	307	54.0	54.0	100.0
	Total	568	100.0	100.0	

Puzzles/Games/Humor magazines

_		<u> </u>				
					Valid	Cumulative
			Frequency	Percent	Percent	Percent
٧	alid	Not Selected	459	80.8	80.8	80.8
		Selected	109	19.2	19.2	100.0
		Total	568	100.0	100.0	

Se	ot Selected elected otal	Frequency 364 204 568	Percent 64.1 35.9 100.0	Valid Percent 64.1 35.9 100.0	Cumulative Percent 64.1 100.0	
Se	ot Selected elected otal	Frequency 379 189 568	Percent 66.7 33.3 100.0	Valid Percent 66.7 33.3 100.0	Cumulative Percent 66.7 100.0	
Se	ot Selected elected otal	Frequency 463 105 568	Percent 81.5 18.5 100.0	81.5 18.5	Cumulative Percent 81.5 100.0	
Se	ot Selected elected otal	Frequency 469 99 568	Percent 82.6 17.4 100.0	82.6	Cumulative Percent 82.6 100.0	
Se	ot Selected elected otal	Frequency 564 4 568	Percent 99.3 .7 100.0	99.3	Cumulative Percent 99.3 100.0	
Ur Oı 2-	utside of school assignments, I don't read at all nder one book per month ne book per month 3 books per month 5 books per month	Frequency 59 172 138 105 32	10.4 30.3 24.3 18.5	11.2 32.6 26.2 19.9	Cumulative Percent 11.2 43.8 70.0 89.9 0555223767822	0.661 22 0 [(59)-2373(10.4

23) What kind of books do you like to read for pleasure?

Adventure

				Valid	Cumulative
		Frequency	Percent	Percent	Percent
Valid	Not Selected	332	58.5	58.5	58.5
	Selected	236	41.5	41.5	100.0
	Total	568	100.0	100.0	

Biography/Autobiography

				Valid	Cumulative
		Frequency	Percent	Percent	Percent
Valid	Not Selected	420	73.9	73.9	73.9
	Selected	148	26.1	26.1	100.0
	Total	568	100.0	100.0	

Books about your hobbies or collecting

		Frequency	Percent	Valid Percent	Cumulative Percent
Valid	Not Selected	477	84.0	84.0	84.0
	Selected	91	16.0	16.0	100.0
	Total	568	100.0	100.0	

Factual books, like a book about dinosaurs or space

				Valid	Cumulative
		Frequency	Percent	Percent	Percent
Valid	Not Selected	49	3 86.8	86.8	86.8
	Selected	7	13.2	13.2	100.0
	Total	56	100.0	100.0	

Fantasy

		Frequency	Percent	Valid Percent	Cumulative Percent
Valid	Not Selected	388	68.3	68.3	68.3
	Selected	180	31.7	31.7	100.0
	Total	568	100.0	100.0	

Horror

				Valid	Cumulative
		Frequency	Percent	Percent	Percent
Valid	Not Selected	473	83.3	83.3	83.3
	Selected	95	16.7	16.7	100.0
	Total	568	100.0	100.0	

How-to books

				Valid	Cumulative
		Frequency	Percent	Percent	Percent
Valid	Not Selected	471	82.9	82.9	82.9
	Selected	97	17.1	17.1	100.0
	Total	568	100.0	100.0	

Mystery

				Valid	Cumulative
		Frequency	Percent	Percent	Percent
Valid	Not Selected	341	60.0	60.0	60.0
	Selected	227	40.0	40.0	100.0
	Total	568	100.0	100.0	

	Not Selected Selected Total	Frequency 321 247 568	Percent 56.5 43.5 100.0	Valid Percent 56.5 43.5 100.0	Cumulative Percent 56.5 100.0
Valid	Not Selected Selected Total	Frequency 454 114 568	79.9	Valid Percent 79.9 20.1 100.0	Cumulative Percent 79.9 100.0
Sports				Valid	Cumulative
	N. (2.1.)	Frequency			Percent
	Not Selected Selected	502 66	88.4 11.6	88.4 11.6	88.4 100.0
	Total	568	100.0	100.0	100.0
	Not Selected Selected Total	Frequency 312 256 568		Valid Percent 54.9 45.1 100.0	Cumulative Percent 54.9 100.0
		Fraguenay	Doroont	Valid	Cumulative
	Not Selected	Frequency 536	94.4	94.4	Percent 94.4
	Selected	32		5.6	100.0
	Total	568	100.0	100.0	

24) Which of the following characters/people do you like to read about?

Animals

				Valid	Cumulative
		Frequency	Percent	Percent	Percent
Valid	Not Selected	487	85.7	85.7	85.7
	Selected	81	14.3	14.3	100.0
	Total	568	100.0	100.0	

Celebrities

				Valid	Cumulative
		Frequency	Percent	Percent	Percent
Valid	Not Selected	433	76.2	76.2	76.2
	Selected	135	23.8	23.8	100.0
	Total	568	100.0	100.0	

Characters from movies or television shows

		Frequency	Percent	Valid Percent	Cumulative Percent
Valid	Not Selected	402	70.8	70.8	70.8
	Selected	166	29.2	29.2	100.0
	Total	568	100.0	100.0	

Fantasy characters - like super heroes, people from other worlds, or the future

				Valid	Cumulative
		Frequency	Percent	Percent	Percent
Valid	Not Selected	411	72.4	72.4	72.4
	Selected	157	27.6	27.6	100.0
	Total	568	100.0	100.0	

Historical figures

		Frequency	Percent	Valid Percent	Cumulative Percent
Valid	Not Selected	351	61.8	61.8	61.8
	Selected	217	38.2	38.2	100.0
	Total	568	100.0	100.0	

Musicians

				Valid	Cumulative
		Frequency	Percent	Percent	Percent
Valid	Not Selected	452	79.6	79.6	79.6
	Selected	116	20.4	20.4	100.0
	Total	568	100.0	100.0	

People or characters my age who have done some cool or amazing thing

	, ,				
				Valid	Cumulative
		Frequency	Percent	Percent	Percent
Valid	Not Selected	315	55.5	55.5	55.5
	Selected	253	44.5	44.5	100.0
	Total	568	100.0	100.0	

People or characters my age wrestling with tough issues, like crime, drug abuse or poverty

		Frequency	Percent	Valid Percent	Cumulative Percent
Valid	Not Selected	353	62.1	62.1	62.1
	Selected	215	37.9	37.9	100.0
	Total	568	100.0	100.0	

	Frequency	Percent		Cumulative Percent
Not Selected	360	63.4	63.4	63.4
Selected	208		36.6	100.0
Total	568	100.0	100.0	
			Valid	Cumulative
	Frequency	Percent		Percent
Not Selected	319	56.2	56.2	56.2
Selected	249	43.8	43.8	100.0
Total	568	100.0	100.0	
		D	Valid	Cumulative
N (0.1)	Frequency			Percent
Not Selected	499	87.9	87.9	87.9
Selected	69	12.1	12.1	100.0
Total	568	100.0	100.0	
			Valid	Cumulative
	Frequency	Percent		Cumulative Percent
Not Selected	Frequency 526	Percent 92.6		
Not Selected Selected		92.6	Percent	Percent
	526	92.6 7.4	Percent 92.6	Percent 92.6
Selected	526 42	92.6 7.4	Percent 92.6 7.4	Percent 92.6
Selected	526 42	92.6 7.4	Percent 92.6 7.4 100.0	Percent 92.6 100.0
Selected	526 42 568	92.6 7.4 100.0	92.6 7.4 100.0 Valid	Percent 92.6 100.0 Cumulative
Selected Total	526 42 568 Frequency	92.6 7.4 100.0 Percent	Percent 92.6 7.4 100.0 Valid Percent	Percent 92.6 100.0 Cumulative Percent
Selected Total Not Selected	526 42 568 Frequency 558	92.6 7.4 100.0 Percent 98.2	Percent 92.6 7.4 100.0 Valid Percent 98.2	Percent 92.6 100.0 Cumulative Percent 98.2
Selected Total Not Selected Selected	526 42 568 Frequency 558 10	92.6 7.4 100.0 Percent 98.2 1.8	Percent 92.6 7.4 100.0 Valid Percent 98.2 1.8	Percent 92.6 100.0 Cumulative Percent
Selected Total Not Selected	526 42 568 Frequency 558	92.6 7.4 100.0 Percent 98.2 1.8	Percent 92.6 7.4 100.0 Valid Percent 98.2	Percent 92.6 100.0 Cumulative Percent 98.2
Selected Total Not Selected Selected	526 42 568 Frequency 558 10	92.6 7.4 100.0 Percent 98.2 1.8	Percent 92.6 7.4 100.0 Valid Percent 98.2 1.8	Percent 92.6 100.0 Cumulative Percent 98.2
Selected Total Not Selected Selected	526 42 568 Frequency 558 10	92.6 7.4 100.0 Percent 98.2 1.8	Percent 92.6 7.4 100.0 Valid Percent 98.2 1.8	Percent 92.6 100.0 Cumulative Percent 98.2
Selected Total Not Selected Selected	526 42 568 Frequency 558 10	92.6 7.4 100.0 Percent 98.2 1.8 100.0	Percent 92.6 7.4 100.0 Valid Percent 98.2 1.8 100.0	Percent 92.6 100.0 Cumulative Percent 98.2 100.0

Appendix 24 – 2012 New Student Survey Instrument

2012/2013 New Student Survey

Troy University is interested in your success as a new student. Your feedback is needed to help evaluate the University's programs and services. Your thoughtful and honest responses to the survey questions are highly appreciated. Your input is confidential.

GENERAL INFORMATION

- 1) Gender:
 - o Male
 - o Female
- 2) Ethnicity:
 - o African American
 - o American Indian/Alaska Native
 - o Asian
 - o Caucasian
 - o Hawaiian or Other Pacific Islander
 - o Hispanic
 - o Multi-Racial
 - o Race/Ethnicity Unknown
- 3) Age:
 - o 18-19
 - o 20-21
 - o 22-24
 - o 25-29
 - o 30-34
 - o 35-39
 - o 40-49
 - o 50-64

0

- 5) Which Troy University campus are you currently enrolled?
 - o Dothan Campus
 - o eTROY (Taking online courses only)
 - o Global Campus (Campuses or sites outside of Alabama)

0

- Panama City, FL (Off Base- Airport Road)
- o Pensacola, FL
- o Saigon, Vietnam
- o San Antonio, TX
- o Seoul (Yongsan Army Garrison)
- o Sumter, SC
- o Tampa Bay, FL
- o Tyndall AFB (Panama City), FL
- 6) Degree program you are in:
 - o Associate
 - o Bachelor's
 - o Master's
 - o Education Specialist
 - o Doctorate
 - o Other
- 7) College you are attending:
 - o Arts & Sciences
 - o Sorrell College of Business
 - o Communication and Fine Arts
 - o Education
 - Health & Human Services
- 8) What is your major in the College of Arts and Sciences ?
 - o Anthropology Major
 - o Biology Major
 - o Biology Program
 - o Biology, Preprofessional Major
 - o Chemistry Major
 - o Chemistry Program
 - o Comprehensive General Science Program
 - o Computer Science
 - o Computer Science, Applied Major
 - o Criminal Justice
 - o Environmental and Biological Sciences
 - o Environmental Science Program
 - o General Education
 - o History Major
 - o Liberal Studies
 - o International Relations
 - o Marine Biology Program
 - o Mathematics Major
 - o Political Science Major
 - o Public Administration

- o Social Science Major
- o Sociology Major
- o Surveying and Geomatics Sciences Program
- o Other
- 8) What is your major in the Sorrell College of Business?
 - Accounting Major
 - o Business
 - o Business Administration
 - Executive Master of Business Administration
 - o Finance Major
 - o General Business Major
 - o Human Resource Management
 - Information Systems Major
 - o Management
 - Marketing Major
 - o Resources and Technology Management
 - o Risk Management and Insurance Major
 - o Taxation
 - o Other
- 8) What is your major in the College of Communication and Fine Arts
 - o Art Major
 - o Broadcast Journalism Major
 - o Communication Arts Major Communication Studies Track
 - Communication Arts Major Theatre Track
 - o Design, Technology and Innovation Program
 - o English Major
 - Foreign Language Major
 - o Journalism, Print Major
 - o Music Major
 - Studio Arts
 - o Other
- 8) What is your major in the College of Education?
 - Adult Education
 - o Collaborative Teacher (Grades 6-12)
 - o Collaborative Teacher (Grades K-6)
 - o Community Counseling (Non-Certificate Program)
 - Counseling and Psychology Clinical Mental Health Counseling
 - Counseling and Psychology Rehabilitation Counseling Counseling
 - Counseling and Psychology Social Services Counseling
 - o Counseling and Psychology Student Affairs Counseling
 - Counseling and Psychology Substance Abuse Counseling
 - o Early Childhood Education (Grades P-3)

CHOICE OF TROY UNIVERSITY

9) When	you applied for admission to college, Troy University was your:
0	First choice
0	Second choice
0	Third choice
0	Other (please specify)
10) Prior	to enrollment in Troy University, did you visit the campus where you enrolled?
0	Yes
0	No
11) Pleas	se select the reasons why you have chosen to attend Troy University
(se	elect as many as apply):
	Academic reputation
	Reputation for social activities
	Rankings in national magazines
	Graduates get good jobs
	Size of campus
	Location
	Affordability
	Availability of financial aid
	Admission standards
	Academic programs
	Flexibility of schedule
	Social atmosphere
	Diversity of student body
	Athletics
	Performing arts (band, collegiate singers, drama, etc.)
	Recommendation of high school counselor
	Recommendation of college counselor
	Parents' recommendation
	Friends' recommendation
	Alumni recommendation
	Other (please specify)

SATISFACTION WITH TROY UNIVERSITY

12) Please rate your agreement with the following statements with regard to academic programs, student services, and administrative procedures at Troy University:

	Strongly Disagree	Disagree	Neither Agree nor Disagree	Agree	Strongly Agree	Not Applicable
TROY personnel are knowledgeable and helpful.	•	•	•	•	•	•
2. Faculty care about students as individuals.	•	•	•	•	•	•
3. I feel I can talk to faculty about my academic concerns.	•	•	•	•	•	•
4. Academic advising is adequate.	•	•	•	•	•	•
5. Sufficient financial aid options are available.	•	•	•	•	•	•
6. The tuition payment plan is beneficial for students.	•	•	•	•	•	•
7. Class information provided prior to enrollment was helpful.	•	•	•	•	•	•
8. Registration dates, times, and procedures were made clear to me prior to enrollment.	•	•	•	•	•	•
9. The online registration process is user-friendly.	•	•	•	•	•	•
10. The on-site registration process is user-friendly.	•	•	•	•	•	•
11. Students seldom get the "run around" when seeking information.	•	•	•	•	•	•
12. The online Schedule of Classes is informative and easy to follow.	•	•	•	•	•	•
13. The printed Schedule of Classes is informative and easy to follow.	•	•	•	•	•	•
14. Class drop/add procedures are appropriate.	•	•	•	•	•	•
15. Classes are offered at convenient times.	•	•	•	•	•	•

16. The classes I attend are well organized and well taught.	•	•	•	•	•	•
17. The University offers a variety of majors at my location.	•	•	•	•	•	•
18. Tutorial services are sufficient.	•	•	•	•	•	•
19. On-campus bookstore hours are convenient for students.	•	•	•	•	•	•
20. Purchasing textbooks through Troy Virtual BookStore is convenient.	•	•	•	•	•	•
21. Student organizations are available for my participation.	•	•	•	•	•	•
22. The semester/term format at my location accommodates my learning.	•	•	•	•	•	•
23. Troy University has a good reputation in my community.	•	•	•	•	•	•
24. I am receiving a quality education at Troy University.	•	•	•	•	•	•
25. I would recommend Troy University to a friend who is planning to go to college.	•	•	•	•	•	•
26. The bill that I received from the University was easily understood.	•	•	•	•	•	•
27. Campus housing met my expectations upon arriving to campus.	•	•	•	•	•	•
28. Student recreational opportunities and facilities have met my expectations.	•	•	•	•	•	•
29. I feel that the campus is a safe and secure environment.	•	•	•	•	•	•

RECEIVING INFORMATION ABOUT TROY UNIVERSITY

	Alumni Billboard Direct Mail Guidance Counselor Internet Newspaper Radio
0 0 0 0 0	Direct Mail Guidance Counselor Internet Newspaper
0 0 0 0	Guidance Counselor Internet Newspaper
0 0 0	Internet Newspaper
0 0	Newspaper
0	
0	Radio
_	
0	Television
	Word of mouth
0	Other (please specify)
14) H	low did you learn about registration dates and times?
0	Billboard
0	Direct Mail
0	Internet
0	Newspaper
0	Radio
0	Television
0	Word of mouth
0	Other (please specify)
15) W	Vhat is the best way to advertise to your friends?
0	Billboard
0	Direct Mail
0	Internet
0	Newspaper
0	Radio
0	Television
0 0	Television Word of mouth
_	
0	Word of mouth Other (please specify)
0	Word of mouth Other (please specify) low would you describe TROY to a friend? (Choose all that apply)
0	Word of mouth Other (please specify) low would you describe TROY to a friend? (Choose all that apply) Academically challenging
0	Word of mouth Other (please specify) low would you describe TROY to a friend? (Choose all that apply) Academically challenging Caring
0	Word of mouth Other (please specify) low would you describe TROY to a friend? (Choose all that apply) Academically challenging Caring Convenient
0	Word of mouth Other (please specify) low would you describe TROY to a friend? (Choose all that apply) Academically challenging Caring Convenient Friendly
0	Word of mouth Other (please specify) low would you describe TROY to a friend? (Choose all that apply) Academically challenging Caring Convenient Friendly Good value for the price
0	Word of mouth Other (please specify) low would you describe TROY to a friend? (Choose all that apply) Academically challenging Caring Convenient Friendly
0	Word of mouth Other (please specify) low would you describe TROY to a friend? (Choose all that apply) Academically challenging Caring Convenient Friendly Good value for the price

COMPUTER ACCESS

17)	Do you	have	your o	own	personal	computer	that	you	will be	using	to	complete	assigned	work ii	า your
cou	rses?														

- o Yes
- o No

If you answered "Yes" that you have your own computer, is that computer a laptop or a desktop?

- o Laptop
- o Desktop
- O Other (please specify)

READING HABITS

- 18) Which statement below do you agree with most?
 - O I read constantly for my own personal satisfaction, and I love it.
 - o I don't have much time to read for pleasure, but I like to when I get the chance.
 - O I only read what I'm supposed to for school.
 - o I basically don't read books much at all.
- 19) Most often, the reason I read is... (Please choose the best answer from this selection).
 - Just for the pleasure of it
 - o Because I have to for school
 - o Because I get bored and have nothing else to do
 - o To learn new things on my own
 - o I don't really read much
 - o Because my parents encourage me to
- 20) How would you rate your reading level?
 - o Advanced
 - Above average
 - o Average
 - o Below average
 - o Poor
- 21) Which of the following do you read? Check all that apply

Books assigned for class

Books I read outside of class for pleasure

Cereal boxes, instructional pamphlets and other product packaging

Comic books or graphic novels

Computer manuals or other electronic equipment manuals

Fashion/Beauty magazines

Magazines about video games

Music/Computers/Entertainment magazines

News magazines

Newspapers

Online websites or webzines

Puzzles/Games/Humor magazines

Religious literature/books

School papers or other newsletters

Self-help literature

Sports magazines

None of the above

22) Not including school assignments, how much do you read?

- o Outside of school assignments, I don't read at all
- o Under one book per month
- o One book per month
- o 2-3 books per month
- o 4-5 books per month

0

24)	Which	of the following characters/people do you like to read about? Check all that apply.
		Animals
		Celebrities
		Characters from movies or television shows
		Fantasy characters - like super heroes, people from other worlds, or the future
		Historical figures
		Musicians
		People or characters my age who have done some cool or amazing thing
		People or characters my age wrestling with tough issues, like crime, drug abuse or poverty
		People or characters who are a lot different than me
		People or characters who are a lot like me
		Sports figures
		None
		Other (please specify)
25)	About	how often do you discuss books with others?
	0	Daily
	0	Weekly
	0	Monthly
	0	A few times per year

o Once per year